Managing Bipolar Disorder From Urgent Situations to Maintenance Therapy, Part 2: Focus on Maintenance

his ACADEMIC HIGHLIGHTS section of The Journal of Clinical Psychiatry presents the highlights of the planning teleconference series "Managing Bipolar Disorder From Urgent Situations to Maintenance Therapy, Part 2: Focus on Maintenance," which was held in March and April 2007. This report was prepared by the CME Institute of Physicians Postgraduate Press, Inc., and was supported by an educational grant from Eli Lilly and Company. The planning teleconference was chaired by Rakesh Jain, M.D., M.P.H., R/D Clinical Research, Inc., Lake Jackson, Tex. The faculty were W. Clay Jackson, M.D., Dip.Th., Department of Psychiatry, University of Tennessee, Memphis; Noel C. Gardner, M.D., Department of Psychiatry, University of Utah School of Medicine, Salt Lake City: and Vladimir Maletic, M.D., Department of Neuropsychiatry and Behavioral Science, University of South Carolina School of Medicine,

In the spirit of full disclosure and in compliance with all ACCME Essential Areas and Policies, the faculty for this CME article were asked to complete a statement regarding all relevant financial relationships between themselves or their spouse/partner and any commercial interest (i.e., a proprietary entity producing health care goods or services consumed by, or used on, patients) occurring within the 12 months prior to joining this activity. The CME Institute has resolved any conflicts of interest that were identified The disclosures are as follows: Dr. Iain is a consultant for Cyberonics, Addrenex, Eli Lilly, Impax, and Takeda; has received grant/research support from Abbott, GlaxoSmithKline, Eli Lilly, and Merck; and is a member of the speakers/ advisory boards for Cyberonics, GlaxoSmithKline. Eli Lilly, and Roche. Dr. Gardner is a consultant for Eli Lilly; is a member of the speakers/advisory boards for Bristol-Myers Squibb, Cephalon, Eli Lilly, Forest, GlaxoSmithKline, Pfizer, and Roche; and is a member of the speakers bureau for Janssen and AstraZeneca. Dr. Jackson is a consultant for Eli Lilly and has received honoraria from and is a member of the speakers/advisory boards for Eli Lilly and AstraZeneca. Dr. Maletic is a consultant for Eli Lilly and Cephalon and has received honoraria from and is a member of the speakers/advisory boards for Eli Lilly, Cephalon, and Novartis.

The opinions expressed herein are those of the faculty and do not necessarily reflect the views of the CME provider and publisher or the commercial supporter.

The Cardinal Importance of Long-Term Management in Bipolar Disorder

Almost a century ago, Emil Kraepelin,1 the father of modern psychiatry, described bipolar disorder as having a prolonged course, with relapse being the rule rather than the exception. Rakesh Jain, M.D., M.P.H., explained that, despite the passage of time, relapse of bipolar disorder remains a critical problem for patients and clinicians. Presently, the importance of maintenance treatment is widely recognized among clinicians, and several pharmacologic and nonpharmacologic options are available that have demonstrated their effectiveness in randomized clinical trials.

When treating a patient with bipolar disorder, clinicians should first identify whether the patient is presenting with a manic, depressive, or mixed episode. The symptoms of the episode should be treated to full resolution, and the patient should be transitioned to an effective maintenance treatment. However, Dr. Jain emphasized that these steps are not always easily executed. Accurate identification of bipolar disorder is still suboptimal in both psychiatric and nonpsychiatric settings. A survey² found that 69% of patients with bipolar disorder who sought treatment within 1 year of symptom onset were initially misdiagnosed, by psychiatrists and nonpsychiatrists alike, with the usual misdiagnosis being unipolar depression.

Dr. Jain explained that, after the correct diagnosis is reached, complete remission of manic, depressive, or mixed symptoms should be the ulti-

mate goal of treatment, but residual symptoms can still be far too common. The Systematic Treatment Enhancement Program for Bipolar Disorder (STEP-BD)³ found that not only do many patients have residual symptoms, but residual symptoms are associated with high rates of relapse. Therefore, clinicians should treat the symptoms as completely as possible in order to improve both short- and long-term outcomes. Monitoring is important during maintenance treatment because problems can arise when patients are noncompliant with treatment recommendations4 or when treatments are ineffective for patients.5

Dr. Jain introduced 3 experts in the field of bipolar disorder: W. Clay Jackson, M.D., Dip.Th.; Noel C. Gardner, M.D.; and Vladimir Maletic, M.D. In the presentations below, these experts will explain why maintenance treatment is important and describe strategies to help clinicians provide optimum maintenance treatment for their patients with bipolar disorder.

The Importance of Facilitating Adherence During Maintenance Therapy for Bipolar Disorder

The goals of therapy vary according to the patient's phase of illness⁶: in the acute phase, syndromal recovery is the goal; in continuation treatment, functional recovery becomes the focus; and

ACADEMIC HIGHLIGHTS

in maintenance treatment, the goal is for the patient to attain stability and resume a normal lifestyle. During the maintenance phase of treatment, non-adherence presents one of the most significant barriers to effectively controlling bipolar disorder. Dr. Jackson described *adherence* as how well a patient's actions correlate with the treatment regimen that is recommended by the clinician. According to a recent study, 45% of patients with bipolar disorder do not adhere to their prescribed pharmacotherapy or psychotherapy.

Impact of Treatment Adherence

A large burden of disability and subsequent medical costs accompanies bipolar disorder. For example, bipolar disorder is the fifth leading cause of years lost to disability among persons aged 15 to 44 years.8 Expenses include both the direct costs of medical care and indirect costs such as work lost or incarceration.9 Nonadherence to mood stabilizers predicts higher utilization of health care resources, including psychiatric emergency department visits and psychiatric hospitalizations. 10 However, with proper adherence to therapy, direct costs can be halved and indirect costs consequently lessened, making treatment adherence an important goal for patients with bipolar disorder and the clinicians who treat them.

Factors Influencing Adherence

Many factors influence a patient's treatment adherence, explained Dr. Jackson.¹¹ A key component of adherence is the therapeutic alliance between the clinician and the patient. Factors related to the treatment itself—the cost of the treatment, the possible adverse effects of the treatment, and the patient's understanding about how to use the treatment—can also greatly impact treatment adherence. Another determinant of treatment adherence is the patient's level of insight into his or her illness: does the patient regard himself or herself as being mentally ill, and does he or she view treatment as important in overcoming mental illness? In some segments of society, a disease stigma may cause patients to receive negative feedback about being mentally ill or using mental health treatment. Additionally, the socioeconomic environment can present logistical challenges for patients who are trying to adhere to treatment, including obtaining reliable transportation to appointments and getting private or public insurance coverage for prescribed treatments.

According to Dr. Jackson, chronicity and recurrence of bipolar disorder can predict nonadherence. The symptom domains grandiosity, irrationality, and depression are also associated with nonadherence, although some contradiction exists among studies.^{7,12,13} Research has postulated that polypharmacy may contribute to nonadherence,⁷ but one retrospective study¹² demonstrated that polypharmacy was not an independent predictor of nonadherence. Lack of psychotherapy may also affect adherence; several types of psychotherapy have been found to increase adherence to medication regimens when used as adjunctive treatment for bipolar disorder.14 Patient characteristics, including young age,¹³ African-American ethnicity, 13 lack of disease-state knowledge,7 poor attitudes toward treatment,7 low socioeconomic status, 12,13 and comorbid substance abuse, 13 may also predict nonadherence.

Dr. Jackson explained that patients experience internal and external negotiations in coming to terms with their need for medication treatment, and these negotiations also affect their willingness to adhere to treatment recommendations. 15 Internal negotiations relate to the patient's self-identity and include fears of dependency on the medication and views of the medication as a symbol of mental illness, both of which may be particularly common among African-American patients.¹⁶ Patients may also view medication as a way of experimenting on them.¹⁵ The external negotiations involve the clinical identity and include concerns about the type of medication, the dosing of the medication, and the method by which medication is administered. Given these potential psychological conflicts in the patient, Dr. Jackson asserted that nonadherence may be better framed by the clinician as a developmental phase that can be worked through rather than as a static categorical response.

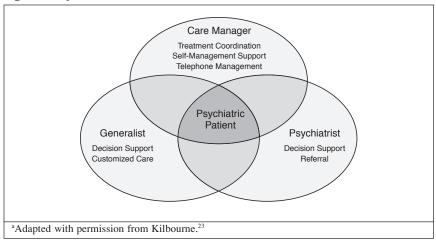
Adherence and Concordance

Dr. Jackson then described the relationship between adherence and concordance—the degree to which the patient and the clinician view the illness and the treatment plan in the same way—and how that relationship affects the clinician's treatment strategy. 17 If a patient is both concordant and adherent, which is the best-case scenario, the clinician should maintain concordance by recognizing collaborative therapeutic outcomes and building external support. If a patient is concordant but nonadherent, the patient believes what the clinician is telling him or her about the illness, but he or she is not capable of adhering to treatment for some reason. The clinician should then examine the patient's individual barriers to adherence and work to overcome those barriers if possible. If the patient is adherent but discordant, the clinician should improve concordance by recognizing the patient's own self-interest and his or her options for improved therapeutic outcomes, which will help the patient take charge of his or her own care. If the patient is nonadherent and discordant, the clinician must start by establishing the therapeutic alliance, clarifying the areas of agreement between clinician and patient, and recognizing that a lack of collaboration results in negative treatment outcomes.

The Therapeutic Alliance in Relation to Adherence

Dr. Jackson emphasized the importance of the therapeutic alliance between patient and clinician in effective maintenance treatment. For treatment to be effective, not only do the treatments have to be safe and efficacious,

Figure 1. Bipolar Disorder Coordinated Care Model^a



but the patient must also be willing to take the medicine or participate in the treatment. The patient's willingness to initiate and continue adhering to treatment is influenced by his or her relationship with the clinician. Dr. Jackson suggested that the patient does not believe in the doctor because of the medicine; rather, the patient believes in the medicine because of the doctor. While a poor therapeutic alliance predicts nonadherence to therapy,7 trust is a strong predictor of adherence. In a study¹⁸ of illness concept, the greater a patient's trust in his or her medication and clinician, in the absence of negative treatment expectations, the longer he or she adhered to lithium treatment.

Dr. Jackson proceeded to describe various models of the therapeutic alliance. In the premodern, paternalistic conception^{19,20} of the therapeutic relationship, clinicians used their power and authority over patients to give them instructions and expertise, and patients were expected to have confidence in the clinicians and to comply with their instructions.

The consumerism model²¹ is the modern conception of the therapeutic relationship, in which patients control the therapeutic alliance and demonstrate knowledge, choice, and direction, and clinicians are expected to acquiesce and to provide prescription of certain therapies requested by the patients. Dr. Jackson asserted that this

model is overly idealistic for use with patients with bipolar disorder because their ability to make informed decisions and give direction to their own care may be compromised by their illness.

The postmodern conception of a therapeutic relationship is a collaborative model,22 in which clinicians and patients have overlapping areas of power and responsibility. Clinicians are expected to provide knowledge and make recommendations regarding treatment; patients are expected to be engaged in their own disease management and remain adherent. In contrast to compliance, which is strictly following directions, adherence means that patients are cleaving to the clinicians' recommendations. Additionally, patients are expected to keep appointments and share all care-related information. For the collaborative model to work well, clinicians should listen to their patients and provide up-to-date, expert knowledge about effective maintenance treatment options. Trust is the central driver to this therapeutic interaction, and mutual reliance between patients and clinicians can facilitate recovery.

Dr. Jackson suggested following a coordinated care model for bipolar disorder to meet psychiatric, medical, and social needs of patients and thereby improve adherence and outcomes (Figure 1).²³ This model uses 3 main

care providers for the patient: a psychiatrist, a generalist, and a care manager. The psychiatrist implements psychiatric treatment, offers decision-making support, and gives referrals for medical problems. The generalist also helps with decision-making support and attends to medical comorbidities and adverse effects that may co-occur with bipolar illness. The care manager coordinates treatment and encourages patient autonomy through self-management support as well as telephone management.

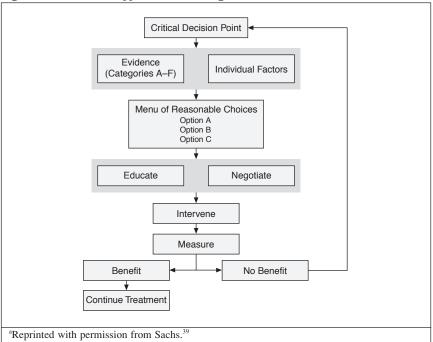
Conclusion

A strong therapeutic alliance has many benefits, including a negative correlation with key characteristics and complications of bipolar disorder,²⁴ concluded Dr. Jackson. For example, depressive symptoms and manic symptoms occur less frequently in patients who have a strong therapeutic alliance with their practitioner. Additionally, patients who have a strong therapeutic alliance tend to have positive attitudes about medication; have increased adherence, which results in improved outcomes; and have a mitigated perception of the stigma of their bipolar disorder diagnosis. Building a strong therapeutic alliance with patients, and thereby encouraging enhanced adherence to recommended interventions, remains the cornerstone of promoting robust and sustained recovery in bipolar patients.

Individualizing Evidence-Based Medicine in the Maintenance Treatment of Bipolar Disorder

Bipolar disorder is a disabling illness that often has an early onset²⁵ and is characterized by chronic, episodic relapses and recurrent syndromal and subsyndromal symptoms.^{26–28} As a result, treating bipolar disorder requires more than just stabilizing an acute manic or depressive episode; treating bipolar disorder also requires opti-

Figure 2. An Iterative Approach to Treating Patients^a



mizing treatment across the lifespan of the patient, explained Dr. Gardner. The goal of effective maintenance treatment would be to prevent relapse, ^{29–31} reduce subsyndromal symptoms, decrease hospitalizations, decrease morbidity and mortality, and improve functioning and quality of life.

Limited Maintenance Data

According to Dr. Gardner, the problem with using evidence-based treatments for maintenance therapy of bipolar disorder is that few data exist on which to base optimal pharmacotherapeutic treatment on an individual basis. The available data³² are largely limited to bipolar I patients, but the majority of patients who fall in the bipolar spectrum do not meet all of the criteria for a DSM-IV diagnosis of bipolar I disorder. Data³³ from studies are also largely limited to acute phases of the illness with a majority focusing on manic and mixed states, although a few studies are now available on acute bipolar depression.^{34,35} The available maintenance studies often have limited generalizability because they exclude children, adolescents, or patients

with comorbid psychiatric conditions, medical illnesses, or substance use disorders, which substantially limits the ability to interpret that data in relation to a specific individual patient in treatment.

The Role of Treatment Guidelines

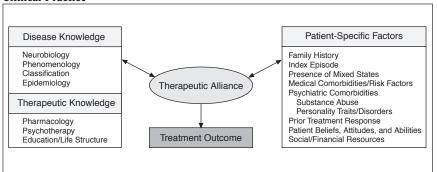
With a rapidly expanding number of pharmacologic treatment options, treatment guidelines have become increasingly helpful in assisting clinicians to treat their patients. Guideline committees examine the available evidence as well as widely accepted therapeutic principles within the practicing community and generate a summary of reasonable treatment options in an easily accessible format.³⁶ These treatment guidelines are designed to articulate expert opinions and general principles on optimal treatment approaches while considering the current best evidence. Dr. Gardner emphasized that treatment guidelines should not replace clinical judgment and individualized treatment. Rather, guidelines are a way of gathering the data and emphasizing where the strengths and the limitations in that data are. Currently, there are 2 prominent U.S. treatment guidelines: the Texas Implementation of Medication Algorithms³⁷ and the Expert Consensus Guideline Series.³⁸ Both guidelines support the importance of maintenance treatment, despite limited maintenance data.

The Art of Evidence-Based Practice for Patients With Bipolar Disorder

Treatment guidelines help clinicians organize and prioritize evidencebased practice therapeutic knowledge so that it can be applied to the individual needs of a specific patient, according to Dr. Gardner. A practical model for the acute treatment of bipolar disorder was developed by Sachs,³⁹ which was derived from the STEP-BD program^{3,40}; this model suggests a systematic, iterative approach. This model (Figure 2) suggests that decisions in clinical practice derive from the immediate needs of the patient at a critical decision point (e.g., an acute manic or mixed state), in which clinicians should use their knowledge from clinical experience to examine both research-based evidence and individual patient factors. After synthesizing this information, the clinician develops a menu of reasonable choices, which includes information about medication safety, efficacy, and tolerability.39 The clinician can then educate the patient and negotiate with him or her to find an appropriate treatment to which the patient can commit, and the intervention proceeds. The clinician must monitor and measure the patient's outcomes and weigh both benefits and potential problems to select ongoing treatment. Dr. Gardner noted that although this model³⁹ is limited to bipolar I acute manic and mixed states, it suggests that sequential treatment is an ongoing process that should transition into the maintenance phase.

In accordance with this STEP-BD—derived model for acute treatment, ³⁹ Dr. Gardner stated that greater emphasis on individualized treatment is needed to refine bipolar maintenance treatment. Clinicians should therefore

Figure 3. The Importance of Therapeutic Alliance in Evidence-Based Clinical Practice



partner with the patient in personalizing treatment that will meet the unique needs of that patient. As emphasized by Dr. Jackson, the therapeutic alliance with the patient should be central to the art of evidence-based clinical practice; clinicians provide expert knowledge of the disorder and its treatment, which is then aligned with patient-specific factors.

Figure 3 illustrates how all clinically relevant information in the treatment process flows through the therapeutic alliance. A clinician's continuously advancing knowledge of a disease and current therapeutics, including evidence-based treatment guidelines, finds application only when it is integrated with patient-specific factors in a dynamic partnership and communication with a patient. This is not just a one-time engagement that occurs in the initial evaluation, but a continuous fine-tuning of treatment within a working partnership.

Dr. Gardner stated that treatment should be characterized by active listening and identifying the patient's life goals. If patients understand that the clinician is committed to their life goals, then patients will feel a genuine partnership and will not feel as though they are viewed as symptoms on a checklist. The clinician should state explicitly that, even though the patient may not experience a pharmacologic treatment in the same way that the "average patient" has experienced in clinical trials with that treatment, his or her treatment steps will be tailored to

facilitate an individually optimal outcome. To maintain the quality of the patient-clinician alliance, Dr. Gardner stressed that constant attention and communication are required. Additionally, the clinician should engage the patient in an ongoing process of selfmonitoring and self-management.

Maintenance Treatment of Bipolar Disorder

Currently, several medications have a U.S. Food and Drug Administration (FDA) indication for maintenance treatment of bipolar disorder, including lithium, ⁴¹ lamotrigine, ⁴² olanzapine, ⁴³ and aripiprazole. ⁴⁴ Maintenance medications that have not been approved by the FDA but are frequently used in clinical practice include divalproex, ⁴⁵ carbamazepine, ⁴⁵ and oxcarbazepine as well as other atypical antipsychotics ^{46,47} and even some typical antipsychotics. ⁴⁸

Effective maintenance treatment should help patients maintain the remission of symptoms and promote long-term robust wellness. Dr. Gardner stressed that mixed states; subsyndromal mixed, manic, and depressive symptoms; and depressive relapses are all barriers to achieving full remission for patients with bipolar disorder. For example, mixed states raise the risk of suicidal ideation in bipolar patients. 49,50 Subsyndromal mixed and manic symptoms often predict syndromal relapse.^{27,28} Judd et al.²⁶ found that 74% of the weeks that patients with bipolar disorder spent symptomatic involved subsyndromal symptoms. Similarly, Altshuler et al.⁵¹ showed that quality of life (including duties at work, school, and home and relationships with family and friends) was seriously impacted by subsyndromal depressive features in bipolar patients. Depressive relapses are also particularly associated with impaired function.⁵² The depressive phase of the illness is an ongoing focus of treatment in which the role of antidepressants has not yet clearly been established.⁶

Maintenance treatment for patients with bipolar disorder also requires clinicians' constant attention to medication safety and tolerability, as well as treatment adherence. Safety and tolerability issues often lead to poor treatment adherence, which, in turn, leads to poorer outcomes.⁵³ While many of the newer agents used to treat bipolar disorder have better safety and tolerability profiles than older agents,⁵⁴ factors unique to each individual should be considered in the riskbenefit ratio for each treatment. Further, continued patient monitoring is essential for encouraging treatment adherence and ensuring optimal treatment outcomes.

Conclusion

The practice of evidence-based medicine blends the art and science of pharmacotherapy through a dynamic clinician-patient partnership, concluded Dr. Gardner. This blend of art and science is particularly important for the maintenance phase of bipolar disorder. Clear data on patient management are limited, and clinicians are constantly inferring treatment recommendations from data sets that may apply to patients different than those they are treating. The foundation of practicing evidence-based medicine relies on the partnership between patients and clinicians, which provides the best possible outcome for patients by individualizing their treatment and the greatest professional satisfaction for clinicians by ensuring optimal patient outcome.

Neuroprotective Issues in Bipolar Disorder

Bipolar disorder is a highly recurrent condition associated with significant functional deficits, began Dr. Maletic. Repeated mood episodes and even minor residual symptoms increase the risk of future recurrence.³ Additionally, neuropsychological deficits may persist in the euthymic state,55 and the risk of recurrence of bipolar episodes may increase over time.⁵⁶ Dr. Maletic briefly reviewed neurobiologic, neuroendocrinologic, pathohistological, and molecular-genetic research to examine whether bipolar disorder is a degenerative and progressive condition, whether past episodes increase the risk of future recurrence, and whether these changes in the brain are reversible.

Cortical Abnormalities in Patients With Bipolar Disorder

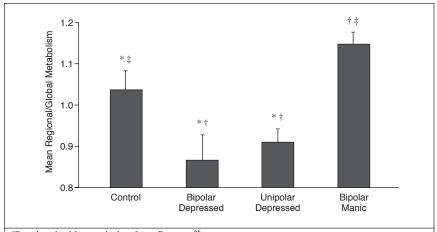
According to Dr. Maletic, manic patients are challenging subjects for structural and functional imaging. Variables, such as use of medication and current mood state, sometimes lack definition,^{57,58} which makes interpretation of the results a daunting task. Because of these variables, neuroimaging studies of bipolar disorder are commonly characterized by vague findings and, in some instances, a lack of replication. But despite the difficulties associated with interpreting these results, many studies have found structural differences in the cortices of patients with bipolar disorder. For example, Strakowski et al.59 used magnetic resonance imaging (MRI) to compare the ventricular volume of healthy volunteers versus the ventricular volume of first- or multiple-episode bipolar patients. Patients with multiple episodes were shown to have significantly larger lateral ventricles than first-episode patients or healthy subjects (p < .05), which was directly correlated with the number of previous manic episodes (p < .02). This association between ventricular volume and the number of previous affective episodes has also been found by Brambilla et al.⁶⁰

The ventromedial prefrontal cortex (VMPFC)—together with the anterior cingulate cortex (ACC) and the amygdala—processes emotionally relevant information for the purpose of guiding behavior and orchestrating appropriate autonomic and endocrinologic responses.⁶¹ Patients with unipolar⁶² and bipolar⁶³ depression tend to have increased activity in the VMPFC. Blumberg et al.63 found both functional and structural changes in the VMPFC of adolescent and young adult patients with bipolar disorder. These changes in the VMPFC may compromise patients' ability to adapt to changes in emotional and social circumstances. For example, manic patients tend to be excessively preoccupied by hedonic interests, whereas depressed patients demonstrate impaired mental flexibility.

Changes in other parts of the prefrontal cortex (PFC) have also been found in neuroimaging studies of patients with bipolar disorder. The lateral orbital prefrontal cortex (LOPFC) regulates maladaptive and perseverative responses. Its activity appears to be decreased in manic patients and enhanced in the depressive state.⁶² According to Dr. Maletic, impaired LOPFC function may result in disinhibition in manic patients.64 The dorsolateral prefrontal cortex (DLPFC), together with the dorsal ACC and parts of the parietal cortex, is a component of the executive function network.65 Decreased activity in DLPFC may be reflected in compromised working memory, sustained attention, and executive function.⁵⁷ Lastly, a review⁶⁶ of functional imaging studies of manic patients suggested that metabolism was increased and volume decreased in the subgenual ACC (sgACC) (Figure 4). The sgACC assesses emotional and motivational information, making necessary adjustments in behavior. It also modulates sympathetic and neuroendocrinologic responses. Alterations of the sgACC may lead to the disturbances in motivation and neuroendocrine function that often accompany bipolar disorder.67

Dr. Maletic explained that functional studies^{62,68,69} have found increased activity in the limbic structures (i.e., the amygdala and hippocampus) of patients with bipolar disorder during manic and depressed states. The amygdala plays a role in rapidly assessing and assigning emotional value

Figure 4. Altered Glucose Metabolism in Subgenual Prefrontal Cortex of Bipolar and Unipolar Patients^{a,b}



^aReprinted with permission from Drevets. ⁶⁶

^bBars denote standard deviation.

*p < .025, control vs. depressed.

†p < .01, depressed vs. manic.

 $\pm p < .05$, control vs. manic.

to surprising and ambiguous stimuli. Clinical evidence⁶⁹ suggests that patients with bipolar disorder have excessively intense responses to changes in circumstance and difficulty correctly identifying the emotional meaning of facial expressions. Structural studies of the amygdala show that children and adolescents with bipolar disorder tend to have decreased amygdala volume compared with controls, 70 while adults with bipolar disorder have greater amygdala volume than controls.71 The hippocampus is involved in emotional modulation and also in memory and neuroendocrine control. A review⁷² of neuroimaging studies noted inconsistent data in patients with bipolar disorder: the hippocampus was enlarged, decreased, or unchanged in volume. The amygdala and hippocampus have bidirectional connections with the hypothalamus. Dr. Maletic postulated that neuroendocrine and sympathetic dysregulation in bipolar patients may be a reflection of alterations in these limbic structures.

Several other brain structures may also be affected by bipolar illness. Some studies⁷³ have noted enlargement of caudate nucleus and putamen in bipolar patients, while others⁷⁴ have found either no difference⁷⁵ or a decreased volume.76 A limited number of studies77,78 have noted midline cerebellar atrophy in bipolar populations. Dr. Maletic suggested that vermal size appears to be associated with the number of previous affective episodes.^{72,79} Alteration of the cerebellar vermis is of particular clinical interest since it has been implicated in generating automatic emotional responses, such as empathy to facial expressions.

Structural and functional changes in the cortices of patients with bipolar disorder suggest that the integrity of the fronto-subcortical and prefrontallimbic circuits may be compromised. Additional involvement of frontocerebellar-thalamic circuitry is likely. Dr. Maletic suggested that structural and functional changes support an organic basis for emotional, cognitive, and neuroendocrine symptomatology of bipolar illness.⁶⁷ Prior manic and depressive episodes may have a cumulative impact on the brain structure.

Neuroendocrinologic Dysregulation in Bipolar Disorder

According to Dr. Maletic, disruption of the hypothalamic-pituitaryadrenal (HPA) axis regulation is well documented in bipolar disorder.80 The combination of amygdala hyperactivity and compromised hippocampal modulation may contribute to HPA disregulation.81 The increased release of corticotrophin-releasing factor (CRF) leads to greater adrenocorticotropic hormone (ACTH) secretion and the eventual elevation of circulating glucocorticoids.80 As a result, glucocorticoid receptors appear to have diminished sensitivity in mood disorders, therefore disrupting physiological feedback regulation.82 Additionally, elevated glucocorticoids have been associated with suppressed thyrotropinstimulating hormone secretion and compromised enzymatic conversion of relatively inactive tetraiodothyronine to triiodothyronine.82 Ensuing lowgrade thyroid dysfunction has been noted in patients with bipolar disorder, which Dr. Maletic suggested might impact both the clinical presentation of the disorder and the treatment response.83

In addition to HPA axis dysregulation, bipolar disorder may be associated with excessive sympathetic nervous system (SNS) activation. Dr. Maletic stated that this SNS overactivity coupled with glucocorticoid receptor insufficiency may contribute to the increased release of inflammatory cytokines.80 Cytokines diminish the sensitivity of glucocorticoid and insulin receptors. Inflammatory cytokines can interfere with the synthesis of brain-derived neurotrophic factors (BDNF) in the central nervous system and also compromise monoaminergic transmission.84 Increased SNS activity, consequent inflammatory dysregulation, increased platelet/endothelial aggregation, and an unhealthy lifestyle may all contribute to the elevated risk of cerebrovascular and cardiovascular disease in patients with bipolar disorder. ⁸⁰ Impaired HPA axis regulation combined with compromised glucocorticoid and insulin receptor activity (mediated by inflammatory cytokines) might explain the high rate of diabetes, dyslipidemia, and osteoporosis in the bipolar population. ⁸⁴

Pathohistologic and Genetic Alterations in Bipolar Disorder

Histologic evidence does not support the theory that bipolar disorder is a typical neurodegenerative disease, explained Dr. Maletic. Conventional neurodegenerative disorders are associated with neuronal loss and prominent gliosis. In contrast, bipolar disease tends to manifest glial loss⁸⁵ and a reduction of neuronal density,86 possibly due to apoptosis and thinning of interneuronal neuropil.87 Studies63,88 have also noted accelerated aging in bipolar disorder, which is most likely due to oxidative stress. However, Dr. Maletic noted that the relationship between cell pathology and clinical manifestations of bipolar disorder has yet to be established. Bipolar disorder is most likely a genetically heterogeneous disease associated with alterations in approximately 100 polymorphic genes.89 These genetic anomalies can negatively impact the integrated signaling networks that regulate the synthesis of growth and neuroprotective factors, stress-activated kinase pathways, circadian rhythms, and synaptic activity.

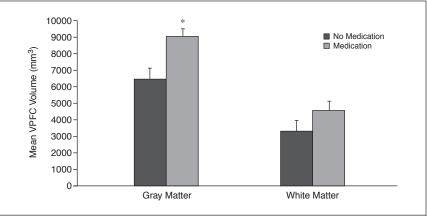
Dr. Maletic explained that manipulation of the glycogen-synthasekinase-3 (GSK-3) pathway produces both antimanic and antidepressant effects. Many agents with mood stabilizing properties, such as lithium, valproate, and atypical antipsychotics, directly and indirectly modulate the phosphoinositide-3-kinase, GSK-3, and Wnt signaling pathways, which are the same pathways implicated in genetic studies of bipolar disorder.89,90 Dr. Maletic was surprised that genetic research of bipolar disorder did not implicate neurotransmitter trafficking but rather shifted focus to oligodendroglia. ⁸⁹ Since oligodendroglia are responsible for the myelination of central neuronal pathways, its dysfunction may lead to impaired connectivity. Recent functional neuroimaging studies of bipolar disorder have found a lack of "connectivity" between limbic and prefrontal structures possibly contributing to symptomatology. ⁸⁷

Results of Pharmacotherapy Studies

If a relationship exists between clinical manifestations of bipolar disorder and functional changes observed in imaging studies, then successful treatment should normalize aberrant patterns of neuronal activity, according to Dr. Maletic. A recent magnetic resonance spectroscopy (MRS) study⁹¹ of the ACC of patients with bipolar disorder found that risperidone use was associated with the normalization of glutaminergic transmission in the ACC of manic patients and a reduction of Young Mania Rating Scale scores. An additional MRS study92 of olanzapine monotherapy in adolescents with bipolar disorder found increased ventral PFC neuronal viability and functioning. Further research with MRS⁵⁸ showed that valproate monotherapy and combination valproate and quetiapine treatment were associated with symptomatic improvement as well as normalization of hippocampal biochemical markers, but the combination therapy appeared to be more successful than valproate monotherapy.

In a functional MRI study by Blumberg et al.,68 successful treatment with mood-stabilizing agents produced a reduction of amygdala activity and improvement in the rostral ACC activity. In a separate study by Blumberg et al.63 using structural MRI, pharmacotherapy may have had a neurotrophic or neuroprotective effect on the ventral PFC of patients with bipolar disorder (Figure 5). A structural MRI study by Bearden et al.93 suggested that lithium treatment resulted in a greater cortical gray matter density in portions of the anterior limbic-prefrontal network. Thus, evidence^{63,93} has shown

Figure 5. Medications May Have a Neuroprotective Effect in Bipolar Disorder^{a,b}



^aReprinted with permission from Blumberg et al.⁶³

^bBars denote standard deviation.

*Significantly larger volumes ventral prefrontal cortex (VPFC) gray matter were associated with medication use vs. no medication (p = .005).

that mood-stabilizing agents may normalize aberrant patterns of neuronal activity in limbic and prefrontal areas of the brain, and preserve neural structure, thereby fostering clinical and functional improvement.

Mood-stabilizing agents, including lithium and valproate as well as atypical antipsychotics, may modulate phosphoinositide-3-kinase (PI3K), protein kinase B (AKT), and GSK-3 signaling cascades, thereby supporting the synthesis of neurotrophic factors such as beta-catenin and bcl-2.89 Mood-stabilizing agents may also aid neurogenesis and exercise neuroprotective effects. Two clinical studies94,95 have demonstrated decreased levels of BDNF in untreated bipolar depressed and manic patients. Serum levels of BDNF were negatively correlated with clinical measures of depression (p = .033) and mania (p = .005). 94 Successfully treated, euthymic patients with bipolar disorder had normal levels of BDNF, suggesting a potential neurotrophic benefit of pharmacotherapy.

Since unrestrained limbic activation may precipitate neuroendocrine dysregulation, Dr. Maletic noted that the role of mood-stabilizing agents in correcting endocrinologic disturbances in bipolar disorder should be examined. Although pharmacotherapy may improve glucocorticoid receptor sensitivity, 96 study results have been equivocal and inconsistent. Lithium, mood-stabilizing anticonvulsants, and antipsychotics possibly modulate inflammatory cytokines, 97 which should theoretically improve immune response and endocrinologic function in patients with bipolar disorder. Unfortunately, the use of some mood-stabilizing medications, especially atypical antipsychotics, may also be associated with increased metabolic burden.

Conclusions

According to Dr. Maletic, minor structural brain changes may be associated with impaired function, and persistent functional alterations could lead to additional structural changes. Neurotrophic/neuroprotective factors may underlie this transformation. Additionally, bipolar disorder is an illness associated with neuroendocrine dysregulation,67 metabolic syndrome,80 cardiovascular and cerebrovascular disease,98 accelerated aging,88 and immune deficiency.⁹⁷ Because of the risk of developing these comorbid conditions, treatment should focus on preventing further structural changes in the brain. Successful treatment results in restored homeostasis, amelioration of endocrine function and immune response, and optimized neurotrophic/

neuroprotective support. 89,93,96 Complete and sustained remission is the optimal goal of treatment of since any residual symptoms may be a proxy of biologically active disease. 89,94,97 Dr. Maletic noted, however, that these conclusions are tentative and require systematic correlative studies establishing the connection between clinical improvement, normalization in imaging studies, neuroendocrine stabilization, and enhanced neurotrophic support.

Summary

Dr. Jain stressed that, to fully embrace the cause of maintenance treatment of bipolar disorder, clinicians must first acknowledge the dangers of less-than-optimum maintenance treatment. These dangers include high relapse and recurrence rates, reduced treatment adherence, and adverse neurobiological effects.

Several general rules apply to maintenance treatment of bipolar disorder. First, clinicians should routinely offer maintenance treatment because patients often relapse. Second, when selecting pharmacotherapy, multiple issues are important, including the patient's individual needs, the efficacy and side effect burden of individual medications, FDA-approved medications for bipolar maintenance therapy available in the patient's insurance formulary, and the quality of research data. Dr. Jain stated that antidepressants should usually be avoided, especially as monotherapy. While monotherapy mood stabilizer treatment is preferred, combination therapy is indicated if treatment response is suboptimum. A large number of pharmacologic treatment options are available for maintenance treatment, including the FDA-approved medications lithium, lamotrigine, olanzapine, and aripiprazole, as well as other agents such as divalproex, carbamazepine, oxcarbazepine, and atypical antipsychotics, which can be used as monotherapy or as part of combination therapy. Third, psychotherapy has become increasingly well-studied and can be used for the majority of patients as an adjunctive treatment strategy. Psychotherapy for bipolar disorder can delay recurrence, stabilize symptoms, and improve medication adherence. Additionally, several types of psychotherapy are available that can be useful to augment the benefits of mood stabilizers, such as group psychoeducation, family-focused therapy, interpersonal and social rhythm therapy, and cognitive-behavioral therapy.

Dr. Jain asserted that, while patient adherence is important for treatment to succeed, clinician adherence to treatment guidelines is also vital. A recent survey¹⁰¹ of psychiatrists revealed that only 64% of clinicians reported routinely using any treatment guidelines in making clinical decisions, which leaves room for improvement. Dr. Jain also recommended the use of daily mood ratings to both psychiatrists and nonpsychiatrists to track the progress of patient treatment. Clinical experience and research data102 show that maintaining daily mood ratings can be useful for both patients and clinicians to detect relapse earlier during treatment than without these ratings.

The need for maintenance treatment is now widely recognized, and clinicians now have access to multiple tools to ensure optimum maintenance outcomes for patients. Dr. Jain concluded that carefully matching a patient's unique needs with individual treatment interventions is the ideal path to achieving high rates of success.

Drug names: aripiprazole (Abilify), carbamazepine (Carbatrol, Tegretol, and others), divalproex (Depakote), lamotrigine (Lamictal and others), lithium (Eskalith, Lithobid, and others), olanzapine (Zyprexa), oxcarbazepine (Trileptal), quetiapine (Seroquel), risperidone (Risperdal).

Disclosure of off-label usage: The chair has determined that, to the best of his knowledge, carbamazepine, divalproex, oxcarbazepine, quetiapine, risperidone, and valproate are not approved by the U.S. Food and Drug Administration for maintenance treatment in bipolar disorder. If you have questions, contact the medical affairs department of the manufacturer for the most recent prescribing information.

REFERENCES

- Kraepelin E. Manic-Depressive Insanity and Paranoia. Edinburgh, Scotland: E & S Livingstone; 1921
- Hirschfeld RM, Lewis L, Vornik LA. Perceptions and impact of bipolar disorder: how far have we really come? results of the National Depressive and Manic-Depressive Association 2000 survey of individuals with bipolar disorder. J Clin Psychiatry 2003;64:161–174
- Perlis RH, Ostacher MJ, Patel JK, et al. Predictors of recurrence in bipolar disorder: primary outcomes from the Systematic Treatment Enhancement Program for Bipolar Disorder (STEP-BD). Am J Psychiatry 2006;163:217–224
- Reilly-Harrington N, Sachs GS. Psychosocial strategies to improve concordance and adherence in bipolar disorder. J Clin Psychiatry 2006;67:e04
- Vieta E, Rosa AR. Evolving trends in the long-term treatment of bipolar disorder. World J Biol Psychiatry 2007;8:4–11
- Swann AC. Long-term treatment in bipolar disorder. J Clin Psychiatry 2005;66 (suppl 1):7–12
- Rosa AR, Marco M, Fachel JM, et al. Correlation between drug treatment adherence and lithium treatment attitudes and knowledge by bipolar patients. Prog Neuropsychopharmacol Biol Psychiatry 2007;31:217–224
- 8. World Health Organization. The World Health Report, 2001: Mental Health: New Understanding, New Hope. Geneva, Switzerland: World Health Organization; 2001
- 9. Dardennes R, Thuile J, Friedman S, et al. The costs of bipolar disorder [article in French]. Encephale 2006;32:18–25
- Lew KH, Chang EY, Rajagopalan K, et al. The effect of medication adherence on health care utilization in bipolar disorder. Manag Care Interface 2006;19:41–46
- American Psychiatric Association. Practice Guideline for the Treatment of Patients with Bipolar Disorder [Revision]. Am J Psychiatry 2002;159(suppl 4):1–50
- 12. Sajatovic M, Bauer MS, Kilbourne AM, et al. Self-reported medication treatment adherence among veterans with bipolar disorder. Psychiatr Serv 2006;57:56–62
- Sajatovic M, Valenstein M, Blow FC, et al. Treatment adherence with antipsychotic medications in bipolar disorder. Bipolar Disord 2006;8:232–241
- 14. Miklowitz DJ. A review of evidence-based psychosocial interventions for bipolar disorder. J Clin Psychiatry 2006;67 (suppl 11):28–33
- Carder PC, Vuckovic N, Green CA. Negotiating medications: patient perceptions of long-term medication use. J Clin Pharm Ther 2003;28:409–417
- Fleck DE, Keck PE Jr, Corey KB, et al. Factors associated with medication adherence in African American and white patients with bipolar disorder. J Clin Psychiatry 2005;66:646–652
- 17. Wahl C, Gregoire JP, Teo K, et al. Concordance, compliance and adherence in healthcare: closing gaps and improving

ACADEMIC HIGHLIGHTS

- outcomes. Healthc Q 2005;8:65-70
- 18. Kleindienst N, Greil W. Are illness concepts a powerful predictor of adherence to prophylactic treatment in bipolar disorder? J Clin Psychiatry 2004;65:966–974
- Friberg F, Scherman MH. Can a teaching and learning perspective deepen understanding of the concept of compliance? a theoretical discussion. Scand J Caring Sci 2005;19:274–279
- 20. Bassford HA. The justification of medical paternalism. Soc Sci Med 1982;16: 731–739
- 21. Bloomer JS. The consumer of therapy in mental health. Am J Occup Ther 1978;32: 621–627
- 22. Sajatovic M, Davies M, Bauer MS, et al. Attitudes regarding the collaborative practice model and treatment adherence among individuals with bipolar disorder. Compr Psychiatry 2005;46:272–277
- Kilbourne AM. Bipolar disorder in late life: future directions in efficacy and effectiveness research. Curr Psychiatry Rep 2005;7:10–17
- 24. Strauss JL, Johnson SL. Role of treatment alliance in the clinical management of bipolar disorder: stronger alliances prospectively predict fewer manic symptoms. Psychiatry Res 2006;145:215–223
- Leverich GS, Post RM, Keck PE Jr, et al. The poor prognosis of childhood-onset bipolar disorder. J Pediatr 2007;150:485–490
- Judd LL, Akiskal HS, Schettler PJ, et al.
 The long-term natural history of the weekly symptomatic status of bipolar I disorder.
 Arch Gen Psychiatry 2002;59:530–537
- 27. Paykel ES, Abbott R, Morriss R, et al. Subsyndromal and syndromal symptoms in the longitudinal course of bipolar disorder. Br J Psychiatry 2006;189:118–123
- American Psychiatric Association. Diagnostic and Statistical Manual of Mental Disorders, Fourth Edition, Text Revision. Washington, DC: American Psychiatric Association; 2000
- 29. Calabrese JR, Goldberg JF, Ketter TA, et al. Recurrence in bipolar I disorder: a post hoc analysis excluding relapses in two double-blind maintenance studies. Biol Psychiatry 2006;59:1061–1064
- McCormack PL, Wiseman LR. Spotlight on olanzapine in bipolar I disorder. CNS Drugs 2005;19:553–555
- Lin D, Mok H, Yatham LN. Polytherapy in bipolar disorder. CNS Drugs 2006;20: 29–42
- 32. Akiskal HS, Bourgeois ML, Angst J, et al. Re-evaluating the prevalence of and diagnostic composition within the broad clinical spectrum of bipolar disorders. J Affect Disord 2000;59(suppl 1):S5–S30
- 33. Kemp DE, Gilmer WS, Fleck J, et al. Aripiprazole augmentation in treatmentresistant bipolar depression: early response and development of akathisia. Prog Neuropsychopharmacol Biol Psychiatry 2007;31:574–577
- 34. McElroy SL, Suppes T, Frye MA, et al. Open-label aripiprazole in the treatment of acute bipolar depression: a prospective pilot trial. J Affect Disord 2007;101:275–281
- 35. Endicott J, Rajagopalan K, Minkwitz M,

- et al. A randomized, double-blind, placebocontrolled study of quetiapine in the treatment of bipolar I and II depression: improvements in quality of life. Int Clin Psychopharmacol 2007;22:29–37
- Fountoulakis KN, Vieta E, Sanchez-Moreno J, et al. Treatment guidelines for bipolar disorder: a critical review. J Affect Disord 2005;86:1–10
- 37. Suppes T, Dennehy EB, Hirschfeld RMA, et al. The Texas Implementation of Medication Algorithms: update to the algorithms for treatment of bipolar I disorder. J Clin Psychiatry 2005;66:870–886
- 38. Keck PE Jr, Perlis RH, Otto MW, et al. The Expert Consensus Guideline Series: Treatment of Bipolar Disorder 2004. Postgrad Med Special Report 2004:1–120
- Sachs GS. Implementing evidence-based treatment of manic and mixed episodes.
 J Clin Psychiatry 2006;67(suppl 11):12–17
- 40. Sachs GS, Thase ME, Otto MW, et al. Rationale, design, and methods of the Systematic Treatment Enhancement Program for Bipolar Disorder (STEP-BD). Biol Psychiatry 2003;53:1028–1042
- Eskalith (lithium carbonate). Physicians' Desk Reference. 60th ed. Montvale, NJ: Thomson PDR; 2006
- 42. Lamictal [package insert]. Greenville, NC: GlaxoSmithKline; 2005. Available at: http://www.fda.gov/cder/foi/label/2006/020241s10s21s25s26s27, 020764s3s14s18s19s20lbl.pdf. Accessed May 17, 2007
- 43. Zyprexa [package insert]. Indianapolis, Ind: Eli Lilly and Company; 2006. Available at: http://pi.lilly.com/us/ zyprexa-pi.pdf. Accessed April 17, 2007
- 44. Abilify [package insert]. Tokyo, Japan: Otsuka America Pharmaceutical, Inc; 2006. Available at: http://www.otsuka.com/ documents/AbilifyFullPI.pdf. Accessed June 6, 2007
- 45. Muzina DJ, Calabrese JR. Maintenance therapies in bipolar disorder: focus on randomized controlled trials. Aust N Z J Psychiatry 2005;39:652–661
- Vieta E, Goikolea JM. Atypical antipsychotics: newer options for mania and maintenance therapy. Bipolar Disord 2005;7(suppl 4):21–33
- Yatham LN. Acute and maintenance treatment of bipolar mania: the role of atypical antipsychotics. Bipolar Disord 2003; 5(suppl 2):7–19
- Ertugrul A, Meltzer HY. Antipsychotic drugs in bipolar disorder. Int J Neuropsychopharmacol 2003;6:277–284
- Strakowski SM, McElroy SL, Keck PE Jr, et al. Suicidality among patients with mixed and manic bipolar disorder. Am J Psychiatry 1996;153:674–676
- Goldberg JF, Garno JL, Leon AC, et al. Association of recurrent suicidal ideation with nonremission from acute mixed mania. Am J Psychiatry 1998;155:1753–1755
- 51. Altshuler LL, Post RM, Black DO, et al. Subsyndromal depressive symptoms are associated with functional impairment in patients with bipolar disorder: results of a large, multisite study. J Clin Psychiatry 2006;67:1551–1560

- Judd LL, Akiskal HS, Schettler PJ, et al. Psychosocial disability in the course of bipolar I and II disorders: a prospective, comparative, longitudinal study. Arch Gen Psychiatry 2005;62:1322–1330
- Marken PA, Pies RW. Emerging treatments for bipolar disorder: safety and adverse effect profiles. Ann Pharmacother 2006;40:276–285
- Dunner DL. Safety and tolerability of emerging pharmacological treatments for bipolar disorder. Bipolar Disord 2005;7:307–325
- 55. Monks PJ, Thompson JM, Bullmore ET, et al. A functional MRI study of working memory task in euthymic bipolar disorder: evidence for task-specific dysfunction. Bipolar Disord 2004;6:550–564
- Angst J, Gamma A, Sellaro R, et al. Recurrence of bipolar disorders and major depression: a life-long perspective. Eur Arch Psychiatry Clin Neurosci 2003;253: 236–240
- 57. Gruber SA, Rogowska J, Yurgelun-Todd DA. Decreased activation of the anterior cingulate in bipolar patients: an fMRI study. J Affect Disord 2004;82:191–201
- 58. Atmaca M, Yildirim H, Ozdemir E, et al. Hippocampal ¹H MRS in patients with bipolar disorder taking valproate versus valproate plus quetiapine. Psychol Med 2007;37:121–129
- 59. Strakowski SM, DelBello MP, Zimmerman ME, et al. Ventricular and periventricular structural volumes in first- versus multipleepisode bipolar disorder. Am J Psychiatry 2002;159:1841–1847
- 60. Brambilla P, Harenski K, Nicoletti M, et al. MRI study of posterior fossa structures and brain ventricles in bipolar patients. J Psychiatr Res 2001;35:313–322
- Manji HK, Drevets WC, Charney DS. The cellular neurobiology of depression. Nat Med 2001;7:541–547
- Killgore WD, Yurgelun-Todd DA. Ventromedial prefrontal activity correlates with depressed mood in adolescent children. Neuroreport 2006;17:167–171
- 63. Blumberg HP, Krystal JH, Bansal R, et al. Age, rapid-cycling, and pharmacotherapy effects on ventral prefrontal cortex in bipolar disorder: a cross-sectional study. Biol Psychiatry 2006;59:611–618
- Altshuler LL, Bookheimer SY, Townsend J, et al. Blunted activation in orbitofrontal cortex during mania: a functional magnetic resonance imaging study. Biol Psychiatry 2005;58:763–769
- Drevets WC. Neuroimaging studies of mood disorders. Biol Psychiatry 2000;48: 813–829
- 66. Drevets WC. Neuroimaging and neuropathological studies of depression: implications for the cognitive-emotional features of mood disorders. Curr Opin Neurobiol 2001;11:240–249
- 67. Drevets WC, Öngür D, Price JL. Neuroimagery abnormalities in the subgenual prefrontal cortex: implications for the pathophysiology of familial mood disorders. Mol Psychiatry 1998;3:220–226
- Blumberg HP, Donegan NH, Sanislow CA, et al. Preliminary evidence for medication

- effects on functional abnormalities in the amygdala and anterior cingulate in bipolar disorder. Psychopharmacology (Berl) 2005;183:308–313
- Blumberg HP, Fredericks C, Wang F, et al. Preliminary evidence for persistent abnormalities in amygdala volumes in adolescents and young adults with bipolar disorder. Bipolar Disord 2005;7:570–576
- DelBello MP, Zimmerman ME, Mills NP, et al. Magnetic resonance imaging analysis of amygdala and other subcortical brain regions in adolescents with bipolar disorder. Bipolar Disord 2004;6:43–52
- 71. Rosso IM, Killgore WD, Cintron CM, et al. Reduced amygdala volumes in firstepisode bipolar disorder and correlation with cerebral white matter. Biol Psychiatry 2007;61:743–749
- Beyer JL, Krishnan KR. Volumetric brain imaging findings in mood disorders. Bipolar Disord 2002;4:89–104
- Bielau H, Trubner K, Krell D, et al. Volume deficits of subcortical nuclei in mood disorders: a postmortem study. Eur Arch Psychiatry Clin Neurosci 2005;255:401–412
- 74. Aylward EH, Roberts-Twillie JV, Barta PE, et al. Basal ganglia volumes and white matter hyperintensities in patients with bipolar disorder. Am J Psychiatry 1994;151:687–693
- 75. Sanches M, Roberts RL, Sassi RB, et al. Developmental abnormalities in striatum in young bipolar patients: a preliminary study. Bipolar Disord 2005;7:153–158
- Haznedar MM, Roversi F, Pallanti S, et al. Fronto-thalamo-striatal gray and white matter volumes and anisotropy of their connections in bipolar spectrum illnesses. Biol Psychiatry 2005;57:733–742
- Nasrallah HA, McCalley-Whitters M, Jacoby CG. Cortical atrophy in schizophrenia and mania: a comparative CT study. J Clin Psychiatry 1982;43:439–441
- Benabarre A, Vieta E, Martinez-Aran A, et al. The somatics of psyche: structural neuromorphometry of bipolar disorder. Psychother Psychosom 2002;71:180–189
- Mills NP, Delbello MP, Adler CM, et al. MRI analysis of cerebellar vermal abnormalities in bipolar disorder. Am J Psychiatry 2005;162:1530–1532

- Taylor V, MacQueen G. Associations between bipolar disorder and metabolic syndrome: a review. J Clin Psychiatry 2006;67:1034–1041
- 81. Drevets WC, Price JL, Bardgett ME, et al. Glucose metabolism in the amygdala in depression: relationship to diagnostic subtype and plasma cortisol levels. Pharmacol Biochem Behav 2002;71:431–447
- Tsigos C, Chrousos GP. Hypothalamicpituitary-adrenal axis, neuroendocrine factors and stress. J Psychosom Res 2002;53:865–871
- 83. Pfennig A, Frye MA, Koberle U, et al. The mood spectrum and hypothalamicpituitary-thyroid axis. Prim Psychiatry 2004;11:42–47
- 84. Raison CL, Capuron L, Miller AH. Cytokines sing the blues: inflammation and the pathogenesis of depression. Trends Immunol 2006;27:24–31
- Gray NA, Zhou R, Du J, et al. The use of mood stabilizers as plasticity enhancers in the treatment of neuropsychiatric disorders. J Clin Psychiatry 2003;64(suppl 5):3–17
- Rajkowska G, Halaris A, Selemon LD. Reductions in neuronal and glial density characterize the dorsolateral prefrontal cortex in bipolar disorder. Biol Psychiatry 2001; 49:741–752
- Harrison P. The neuropathology of primary mood disorder. Brain 2002;125:1428–1449
- 88. Simon NM, Smoller JW, McNamara KL, et al. Telomere shortening and mood disorders: preliminary support for a chronic stress model of accelerated aging. Biol Psychiatry 2006;60:432–435
- 89. Carter CJ. Multiple genes and factors associated with bipolar disorder converge on growth factor and stress activated kinase pathways controlling translation initiation: implications for oligodendrocyte viability. Neurochem Int 2007;50:461–490
- Carlson PJ, Singh JB, Zarate CA, et al. Neural circuitry and neuroplasticity in mood disorders: insights for novel therapeutic targets. NeuroRx 2006;3:22–41
- 91. Moore CM, Biederman J, Wozniak J, et al. Mania, glutamate/glutamine and risperidone in pediatric bipolar disorder: a proton magnetic resonance spectroscopy study of the anterior cingulate cortex. J Affect Disord 2007;99:19–25

- DelBello MP, Cecil KM, Adler CM, et al. Neurochemical effects of olanzapine in first-hospitalization manic adolescents: a proton magnetic resonance spectroscopy study. Neuropsychopharmacology 2006;31:1264–1273
- Bearden CE, Thompson PM, Dalwani M, et al. Greater cortical gray matter density in lithium-treated patients with bipolar disorder. Biol Psychiatry 2007;62:7–16
- Cunha AB, Frey BN, Andreazza AC, et al. Serum brain-derived neurotrophic factor is decreased by bipolar disorder during depressive and manic episodes. Neurosci Lett 2006;398:215–219
- 95. Machado-Vieira R, Dietrich MO, Leke R, et al. Decreased plasma brain derived neurotrophic factor levels in unmedicated bipolar patients during manic episode. Biol Psychiatry 2007;61:142–144
- 96. Zhou R, Gray NA, Yuan P, et al. The anti-apoptotic, glucocorticoid receptor cochaperone protein BAG-1 is a long-term target for the actions of mood stabilizers. J Neurosci 2005;25:4493–4502
- 97. Hinze-Selch D. Infection, treatment and immune response in patients with bipolar disorder versus patients with major depression, schizophrenia, or healthy controls. Bipolar Disord 2002;4(suppl 1):81–83
- Coryell W, Turvey C, Leon A, et al. Persistence of depressive symptoms and cardiovascular death among patients with affective disorder. Psychosom Med 1999;61:755–761
- Miklowitz DJ. An update on the role of psychotherapy in the management of bipolar disorder. Curr Psychiatry Rep 2006;8:498–503
- 100. Rizvi S, Zaretsky AE. Psychotherapy through the phases of bipolar disorder: evidence for general efficacy and differential effects. J Clin Psychol 2007;63: 491–506
- 101. Perlis RH. Use of treatment guidelines in clinical decision making in bipolar disorder: a pilot survey of clinicians. Curr Med Res Opin 2007;23:467–475
- 102. Parker G, Tully L, Olley A, et al. The validity and utility of patients' daily ratings of mood and impairment in clinical trials of bipolar disorder. Acta Psychiatr Scand 2007;115:366–371

For the CME Posttest for this Academic Highlights, see pages 1314–1316.