# The Role of Folate in Depression and Dementia

## David Mischoulon, M.D., Ph.D., and Michael Franz Raab, M.D.

Adequate levels of folate are crucial for proper brain and body functioning. Folate deficiencies may lead to an increased risk of depression and poorer antidepressant treatment outcomes, as well as an increased risk of cognitive impairment and dementia. In 1996, the U.S. Food and Drug Administration mandated fortification of grain products with folic acid, which has brought about vast reductions in folate deficiency. However, folate deficiencies may be caused by improper absorption and utilization, often due to genetic polymorphisms. Individuals, therefore, can have insufficient levels or lack needed forms of folate, despite adequate intake. Supplementation with the active form of folate, methyltetrahydrofolate, which is more readily absorbed, may be effective in the prevention and treatment of both depression and dementia. (*J Clin Psychiatry 2007;68[suppl 10]:28–33*)

olate is a water-soluble B vitamin found in a variety of foods, including yeast, spinach, lentils, and orange juice. This vitamin, generally called folate or folic acid, also has a variety of technical names including pteroylpolyglutamate, pteroylglutamic acid, or vitamin B<sub>0</sub>. In addition to having many names, folate also has many forms, such as folic acid, folinic acid or leucovorin, tetrahydrofolate, methylenetetrahydrofolate, and methyltetrahydrofolate (MTHF), which is also known as methylfolate. Methyltetrahydrofolate is the bioavailable form of folic acid, and unlike folic acid, MTHF is able to cross the blood-brain barrier into the cerebrospinal fluid.<sup>1,2</sup> Folate is consumed in the diet and, once in the body, is absorbed in the intestines. The liver then performs a number of metabolic transformations that produce several different forms of folate that all serve different functions in the body and exist in dynamic equilibrium with each other.

Folate deficiency has a number of causes. The most obvious reason for folate deficiency is inadequate dietary intake of B vitamins. A number of drugs such as oral contraceptives, anticonvulsants, alcohol, and tobacco can cause folate deficiency.<sup>3,4</sup> Folate may fail to be absorbed properly due to conditions such as jejunal diseases, atro-

From the Department of Psychiatry, Massachusetts General Hospital, Harvard Medical School, Boston (Dr. Mischoulon), and Older Adult Services, Lee Memorial Health System, Ft. Myers, Fla. (Dr. Raab). phic gastritis, short-bowel syndrome, or conditions such as pregnancy, emotional stress, and oxidative stress. Also, certain diseases involving rapid cellular proliferation (such as leukemia) may deplete the body's folate supply. Some conditions lead to bacterial overgrowth, which results in competition by bacteria and the body for folate. Inborn errors of metabolism may prevent the body from breaking down folate that has been absorbed, or transport errors may render the body unable to transport the molecules across cell membranes and through the body. Finally, certain genetic polymorphisms such as the methylenetetrahydrofolate reductase (MTHFR) polymorphism affect the body's ability to metabolize folate, resulting in the body not having some of the functional forms of folate needed, such as MTHF.

When the body does not have adequate folate, a number of conditions may occur. Some of the potential consequences of folate deficiency are macrocytic or megaloblastic anemia, neural tube defects in newborn children, and an excess of the potentially neurotoxic amino acid homocysteine. Folate deficiency may also contribute to an individual's risk of developing cognitive deficits and depression. Folate is crucial to proper brain and body function, but despite adequate intake, individuals may have insufficient levels of needed forms of folate, and this deficiency may lead to or worsen depression and dementia. Supplementation with MTHF may therefore be effective in the prevention and treatment of both of these disorders.

#### FOLATE AND DEPRESSION

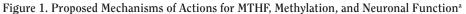
### Low Folate May Lead to an Increased Risk of Depression

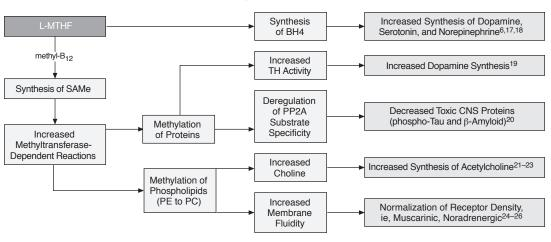
The apparent relationship between folate deficiency and depression was described in a 1962 study by Victor Herbert.<sup>5</sup> Using himself as the subject, Herbert consumed a diet lacking folate for 4.5 months and experienced insomnia, forgetfulness, and irritability, all of which became

This article was derived from the planning roundtable "The Role of Folate in Depression and Dementia," which was held January 18, 2007, in Philadelphia, Pa., and supported by an educational grant from Pamlab, L.L.C.

Dr. Mischoulon has received grant/research support from Nordic Naturals, Laxdale (Amarin), Cederroth, and SwissMedica (provision of study medications only); is coholder of a patent for PMS Escape; and has received speaking honoraria from Pfizer and consulting honoraria from Pamlab. Dr. Raab is a member of the speakers/ advisory board for Forest.

Corresponding author and reprints: David Mischoulon, M.D., Ph.D., Massachusetts General Hospital, Suite 401, 50 Staniford Street, Boston, MA 02114 (e-mail: dmischoulon@partners.org).





<sup>&</sup>lt;sup>a</sup>Copyright 2007 Teodoro Bottiglieri, Ph.D. Used with permission. Abbreviations: BH4 = tetrahydrobiopterin, CNS = central nervous system, MTHF = methyltetrahydrofolate, PC = phosphatidylcholine, PE = phosphatidylethanolamine, PP2A = protein phosphatase 2A, SAMe = *S*-adenosyl-L-methionine, TH = tyrosine hydroxylase.

more progressive as his self-imposed folate deficiency continued. These conditions disappeared within 2 days of folate supplementation.<sup>5</sup> Thus, Herbert's self-imposed folate deficiency led him to develop a number of the cardinal symptoms of depression.

Since Herbert's initial work, studies<sup>6-12</sup> have continued to show an association between folate deficiency and depression, particularly with the endogenous<sup>10,13</sup> and melancholic14 forms of depression. A study15 of 2682 middle-aged men in the general population of Finland found that those with the lowest dietary folate intake had a 67% greater risk of depressive symptoms according to the Human Population Laboratory Depression Scale than those with the highest folate intake. Another community-based study<sup>16</sup> examined the relationship between low folate and the risk of lifetime depression among nearly 3000 American individuals aged 15 to 39 years. This study found that individuals who met criteria for a lifetime diagnosis of major depression had considerably lower serum and red blood cell (RBC) folate levels than individuals who had never been depressed.<sup>16</sup> The problem with epidemiologic studies is that correlation does not imply causation; folate deficiency could be a marker of depression or a risk factor for it.

One important function of folate is its role in the 1-carbon cycle. In this pathway, folate is converted by MTHFR into MTHF, which combines with the amino acid homocysteine to eventually produce, with the help of vitamin  $B_{12}$ , *S*-adenosyl-L-methionine (SAMe). SAMe is important because it functions as a methyl donor in a variety of biochemical reactions and has been suggested to be somehow involved in the synthesis of the 3 key neurotransmitters in the brain—dopamine, serotonin, and norepinephrine. Figure 1 illustrates the proposed mechanisms of action for MTHF, methylation, and neuronal function.<sup>6,17–26</sup> Thus, a folate deficiency could result in a deficiency of these neurotransmitters, so MTHF or SAMe supplements could act as antidepressants by directly or indirectly contributing to increased synthesis of dopamine, serotonin, and norepinephrine. There is also evidence that MTHF may modulate the release of monoamine neurotransmitters by binding to the presynaptic glutamate receptor.<sup>27,28</sup>

Homocysteine and  $B_{12}$  levels are also relevant to the potential mechanistic relationship between folate and depression due to their role in the 1-carbon cycle. Both folate and  $B_{12}$  are needed for homocysteine to be methylated into methionine, which is the immediate precursor of SAMe.<sup>29</sup> Thus, folate deficiency may lead to elevated total homocysteine,<sup>8</sup> and studies<sup>6,30,31</sup> have found increased total plasma homocysteine in patients with depression. Since vitamin  $B_{12}$  is also involved in the synthesis of neurotransmitters via the 1-carbon cycle,  $B_{12}$  deficiency may lead to an increased risk of depression. Studies<sup>32,33</sup> have found low  $B_{12}$  in mature community samples with depression.

Genetic polymorphisms, such as the C677T mutation in the MTHFR enzyme, may be responsible for impaired folate metabolism. This polymorphism renders the enzyme thermolabile, thus decreasing the activity of the enzyme and increasing homocysteine levels. A number of studies,<sup>31,34-40</sup> although inconclusive, suggest an association between the C677T polymorphism and depression. One study by Kelly et al.<sup>36</sup> found that 70% of their depressed population were positive for the C677T MTHFR polymorphism, with 14% of the individuals being homozygotes and 56% being heterozygotes. In the Hordaland Homocysteine Study,<sup>31</sup> Bjelland and colleagues examined almost 6000 individuals and found a significant relationship between depression and both hyperhomocysteinemia (95% CI = 1.11 to 3.25) and the T/T MTHFR genotype (95% CI = 1.09 to 2.62). Other polymorphisms, such as the A1298C polymorphism for the MTHFR gene, as well as the A66G and A2746G polymorphisms for the methionine synthase gene, may also be associated with depression but have been less studied.

#### Low Folate May Affect Treatment for Depression

In addition to possibly increasing an individual's risk of depression, folate deficiency may lead to poor treatment outcomes in patients with depression by reducing treatment response, slowing clinical improvement, and increasing relapse. Fava and colleagues14 found that among 189 patients receiving 8 weeks of fluoxetine treatment for depression, those with a folate deficiency were 2.2 times more likely to be nonresponders than those with normal folate levels. Papakostas and colleagues<sup>41</sup> found a 6.26 times greater rate of nonresponse among individuals whose serum folate levels were below normal. A further study by Papakostas et al.42 examined the relationship between folate levels and treatment response among patients receiving next-step treatment after they failed to respond to 8 weeks of fluoxetine. These patients received either 40 to 60 mg/day of fluoxetine or a combination of 20 mg/day of fluoxetine augmented by either 25 to 50 mg/day of desipramine or 300 to 600 mg/day of lithium. A significant relationship (p = .04) was found between low folate and nonresponse among all treatment groups. Only 7.1% of patients with low folate responded to treatment compared with 44.7% of patients with normal folate levels. Thus, in addition to potentially contributing to an individual's risk of depression, low folate appears to diminish an individual's chance of responding to both initial antidepressant monotherapy and next-step augmentation strategies.

For those who do respond to treatment, those with low folate may experience slower clinical improvement. Another study by Papakostas et al.<sup>43</sup> found that patients with low folate levels who were receiving fluoxetine experienced, on average, a 1.5-week delay in the onset of clinical improvement compared with those who had folate levels in the normal range. A further study by Papakostas and colleagues<sup>44</sup> found a significant relationship (p = .004) between low folate and risk of relapse during the continuation phase of treatment with fluoxetine. None of these studies<sup>14,42-44</sup> found a significant relationship between B<sub>12</sub> or homocysteine levels and response status, onset of clinical improvement, or risk of relapse. Adequate folate levels, therefore, may be critical to successful treatment outcomes for patients with depression.

#### **Folate Supplementation for Depression**

Because low folate levels may lead to an increased risk of depression and poor treatment outcomes, patients with depression may benefit from folate supplementation. Studies<sup>45,46</sup> have found that folate supplementation improves response rates to antidepressant treatment. The use of fo-

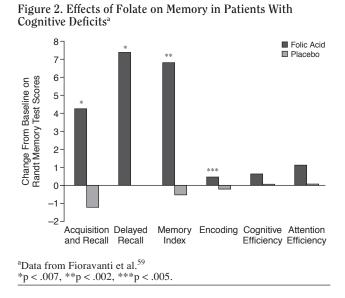
late supplement augmentation for depression is discussed in detail in this supplement in the article by Maurizio Fava, M.D.<sup>79</sup> The mechanism of action of folate in depression is believed to stem from folate's role in the 1-carbon cycle and indirect regulation of trimonamine neurotransmitter synthesis through tetrahydrobiopterin (BH4; see Figure 1).<sup>6,47,48</sup> As mentioned, folate is necessary for the methylation of homocysteine into the essential amino acid methionine, which is then synthesized into SAMe, and thus, a folate deficiency may lead to elevated levels of homocysteine and reduced levels of SAMe. Reduced MTHF and/or SAMe may result in deficiencies of the key neurotransmitters serotonin, dopamine, and norepinephrine.<sup>6,47-49</sup> In addition, since low folate leads to elevated levels of homocysteine, homocysteine may be a better indicator of folate deficiency than blood folate levels, because measurements of blood vitamin levels often do not accurately reflect functional levels of folate.50

#### FOLATE AND DEMENTIA

#### Low Folate May Lead to an Increased Risk of Dementia

Dementia is a serious neurodegenerative disorder that becomes more prevalent with age. Dementia affects about 5% to 8% of individuals over age 65 years, 15% to 20% of those over 75 years, and 25% to 50% of those over 85 years.<sup>51</sup> Alzheimer's disease is the most common form of dementia, followed by vascular dementia.<sup>51</sup> The current standard for the treatment of dementia involves trying to slow the progression of the disease rather than cure it; this is done by increasing acetylcholine and blocking the glutamate stimulation of the N-methyl-D-aspartate (NMDA) receptor. The possibility of preventing the development of dementia through lifestyle modifications and risk factor reduction is also being studied. Untreated depression may be a risk factor for dementia because patients with depression have a decrease in hippocampal cell proliferation and neurogenesis.<sup>52</sup> Neurogenesis is helped by not only longterm antidepressant treatment<sup>52</sup> but also exercise.<sup>53,54</sup> Diet and health changes, such as controlling weight,<sup>55</sup> cholesterol,<sup>56</sup> and blood pressure,<sup>57</sup> and adding folate, as discussed below may also help prevent dementia.

Folate supplementation may be effective for the prevention and treatment of cognitive decline and dementia.<sup>58-60</sup> The Baltimore Longitudinal Study of Aging<sup>58</sup> found a significantly decreased risk of Alzheimer's disease (95% CI = 0.21 to 0.97) among individuals whose daily folate intake was at or above recommended levels. This study found that only 35.1% of participants had daily folate intake at or above the recommended dietary allowance, and these individuals' risk of developing Alzheimer's disease was reduced by nearly 60%. A study<sup>61</sup> conducted as part of the MacArthur Studies of Successful Aging found that those with low serum folate levels had worse baseline cognitive functioning than those with normal folate levels and a sig-



nificantly greater risk of cognitive decline (95% CI = 1.01 to 2.31). The Sacramento Area Latino Study on  $Aging^{62}$  found an inverse relationship between folate status and dementia. Participants in the study were screened for RBC folate levels and given tests to assess global cognitive function. The study found that as RBC folate concentration increased, the individual's relative risk of cognitive impairment and dementia decreased. The results of these studies indicate that low folate may lead to cognitive impairment and an increased risk of dementia.

#### **Folate Supplementation for Dementia**

Since deficiencies in folate may lead to cognitive impairment, folate supplementation may be an effective treatment for cognitive deficits and dementia. Fioravanti and colleagues<sup>59</sup> conducted a double-blind, placebo-controlled study of elderly patients with memory complaints. The active treatment group received 15 mg/day of folic acid. After 60 days of treatment, the patients receiving folic acid showed improvements in memory, including significant improvements in acquisition and recall, delayed recall, memory index, and encoding (Figure 2). Additional studies<sup>60,63,64</sup> have also found evidence that folate supplementation, either alone or in conjunction with other B vitamins, may improve memory loss.

In the same way that inadequate folate levels may lead to depression by impairing 1-carbon metabolism, folate deficiency may lead to cognitive impairment and dementia via this pathway (see Figure 1). The elevated homocysteine levels that result from low folate are particularly relevant to the development and treatment of dementia. Elevated homocysteine levels have been found in individuals experiencing cognitive decline and dementia.<sup>65–69</sup> As part of the Framingham Study,<sup>70</sup> total plasma homocysteine levels were taken for 1092 elderly individuals at baseline and

then 8 years later. This study found that an individual's risk of dementia increased incrementally as total plasma homocysteine levels increased; the individuals with the highest homocysteine levels had a doubled risk of dementia.

Kruman and colleagues<sup>71</sup> examined the role of homocysteine and 1-carbon metabolism in hippocampal neurogenesis. This study found that low folate dramatically increased blood homocysteine levels, resulting in impaired 1-carbon metabolism and reduced neurogenesis, possibly because impaired 1-carbon metabolism may lead to a suppression of neuroprogenitor cell proliferation. Contrary to previous belief, neurogenesis is now known to occur in the hippocampus throughout the lifespan, and this brain region is the first area affected by Alzheimer's disease.<sup>71</sup> By impairing 1-carbon metabolism and suppressing neurogenesis, folate deficiency and elevated homocysteine may contribute to the neurodegeneration that leads to cognitive decline and dementia.

Elevated homocysteine may also lead to an increased risk of dementia by acting as a DNA-damaging neurotoxin. A study<sup>72</sup> of homocysteine in rat hippocampal neurons found that exposure of neuronal cells to homocysteine led to DNA damage. When the DNA cells were damaged, the repair enzyme poly-ADP-ribose polymerase (PARP) was activated, and homocysteine induced a rapid two-fold increase in PARP activity that depleted the energy in the cell, resulting in an influx of calcium-causing oxidative stress and apoptosis of the cell. Thus, neuronal cells exposed to homocysteine had impaired ability to repair damaged DNA, and this made the cell more vulnerable to oxidative stress and excitotoxicity, both of which led to cell death. Homocysteine also acts as a neurotoxin by overstimulating the NMDA receptors, leading to excess calcium influx and a considerable decrease in neuronal cell viability.73 Accumulation of β-amyloid is characteristic of Alzheimer's disease, and homocysteine has been found to increase the neurotoxicity of  $\beta$ -amyloid, thus leading to increased neurodegeneration.74

In addition to improving memory loss, folate supplementation has been found to lower blood homocysteine levels,<sup>75</sup> which may reduce neuronal cell loss and thus slow the progression of dementia. Due to the genetic polymorphisms that may render an individual unable to metabolize certain forms of folate into needed forms, supplementation with the active form MTHF, which is more readily absorbed in the body,<sup>50</sup> may be more effective than supplementation with folic acid. Pharmacologic doses of folic acid can lead to large quantities of unmetabolized folic acid in the plasma, which has been shown to impair the passage of MTHF into the central nervous system.<sup>76,77</sup>

#### CONCLUSION

The U.S. Food and Drug Administration mandated that all grain products be fortified with folic acid in 1996; this process was completed by 1998 and has been highly successful in reducing the prevalence of low folate. A study<sup>78</sup> measured plasma folate and homocysteine before and after mandated fortification among participants in the Framingham Offspring Study who did not use vitamin supplements and found that the prevalence of low folate dropped from 22.0% to 1.7%, which was a 92% decrease. The prevalence of high homocysteine dropped from 18.7% to 9.8%, which was a 48% decrease.

Although the vast reductions in folate deficiency brought about by mandated fortification appear to make folate supplementation unnecessary, folate deficiencies in some people are now understood to be caused by improper absorption and utilization, often due to genetic polymorphisms, disease states, or drugs, rather than to inadequate intake. The fact that the reduction in homocysteine was not as great as the reduction in low serum folate in the Framingham Offspring Study<sup>78</sup> underscores this point. Serum and RBC folate levels may not accurately reflect available folate levels due to genetic polymorphisms that prevent the body from transforming folic acid into the active agent, MTHF. Because functional folate deficiencies lead to raised homocysteine, plasma homocysteine measurement may be a better indicator of folate deficiency.<sup>60</sup> Furthermore, since genetic polymorphisms may render the body unable to convert folic acid into needed forms, supplementation with the more easily absorbed MTHF may result in greater reductions of homocysteine than folic acid supplementation.

In short, adequate levels of folate are crucial for proper brain and body functioning, and deficiencies may lead to an increased risk of depression and poorer antidepressant treatment outcomes, as well as an increased risk of cognitive impairment and dementia. Low levels of folate may lead to increased levels of homocysteine, and high homocysteine is also a risk factor for depression and dementia. Unlike some other risk factors for these disorders, folate and homocysteine levels are modifiable. Folate supplementation may lower an individual's risk of developing depression and dementia, as well as improve treatment outcomes and cognitive function.

*Drug names:* desipramine (Norpramin and others), fluoxetine (Prozac and others), lithium (Eskalith, Lithobid, and others), methylfolate (Deplin, Cerefolin NAC).

*Disclosure of off-label usage:* The authors have determined that, to the best of their knowledge, folate, folic acid, folinic acid, and l-methylfolate are not approved by the U.S. Food and Drug Administration for the treatment of depression and dementia.

#### REFERENCES

- Wu D, Pardridge WM. Blood-brain barrier transport of reduced folic acid. Pharm Res 1999;16:415–419
- Spector R, Lorenzo AV. Folate transport in the central nervous system. Am J Physiol 1975;229:777–782
- Snow CF. Laboratory diagnosis of vitamin B<sub>12</sub> and folate deficiency. Arch Intern Med 1999;159:1289–1298

- Goff DC, Bottiglieri T, Arning E, et al. Folate, homocysteine, and negative symptoms in schizophrenia. Am J Psychiatry 2004;161:1705–1708
- Herbert V. Experimental nutritional folate deficiency in man. Trans Assoc Am Physicians 1962;75:307–320
- Bottiglieri T, Hyland K, Laundy M, et al. Folate deficiency, biopterin and monoamine metabolism in depression. Psychol Med 1992;22:871–876
- Reynolds EH, Preece JM, Bailey J, et al. Folate deficiency in depressive illness. Br J Psychiatry 1970;117:287–292
- Bottiglieri T, Laundy M, Crellin R, et al. Homocysteine, folate, methylation, and monoamine metabolism in depression. J Neurol Neurosurg Psychiatry 2000;69:228–232
- Ghadirian AM, Ananth J, Engelsmann F. Folic acid deficiency and depression. Psychosomatics 1980;21:926–929
- Carney MWP, Chary TKN, Laundy M, et al. Red cell folate concentrations in psychiatric patients. J Affect Disord 1990;19:207–213
- Shorvon SD, Carney MWP, Chanarin I, et al. The neuropsychiatry of megaloblastic anaemia. Br Med J 1980;281:1036–1038
- Wilkinson AM, Anderson DN, Abou-Saleh MT, et al.
  5-Methyltetrahydrofolate level in the serum of depressed subjects and its relationship to the outcome of ECT. J Affect Disord 1994;32:163–168
- Carney MWP. Serum folate values in 423 psychiatric patients. Br Med J 1967;4:512–516
- Fava M, Borus JS, Alpert JE, et al. Folate, vitamin B<sub>12</sub>, and homocysteine in major depressive disorder. Am J Psychiatry 1997;154:426–428
- Tolmunen T, Voutilainen S, Hintikka J, et al. Dietary folate and depressive symptoms are associated in middle-aged Finnish men. J Nutr 2003;133: 3233–3236
- Morris MS, Fava M, Jacques PF, et al. Depression and folate status in the US population. Psychother Psychosom 2003;72:80–87
- Kaufman S. Some metabolic relationships between biopterin and folate: implications for the "methyl trap hypothesis." Neurochem Res 1991;16: 1031–1036
- Hamon CB, Blair JA, Barford PA. The effect of tetrahydrofolate on tetrahydrobiopterin metabolism. J Ment Defic Res 1986;30:179–183
- Mann SP, Hill MW. Activation and inactivation of striatal tyrosine hydroxylase: the effects of pH, ATP and cyclic AMP, S-adenosylmethionine and S-adenosylhomocysteine. Biochem Pharmacol 1983;32:3369–3374
- Sontag E, Nunbhakdi-Craig V, Sontag JM, et al. Protein phosphatase 2A methyltransferase links homocysteine metabolism with tau and amyloid precursor protein regulation. J Neurosci 2007;27:2751–2759
- Blusztajn JK, Liscovitch M, Richardson UI. Synthesis of acetylcholine from choline derived from phosphatidylcholine in a human neuronal cell line. Proc Natl Acad Sci U S A 1987;84:5474–5477
- Blusztajn JK, Liscovitch M, Mauron C, et al. Phosphatidylcholine as a precursor of choline for acetylcholine synthesis. J Neural Transm Suppl 1987;24:247–259
- Zeisel SH. Choline: critical role during fetal development and dietary requirements in adults. Annu Rev Nutr 2006;26:229–250
- Muccioli G, Scordamaglia A, Bertacco S, et al. Effect of S-adenosyl-Lmethionine on brain muscarinic receptors of aged rats. Eur J Pharmacol 1992;227:293–299
- Kuncl RW, Drachman DB, Adams R. Inhibition of methyltransferase reduces the turnover of acetylcholine receptors. Proc Natl Acad Sci U S A 1988;85:4032–4036
- Hirata F, Axelrod J. Phospholipid methylation and biological signal transmission. Science 1980;209:1082–1090
- Ruck A, Kramer S, Metz J, et al. Methyltetrahydrofolate is a potent and selective agonist for kainic acid receptors. Nature 1980;287:852–853
- Wang JK, Andrews H, Thukral V. Presynaptic glutamate receptors regulate noradrenaline release from isolated nerve terminals. J Neurochem 1992; 58:204–211
- Alpert JE, Mischoulon D. One-carbon metabolism and the treatment of depression: roles of S-adenosyl methionine (SAMe) and folic acid. In: Mischoulon D, Rosenbaum J, eds. Natural Medications for Psychiatric Disorders: Considering the Alternatives. Philadelphia, Pa: Lippincott Williams & Wilkins; 2002:43–67
- 30. Sachdev PS, Parslow RA, Lux O, et al. Relationship of homocysteine, folic acid and vitamin  $B_{12}$  with depression in a middle-aged community sample. Psychol Med 2005;35:529–538
- Bjelland I, Tell GS, Vollset SE, et al. Folate, vitamin B<sub>12</sub>, homocysteine, and the MTHFR 677C→T polymorphism in anxiety and depression: the Hordaland Homocysteine Study. Arch Gen Psychiatry 2003;60:618–626
- Penninx B, Guralnik JM, Ferrucci L, et al. Vitamin B<sub>12</sub> deficiency and depression in physically disabled older women: epidemiologic evidence from the Women's Health and Aging Study. Am J Psychiatry 2000;157:715–721

- Tiemeier H, Ruud van Tuijl H, Hofman A, et al. Vitamin B<sub>12</sub>, folate, and homocysteine in depression: the Rotterdam Study. Am J Psychiatry 2002; 159:2099–2101
- Arinami T, Yamada N, Yamakawa-Kobayashi K, et al. Methylenetetrahydrofolate reductase variant and schizophrenia/depression. Am J Med Genet 1997;74:526–528
- Hickie I, Scott E, Naismith S, et al. Late-onset depression: genetic, vascular and clinical contributions. Psychol Med 2001;31:1403–1412
- Kelly CB, McDonnell AP, Johnston TG, et al. The MTHFR C677T polymorphism is associated with depressive episodes in patients from Northern Ireland. J Psychopharmacol 2004;18:567–571
- Kunugi H, Fukuda R, Hattori M, et al. C677T polymorphism in methylenetetrahydrofolate reductase gene and psychoses. Mol Psychiatry 1998;3:435–437
- Tan EC, Chong SA, Lim LC, et al. Genetic analysis of the thermolabile methylenetetrahydrofolate reductase variant in schizophrenia and mood disorders. Psychiatr Genet 2004;14:227–231
- Reif A, Pfuhlmann B, Lesch KP. Homocysteinemia as well as methylenetetrahydrofolate reductase polymorphism are associated with affective psychoses. Prog Neuropsychopharmacol Biol Psychiatry 2005;29:1162–1168
- Zintzaras E. C677T and A1298C methylenetetrahydrofolate reductase gene polymorphisms in schizophrenia, bipolar disorder and depression: a meta-analysis of genetic association studies. Psychiatr Genet 2006;16: 105–115
- Papakostas GI, Iosifescu DV, Renshaw PF, et al. Brain MRI white matter hyperintensities and one-carbon cycle metabolism in non-geriatric outpatients with major depressive disorder, part 2. Psychiatry Res 2005;140: 301–307
- 42. Papakostas GI, Petersen T, Mischoulon D, et al. Serum folate, vitamin B<sub>12</sub>, and homocysteine in major depressive disorder, Part 1: predictors of clinical response in fluoxetine-resistant depression. J Clin Psychiatry 2004;65: 1090–1095
- 43. Papakostas GI, Petersen T, Lebowitz BD, et al. The relationship between serum folate, vitamin B<sub>12</sub>, and homocysteine levels in major depressive disorder and the timing of improvement with fluoxetine. Int J Neuropsychopharmacol 2005;8:523–528
- 44. Papakostas GI, Petersen T, Mischoulon D, et al. Serum folate, vitamin B<sub>12</sub>, and homocysteine in major depressive disorder, Part 2: predictors of relapse during the continuation phase of pharmacotherapy. J Clin Psychiatry 2004;65:1096–1098
- Coppen A, Bailey J. Enhancement of the antidepressant action of fluoxetine by folic acid: a randomized, placebo controlled trial. J Affect Disord 2000;60:121–130
- Alpert JE, Mischoulon D, Rubenstein GE, et al. Folinic acid (leucovorin) as an adjunctive treatment for SSRI-refractory depression. Ann Clin Psychiatry 2002;14:33–38
- Mischoulon D, Fava M. Role of S-adenosyl-L-methionine in the treatment of depression: a review of the evidence. Am J Clin Nutr 2002;76: 1158s–1161s
- Young SN. Clinical nutrition: 3. The fuzzy boundary between nutrition and psychopharmacology. Can Med Assoc J 2002;166:205–209
- 49. Surtees R, Heales S, Bowron A. Association of cerebrospinal fluid deficiency of 5-methyltetrahydrofolate, but not S-adenosylmethionine, with reduced concentrations of the acid metabolites of 5-hydroxytryptamine and dopamine. Clin Sci 1994; 86:697–702
- Refsum H, Smith AD, Ueland PM, et al. Facts and recommendations about total homocysteine determinations: an expert opinion. Clin Chem 2004;50: 3–32
- 51. American Psychiatric Association. Practice Guideline for the Treatment of Patients with Alzheimer's Disease and Other Dementias of Late Life. Available at http://www.psych.org/psych\_pract/treatg/pg/ AlzheimersPG\_05-15-06.pdf. Accessed Aug 28, 2006
- Malberg JE. Implications of adult hippocampal neurogenesis in antidepressant action. J Psychiatry Neurosci 2004;29:196–205
- Pereira AC, Huddleston DE, Brickman AM, et al. An in vivo correlate of exercise-induced neurogenesis in the adult dentate gyrus. Proc Natl Acad Sci USA 2007;204:5638–5643
- 54. Kronenberg G, Bick-Sander A, Bunk E, et al. Physical exercise prevents age-related decline in precursor cell activity in the mouse dentate gyrus. Neurobiol Aging 2006;27:1505–1513
- 55. Kivipelto M, Ngandu T, Fratiglioni L, et al. Obesity and vascular risk factors at midlife and the risk of dementia and Alzheimers disease.

Arch Neurol 2005;62:1556-1560

- Solomon A, Kareholt I, Ngandu T, et al. Serum cholesterol changes after midlife and late-life cognition: twenty-one-year follow-up study. Neurology 2007;68:751–756
- 57. Skoog I. Hypertension and cognition. Int Psychogeriatr 2003;15(suppl 1): 139–146
- Corrada MM, Kawas CH, Hallfrisch J, et al. Reduced risk of Alzheimer's disease with high folate intake: the Baltimore Longitudinal Study of Aging. Alzheimers Dement 2005;1:11–18
- 59. Fioravanti M, Ferrario E, Massaia M, et al. Low folate levels in the cognitive decline of elderly patients and the efficacy of folate as a treatment for improving memory deficits. Arch Gerontol Geriatr 1997;26:1–13
- Nilsson K, Gustafson L, Hulgberg B. Improvement of cognitive functions after cobalamin/folate supplementation in elderly patients with dementia and elevated plasma homocysteine. Int J Geriatr Psychiatry 2001;16: 609–614
- 61. Kado DM, Karlamangla AS, Huang MH, et al. Homocysteine versus the vitamins folate, B<sub>6</sub>, and B<sub>12</sub> as predictors of cognitive function and decline in older high-functioning adults: MacArthur Studies of Successful Aging. Am J Med 2005;118:161–167
- 62. Ramos MI, Allen LH, Mungas DM, et al. Low folate status is associated with impaired cognitive function and dementia in the Sacramento Area Latino Study on Aging. Am J Clin Nutr 2005;82:1346–1352
- Lehmann M, Regland BBK, et al. Vitamin B<sub>12</sub>-B<sub>6</sub>-folate treatment improves blood-brain barrier function in patients with hyperhomocysteinaemia and mild cognitive impairment. Dement Geriatr Cogn Disord 2003;16:145–150
- Bryan J, Calvaresi E, Hughes D. Short-term folate, vitamin B-12 or vitamin B-6 supplementation slightly affects memory performance but not mood in women of various ages. J Nutr 2002;132:1345–1356
- Garcia AA, Haron Y, Evans LR, et al. Metabolic markers of cobalamin deficiency and cognitive function in normal older adults. J Am Geriatr Soc 2004;52:66–71
- Clarke R, Smith D, Jobst KA, et al. Folate, vitamin B<sub>12</sub>, and serum total homocysteine levels in confirmed Alzheimer disease. Arch Neurol 1998; 55:1449–1455
- McCaddon A, Hudson P, Davies G, et al. Homocysteine and cognitive decline in healthy elderly. Dement Geriatr Cogn Disord 2001;12:309–313
- Wright CB, Lee HS, Paik MC, et al. Total homocysteine and cognition in a tri-ethnic cohort: the Northern Manhattan Study. Neurology 2004;63: 254–260
- Teunissen CE, Blon AH, Van Boxtel MP, et al. Homocysteine: a marker for cognitive performance? a longitudinal follow-up study. J Nutr Health Aging 2003;7:153–159
- Seshadri S, Beiser A, Selhub J, et al. Plasma homocysteine as a risk factor for dementia and Alzheimer's disease. N Engl J Med 2002;346: 476–483
- Kruman II, Mouton PR, Emokpae R Jr, et al. Folate deficiency inhibits proliferation of adult hippocampal progenitors. Neuroreport 2005;16: 1055–1059
- Kruman II, Culmsee C, Chan SL, et al. Homocysteine elicits a DNA damage response in neurons that promotes apoptosis and hypersensitivity to excitotoxicity. J Neurosci 2000;20:6920–6926
- Lipton SA, Won-Ki K, Yun-Beom C, et al. Neurotoxicity associated with dual actions of homocysteine at the N-methyl-D-aspartate receptor. Proc Natl Acad Sci USA 1997;94:5923–5928
- Ho PI, Collins SC, Dhitavat S, et al. Homocysteine potentiates betaamyloid neurotoxicity: role of oxidative stress. J Neurochem 2001;78: 249–253
- Homocysteine Lowering Trialists' Collaboration. Lowering blood homocysteine with folic acid based supplements: meta-analysis of randomised trials. BMJ 1998;316:894–898
- Smith I, Hyland K, Kendall B. Clinical role of pteridine therapy in tetrahydrobiopterin deficiency. J Inherit Metab Dis 1985;8(suppl 1): 39–45
- Rowe PB. Inherited disorders of folate metabolism. In: Stanbury JB, Wyngaarden JB, Fredrickson DS, et al, eds. The Metabolic Basis of Inherited Disease. New York, NY: McGraw-Hill; 1983:498–521
- Jacques PF, Selhub J, Bostom AG, et al. The effect of folic acid fortification on plasma folate and total homocysteine concentrations. N Engl J Med 1999;340:1449–1454
- Fava M. Augmenting antidepressants with folate: a clinical perspective. J Clin Psychiatry 2007;68(suppl 10):4–7