A Review of the Neuropharmacology of Bupropion, a Dual Norepinephrine and Dopamine Reuptake Inhibitor

Stephen M. Stahl, M.D., Ph.D.; James F. Pradko, M.Sc., M.D.; Barbara R. Haight, Pharm.D.; Jack G. Modell, M.D.; Carol B. Rockett, Pharm.D.; and Susan Learned-Coughlin, Pharm.D., Ph.D.

Background: The neurochemical and biological effects of antidepressant medications have become better defined over the last decade. When the anti-depressant bupropion was introduced in the United States in 1989, the specific pharmacologic basis of its clinical effects was uncertain. Research conducted over the past decade has significantly advanced the understanding of the neuropharmacology of bupropion and has demonstrated a novel mechanism of antidepressant activity. This article discusses the mechanism of action of bupropion and relates the drug's neuropharmacologic effects to its clinical efficacy and tolerability profiles.

Data Sources: Data were obtained via the MEDLINE database in an English-language search spanning the period 1965 to May 2002 and using the search terms *bupropion*, *bupropion SR*, and *antidepressants*, as well as from the manufacturer's bupropion databases.

Conclusions: The preclinical and clinical data show that bupropion acts via dual inhibition of norepinephrine and dopamine reuptake and is devoid of clinically significant serotonergic effects or direct effects on postsynaptic receptors. Dual norepinephrine and dopamine reuptake inhibition is associated with a unique clinical profile. Bupropion has demonstrated efficacy comparable to that of other antidepressants. However, because bupropion is a selective norepinephrine and dopamine reuptake inhibitor with no serotonergic activity, common antidepressant-associated side effects, such as sexual dysfunction, weight gain, and sedation, are not associated with bupropion therapy.

(Prim Care Companion J Clin Psychiatry 2004;6:159–166)

Received May 14, 2003; accepted May 27, 2004. From the Neuroscience Education Institute, University of California, San Diego (Dr. Stahl); Bay Pointe Depression Clinic, New Baltimore, the Department of Family Practice, Mt. Clemens General Hospital, Mt. Clemens, and St. John Hospital, Detroit (Dr. Pradko), Mich.; and GlavoSmithKline, Research Triangle Park, N.C. (Drs. Haight, Modell, Rockett, and Learned-Coughlin).

Dr. Stahl has been a consultant for, received honoraria from, or conducted clinical research supported by Abbott, Asahi Kasei, AstraZeneca, Bristol-Myers Squibb, Cephalon, Cypress Bioscience, Eli Lilly, GlaxoSmithKline, Organon, Otsuka, Pfizer, Pierre Fabre, and Wyeth. Dr. Pradko has been a consultant for and has served on the speakers or advisory board of GlaxoSmithKline. Drs. Haight, Modell, Rockett, and Learned-Coughlin are employees of GlaxoSmithKline.

Corresponding author and reprints: Jack G. Modell, M.D., GlaxoSmithKline, Five Moore Drive, Research Triangle Park, NC 27709 (e-mail: jack.g.modell@gsk.com).

159

hen introduced in the United States in 1989, bupropion was categorized as an "atypical" antidepressant because its neurotransmitter effects were undefined but known to differ from those of classical antidepressants (tricyclic antidepressants [TCAs] and monoamine oxidase inhibitors [MAOIs]) and selective serotonin reuptake inhibitors (SSRIs). Though the efficacy of bupropion is comparable to that of other antidepressants, including the SSRIs and TCAs,¹⁻⁶ bupropion does not affect serotonin or postsynaptic receptors and therefore is an antidepressant with unique pharmacologic properties.7 This article discusses the pharmacology of bupropion, a compound currently available in 3 distinct but bioequivalent formulations⁸ (Wellbutrin, Wellbutrin SR [sustained-release], and Wellbutrin XL [extended release]) (Table 1), and relates the drug's neurotransmitter effects to clinical efficacy and tolerability. By understanding the neuropharmacologic basis of the clinical effects of antidepressants, health care providers can select among pharmacotherapies to better tailor treatments to the needs of their individual patients.

NEUROBIOLOGY OF DEPRESSION

For nearly 4 decades, the monoamine hypothesis of depression has predominated.9 According to the monoamine hypothesis, depression is a neurochemical disorder arising from hypofunctioning of brain monoamine systems including the serotonergic, noradrenergic, and/or dopaminergic pathways. This hypothesis arose from observations that the administration of classical antidepressants increased monoaminergic function, whereas monoamine depleters such as reserpine precipitated depressive symptoms in susceptible individuals.^{10,11} A large body of evidence from animal models and clinical studies in depressed patients also supported the monoamine hypothesis. For example, depressed patients were found to have subnormal cerebrospinal fluid levels of serotonin and norepinephrine metabolites as well as blunted neuroendocrine responses to monoamine agonists¹²⁻¹⁴; moreover, all currently available antidepressants acutely enhance some aspect of monoaminergic function (Table 2).^{11,15–18}

Table 1. Pharmacokinetic Parameters of BupropionFormulations at Steady State From BupropionBioequivalence Analyses^a

	Geometric Least	
Pharmacokinetic Parameter	Squares Mean Ratio	90% CI
Wellbutrin (100 mg tid) vs		
Wellbutrin XL (300 mg qam)		
AUC ₂₄	0.89	0.86 to 0.93
C_{max}	0.97	0.91 to 1.03
C_{min}	0.80	0.76 to 0.85
Degree of fluctuation	1.13	1.05 to 1.21
Wellbutrin SR (150 mg bid) vs		
Wellbutrin XL (300 mg qam)		
AUC ₂₄	0.90	0.87 to 0.94
C _{max}	1.06	0.99 to 1.13
C_{min}	0.91	0.86 to 0.97
Degree of fluctuation	1.21	1.13 to 1.29
aData on file GlavoSmithKline	Dessenth Trionale Doub	NC ⁸

^aData on file, GlaxoSmithKline, Research Triangle Park, NC.⁸ Abbreviations: AUC_{24} = area under the plasma concentration-time curve at 24 hours, C_{max} = maximum plasma concentration of bupropion produced by a given dose during the dosing interval, C_{min} = minimum plasma concentration of bupropion produced by a given dose during the dosing interval, SR = sustained release, XL = extended release.

In current conceptualizations of the neurobiology of depression, monoaminergic dysregulation is viewed more as an associated factor than as a primary cause. Depression and responses to antidepressants are thought to be mediated by yet to be fully defined final common physiologic pathway(s), the functions of which are modulated by the monoamines. Activity of specific monoaminergic pathways in this context are viewed as "upstream" events that influence "downstream" events, such as changes in gene expression and protein synthesis, which ultimately cause depression and modulate responses to antidepressants.14,16,19 Several observations support an "upstream" rather than primary role of monoamines in depression. First, whereas monoamine-enhancing effects of antidepressants are observed at the synaptic level within hours of the initial dose, the onset of clinical efficacy does not occur until days or weeks after initiation of antidepressant therapy,²⁰ an observation consistent with the possibility that events downstream of and dependent upon monoamine activation are involved in the etiology of depression. Second, though all antidepressants marketed to date enhance monoaminergic neurotransmission, they have widely varying potencies for monoaminergic effects. For example, antidepressants differ by more than 1000fold in potency at inhibiting monoamine reuptake, yet their efficacies are comparable and seemingly unrelated to potency.²¹ Third, although all antidepressants enhance monoaminergic neurotransmission, they do so via disparate mechanisms, consistent with the possibility that multiple monoamines influence final common pathways relevant to depression. Finally, more recent evidence suggests that antidepressants increase levels of brain-derived neurotrophic factor, a protein that has been found to promote cellular health.²² Antidepressants may thus play a neuroprotective role, a possibility supported by observations that hippocampal neurogenesis may be required for the behavior effects of antidepressants in mice²³ and that progressive loss of hippocampal volume occurs during chronically untreated depression in humans.^{24,25}

NEUROPHARMACOLOGY AND MECHANISM OF ACTION OF BUPROPION

Animal research has demonstrated that bupropion enhances monoaminergic neurotransmission differently from other antidepressants.⁷ In rat and mouse studies, bupropion and its metabolites (hydroxybupropion, threohydrobupropion, and erythrohydrobupropion) did not alter serotonergic neurotransmission either presynaptically (by affecting serotonin release or reuptake) or postsynaptically (by binding to serotonin receptors).^{7,26} Rather, bupropion and its primary metabolite, hydroxybupropion, decreased the reuptake of dopamine and norepinephrine into rat and mouse synaptosomes (sacs formed by presynaptic neuronal membranes that mimic presynaptic neuronal terminal activity). In addition, the acute administration of bupropion reduced firing of dopamine and norepinephrine neurons in the brain stems of rats in a dose-dependent manner,^{7,26} an effect consistent with an increase in synaptic levels of dopamine and norepinephrine that in turn inhibits neuronal firing via an autoreceptor-mediated negative feedback mechanism. Furthermore, microdialysis studies that measured neurotransmitter levels in the nucleus accumbens of freely moving mice found extracellular dopamine and norepinephrine concentrations increased in response to bupropion administration in the Porsolt animal model of depression,^{27,28} and another microdialysis study²⁹ has shown increased dopamine and norepinephrine concentrations in the rat prefrontal cortex in response to bupropion administration. Lastly, administration of dopamine- or norepinephrine-blocking drugs reduced the antidepressant effects of bupropion and its metabolite hydroxybupropion in animal models of depression.³⁰ These preclinical data indicate that the mechanism of action of bupropion most likely involves its dual-reuptake inhibition of dopamine and norepinephrine (Figure 1).

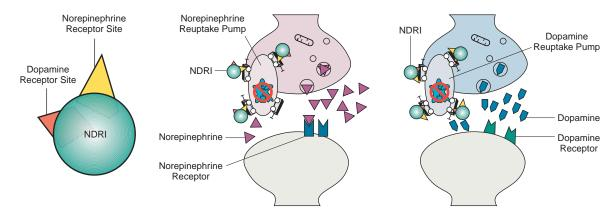
Clinical research and studies of human dopamine, norepinephrine, and serotonin transporters extend the preclinical findings. Therapeutic doses of bupropion given to depressed patients (N = 11) showed reduced whole-body turnover of norepinephrine without altering plasma norepinephrine levels, a finding that indicates significant central noradrenergic activity.³¹ In addition, 3 studies^{32–34} have investigated human dopamine transporter occupancy by bupropion and its metabolites. In a study³² conducted in healthy volunteers (N = 6) using positron emission tomography (PET), bupropion and its metabolites effectively bound to striatal dopamine transporters under steady-state conditions with therapeutic oral dosing of bupropion SR

160

Table 2. Monoaminergic Effects of Common Antidepressants^a

Class of Antidepressant	Monoaminergic Effect
Monoamine oxidase inhibitor (eg, phenelzine)	Enhances monoaminergic function by inhibiting the enzyme responsible for the breakdown of monoamines (norepinephrine, serotonin, and dopamine)
Tricyclic antidepressant (eg, amitriptyline)	Enhances monoaminergic function by inhibiting neuronal reuptake of serotonin and/or norepinephrine to prolong their concentration and time in the synaptic cleft
Selective serotonin reuptake inhibitor (eg, sertraline, fluoxetine, paroxetine, citalopram, escitalopram)	Enhances monoaminergic function by inhibiting neuronal reuptake of serotonin to prolong their concentration and time in the synaptic cleft
Serotonin-norepinephrine reuptake inhibitor (eg, venlafaxine)	Enhances monoaminergic function by inhibiting neuronal reuptake of serotonin and norepinephrine to prolong its concentration and time in the synaptic cleft
Norepinephrine-dopamine reuptake inhibitor (eg, bupropion)	Enhances monoaminergic function by inhibiting neuronal reuptake of norepinephrine and dopamine to prolong their concentration and time in the synaptic cleft
α_2 antagonist (eg, mirtazapine)	Enhances monoaminergic function by presynaptic α_2 receptor blockade, which disinhibits norepinephrine and serotonin release
Serotonin antagonist/reuptake inhibitor (eg, nefazodone)	Blocks serotonin-2 receptors. Enhances monoaminergic function by inhibiting neuronal reuptake of serotonin and norepinephrine to prolong their concentration and time in the synaptic cleft



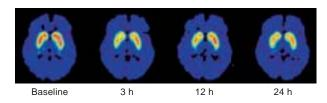


^aAdapted with permission from Stahl.¹⁶ In this diagram, the norepinephrine reuptake inhibitor and the dopamine reuptake inhibitor portions of the NDRI molecule are shown inserted in the norepinephrine and the dopamine reuptake pumps, respectively, blocking them and causing an antidepressant effect.

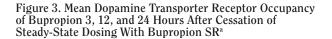
(150 mg b.i.d.). The mean dopamine transporter occupancy was 26.0% (SD = 8.3) at 3 hours after the last dose of bupropion SR, and this level was maintained through the last PET assessment at 24 hours after dosing (25.2% occupancy, SD = 9.7) (Figures 2 and 3). This degree of dopamine transporter occupancy was corroborated in a study of depressed patients³³ (N = 7) using single photon emission computed tomography (SPECT), which found a mean bupropion dopamine transporter occupancy of 25.4% (SD = 20.9) at steady state following therapeutic dosing of bupropion SR (150 mg b.i.d.). In contrast, Meyer and colleagues³⁴ reported dopamine transporter occupancy in depressed patients (N = 8) of only 14% following treatment with bupropion. However, interpretation of these data is difficult given that the report lacks an index of the variability in the data, the time course of dopamine effects, and evidence that patients were at steady state.

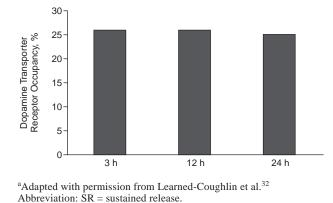
The effects of bupropion and its metabolites on monoamine reuptake have been further characterized in vitro using cells expressing human transporters for dopamine, norepinephrine, and serotonin.8 Bupropion with its metabolites inhibited reuptake at human transporters for both dopamine and norepinephrine, with slightly greater functional potency at the dopamine transporter than at the norepinephrine transporter. Inhibition of serotonin reuptake via the serotonin transporter was negligible even at the highest concentration tested. Combined relative potencies for bupropion and its metabolites at human dopamine and norepinephrine transporters are presented in Figure 4. When interpreting these data, it is important to note both the relatively high (~10:1) brain-to-plasma ratio for bupropion and its metabolites as well as the plasma pharmacokinetic profile of parent drug and metabolites. Brain concentrations of bupropion and its major metabolites

Figure 2. In Vivo Binding of ¹¹C-βCIT-FE, a Selective Dopamine Transporter-Binding Radioligand, at Baseline and 3, 12, and 24 Hours After Cessation of Steady-State Dosing With Bupropion SR^a



^aAdapted with permission from Learned-Coughlin et al.³² Abbreviations: ¹¹C- β CIT-FE = ¹¹C-labeled N- ω -fluoroalkyl-2 β carboxy-3- β -(4-iodophenyl) nortropane ester, SR = sustained release.

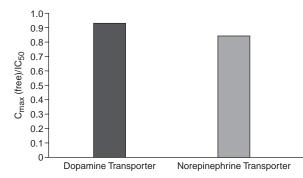




remain above the 50% inhibitory concentrations (IC₅₀) for brain dopamine and norepinephrine transporters throughout the typical 12-hour dosing interval of bupropion SR. These data confirm that bupropion is a dual norepinephrine and dopamine reuptake inhibitor (NDRI) in humans at clinically relevant doses.³¹

Results of other studies^{15,26} have shown that bupropion and its metabolites do not have appreciable affinity for postsynaptic receptors including histamine, α - or β adrenergic, serotonin, dopamine, or acetylcholine receptors. The lack of affinity for these postsynaptic receptors differentiates bupropion from the TCAs and some of the other new-generation antidepressants that have relatively high affinities for histamine, acetylcholine, and/or α -adrenergic receptors.²⁰

Considered in aggregate, these data demonstrate that bupropion inhibits the reuptake of norepinephrine and dopamine in humans without affecting release or transport of other neurotransmitters and without binding to other neurotransmitter receptors. This pharmacologic profile is unique to bupropion, which is currently the only available Figure 4. Combined Relative In Vitro Potency (C_{max}/IC_{50}) for Bupropion and Metabolites at Human Dopamine and Norepinephrine Transporters^a



- ^aData on file, GlaxoSmithKline, Research Triangle Park, NC.⁸ Data were calculated using maximum human plasma concentrations of bupropion and its metabolites at steady state following dosing with bupropion SR 150 mg twice daily.
- Abbreviations: C_{max} = maximum plasma concentration of bupropion produced by a given dose during the dosing interval, $IC_{50} = 50\%$ inhibitory concentrations.

NDRI shown to increase dopamine neurotransmission in both the nucleus accumbens and the prefrontal cortex.

NEUROPHARMACOLOGY OF BUPROPION

Clinical Efficacy

The specific neurotransmitter(s) affected by antidepressants and the potency of these neurotransmitter effects do not necessarily predict antidepressant efficacy. Regardless of pharmacologic profiles, the effectiveness of antidepressant medications is generally comparable among and within classes, as was found in the evidence report of the Agency for Healthcare Policy and Research³⁵ and is reflected in the positions of the American Psychiatric Association,^{36,37} reviewers for the Cochrane Library,³⁸ and clinical experts publishing independently of these organizations.^{39,40} Though bupropion is distinguished from other antidepressants by its pharmacology, multiple headto-head trials¹⁻⁶ comparing bupropion with SSRIs and TCAs have demonstrated comparable antidepressant efficacy, and a pooled analysis⁴¹ of all bupropion comparative trials with SSRIs demonstrated identical remission rates (47%). Moreover, bupropion has demonstrated comparable efficacy when administered in conjunction with the SSRI sertraline in treating depression (and anxious symptoms of depression) even among patients with high levels of anxiety at baseline.42,43

The distinctive neuropharmacologic properties of bupropion do, however, have clinical implications with regard to clinical application and therapeutic spectrum in individual patients. For example, in addition to its use as a first-line antidepressant, bupropion is frequently used to augment the efficacy^{44–49} and mitigate side effects^{50–59} of serotonergic antidepressants. Bupropion is also effective for other disorders characterized by dysfunctional noradrenergic and/or dopaminergic neurotransmission. By inhibiting dopamine reuptake, bupropion confers anticraving and antiwithdrawal effects that make it an effective smoking-cessation aid.⁶⁰ Smoking-cessation clinical trial results with bupropion show that short- and long-term abstinence rates approximately double when compared with placebo or the nicotine patch.⁶⁰ Bupropion has also demonstrated efficacy in the treatment of attention-deficit/ hyperactivity disorder (ADHD),⁶¹⁻⁶³ which is thought to involve both noradrenergic and dopaminergic dysregulation, and it is the only antidepressant to have demonstrated efficacy in reducing the risk of seasonal depressive relapse when taken prophylactically for seasonal affective disorder (SAD)⁶⁴; noradrenergic and dopaminergic abnormalities have been implicated in the pathogenesis of both ADHD⁶¹⁻⁶³ and SAD.⁶⁵⁻⁶⁷ Further data suggesting that bupropion is less likely than TCAs to cause a switch into mania in bipolar depression have made bupropion a preferred treatment option for bipolar depression.^{36,68–70} It has been hypothesized that bupropion's relatively low risk of inducing mania may be related to its absence of serotonergic properties or effects on postsynaptic β -receptors.^{71,72} In contrast, although other antidepressants such as the SSRIs, dual serotonin and norepinephrine reuptake inhibitors (SNRIs), TCAs, and MAOIs are frequently used to treat a wide variety of anxiety disorders, bupropion has not been well studied for the treatment of anxiety disorders.

Clinical Tolerability

Unlike therapeutic effects, which may not be observed for several weeks, most side effects occur within hours to days of initiation of an antidepressant.⁷³ This observation suggests that acute tolerability of antidepressants, unlike antidepressant efficacy, is directly related to acute synaptic effects on monoaminergic and other systems.

Clinical data demonstrate that specific neurotransmitter effects are associated with distinct side effect profiles (Table 3).^{17,18,20,74,75} Antidepressant-induced side effects are attributed to drug activity at central or peripheral synapses where agents either bind to neurotransmitter receptors and influence cellular function or alter concentrations of endogenous neurotransmitters that then bind to neurotransmitter receptors. Because the acute pharmacologic effects of bupropion are unique among currently marketed antidepressants, bupropion also demonstrates a distinct tolerability profile. Across 3 randomized, placebo-controlled studies (987 patients treated with bupropion SR [100-400 mg/day] and 385 placebo-treated patients), adverse events occurring significantly more frequently with bupropion than placebo were dry mouth (16% vs. 7%), nausea (12.5% vs. 7.5%), and insomnia (10.5% vs. 6.5%), respectively.⁷⁶ These side effects have also been reported with

and Their Possible Side Effect^a Mechanism Possible Side Effect Enhancement of serotonin function Agitation (by stimulating specific receptors Apathy Decreased libido or blocking reuptake) Diarrhea Erectile dysfunction Increased awakenings Insomnia Nausea Orgasm dysfunction Weight gain (with long-term treatment) Enhancement of noradrenergic Agitation function Dry mouth Hypertension (peripheral effect) Enhancement of dopaminergic Agitation Constipation function Insomnia Blockade of H1 histamine receptors Drowsiness Sedation Weight gain Blockade of muscarinic cholinergic Blurred vision receptors Cognitive impairment Constipation Decreased sweating Dry mouth Memory impairment Urinary retention Blockade of noradrenergic receptors Hypotension Blockade of dopamine receptors Decreased attention

Table 3. Biochemical Pharmacologic Mechanisms

^aBased on references 17, 18, 20, 74, 75.

other antidepressants. However, bupropion's tolerability profile differs from those of other antidepressants in that some adverse events do not occur significantly more frequently with bupropion than placebo, including sexual dysfunction, weight gain, and sedation—side effects that occur often with other antidepressants.

Sedation

The association of SSRIs, TCAs, MAOIs, and SNRIs with sexual dysfunction is well established.^{77,78} In a study reported in 2002,⁷⁹ 37% of 6297 patients consulting 1101 U.S. primary care clinics reported sexual problems associated with antidepressant use. Sexual dysfunction as measured by the Changes in Sexual Functioning Questionnaire was 4 to 6 times more likely to occur with antidepressants affecting serotonergic function compared with bupropion, which was associated with the lowest risk of sexual dysfunction. Comparator studies of bupropion and SSRIs corroborate these findings.^{2,3,80-82} In addition, bupropion has been successfully substituted for other antidepressants that cause sexual dysfunction^{83,84} and has been effective as an antidote for sexual dysfunction caused by other antidepressants in numerous uncontrolled studies^{50,54-56,59} and in 2 of 3 placebo-controlled clinical trials.^{51,52,57} Adjunctive bupropion treatment to reverse a variety of antidepressant-induced sexual side effects was more successful when administered as regular daily

In addition to sexual dysfunction, weight gain may occur frequently with some classes of antidepressants.^{85–89} With respect to SSRIs, evidence suggests weight gain may occur during long-term treatment (possibly via a serotonergic mechanism such as down-regulation of 5-HT_{2C} receptors, although antihistaminergic effects may also contribute).90,91 In contrast, bupropion has not been associated with weight gain. Depression trials suggest that bupropion is weight-neutral in patients at or below ideal body weight at baseline but is associated with modest weight loss, proportional to initial body mass index.76,92-94 In addition, bupropion has demonstrated efficacy as an adjunct for weight loss in nondepressed, obese individuals.95,96 The mechanism of the weight-reducing effect of bupropion has not been determined, although it is noteworthy that both dopaminergic and noradrenergic brain pathways have critical roles in the regulation of appetite, satiety, and feeding behavior.97,98

Bupropion, unlike many other antidepressants, is not associated with sedation. The incidence of sedation in controlled clinical trials of bupropion did not differ between bupropion SR and placebo.⁷⁶ In addition, in a pooled analysis⁴¹ of all studies comparing bupropion with SSRIs, bupropion was associated with significantly lower rates of sedation than were the SSRIs.

An often-debated issue is the incidence of seizure associated with antidepressant therapy. Most antidepressant clinical trials report that the seizure incidence ranges from 0.1% to 0.3% for the newer-generation antidepressants ⁹⁹⁻¹⁰³ and up to 1.1% for the TCAs.¹⁰⁴⁻¹⁰⁶ The spontaneous seizure rate reported in the general population is approximately 0.1%.^{107,108} For bupropion, the incidence of seizure reported in the product information for the older, immediate-release formulation (Wellbutrin) is 0.4% at doses up to 450 mg/day,¹⁰⁹ and for Wellbutrin SR and Zyban (also a sustained-release formulation), 0.1% for doses up to 300 mg/day.¹⁰⁹ In addition, a recently conducted review⁸ by the manufacturer of its clinical trials database for the sustained-release formulation of bupropion (N = 15,213) showed an overall seizure incidence of 0.07% at doses up to 400 mg/day. The mechanisms by which antidepressants may lower the seizure threshold are largely unknown.

Considered together, these data show that dual inhibition of norepinephrine and dopamine reuptake with bupropion results in a side effect profile distinct from that of antidepressants with other mechanisms of action. Although many antidepressants are associated with side effects such as sexual dysfunction, weight gain, and sedation, bupropion's side effect profile differs and consists primarily of dry mouth, nausea, and insomnia.

CONCLUSIONS

Preclinical and clinical data demonstrate that bupropion acts via dual inhibition of norepinephrine and dopamine reuptake, which constitutes a novel mechanism of antidepressant action. As such, bupropion is associated with a unique clinical profile with efficacy comparable to that of other antidepressants. Devoid of clinically significant serotonergic effects or direct effects on postsynaptic receptors, bupropion—the only currently available NDRI—is as effective as other antidepressants but does not cause common antidepressant-associated side effects such as sexual dysfunction, weight gain, and sedation. These data support the use of bupropion as a first-line antidepressant as well as its possible utility as augmentation therapy.

Drug names: amitriptyline (Elavil and others), bupropion (Wellbutrin, Zyban, and others), citalopram (Celexa), escitalopram (Lexapro), fluoxetine (Prozac and others), mirtazapine (Remeron), paroxetine (Paxil and others), phenelzine (Nardil), reserpine (Serpalan and others), sertraline (Zoloft), venlafaxine (Effexor).

REFERENCES

- Kavoussi RJ, Segraves RT, Hughes AR, et al. Double-blind comparison of bupropion sustained-release and sertraline in depressed outpatients. J Clin Psychiatry 1997;58:532–537
- Croft H, Settle E, Houser T, et al. A placebo-controlled comparison of the antidepressant efficacy and effects on sexual functioning of sustained-release bupropion and sertraline. Clin Ther 1999;21: 643–658
- Coleman CC, Cunningham LA, Foster VJ, et al. Sexual dysfunction associated with the treatment of depression: a placebo-controlled comparison of bupropion sustained-release and sertraline treatment. Ann Clin Psychiatry 1999;11:205–215
- Weihs KL, Settle EC, Batey SR, et al. Bupropion sustained-release versus paroxetine for the treatment of depression in the elderly. J Clin Psychiatry 2000;61:196–202
- Weisler RH, Johnston JA, Lineberry CG, et al. Comparison of bupropion and trazodone for the treatment of major depression. J Clin Psychopharmacol 1994;14:170–179
- 6. Chouinard G. Bupropion and amitriptyline in the treatment of depressed patients. J Clin Psychiatry 1983;44:121–129
- Ferris RM, Cooper BR. Mechanism of antidepressant activity of bupropion. J Clin Psychiatry Monograph 1993;11(1):2–14
- 8. GlaxoSmithKline, data on file, Research Triangle Park, NC; 2002
- 9. Hirschfeld RMA. History and evolution of the monoamine hypothesis of depression. J Clin Psychiatry 2000;61(suppl 6):4–6
- Shore PA, Silver SL, Brodie BB. Interaction of reserpine, serotonin, and lysergic acid diethylamide in brain. Science 1955;122:284–285
- Stahl SM. Basic psychopharmacology of antidepressants, pt 1: antidepressants have seven distinct mechanisms of action. J Clin Psychiatry 1998;59(suppl 4):5–14
- Bonhomme N, Esposito E. Involvement of serotonin and dopamine in the mechanism of action of novel antidepressant drugs: a review. J Clin Psychopharmacol 1998;18:447–454
- Rush AJ, Giles DE, Schlesser MA, et al. The dexamethasone suppression test in patients with mood disorders. J Clin Psychiatry 1996;57:470–484
- Manji HK, Drevets WC, Charney DS. The cellular neurobiology of depression. Nature Medicine 2001;7:541–547
- 15. Baldessarini RJ. Drugs and the treatment of psychiatric disorders:

depression and anxiety disorders. In: Hardman JG, Limbird LE, eds. Goodman & Gilman's The Pharmacological Basis of Therapeutics. New York, NY: McGraw-Hill; 2001:447–483

- Stahl SM. Essential Psychopharmacology. 2nd ed. New York, NY: Cambridge University Press; 2000
- 17. Remeron [package insert]. West Orange, NJ: Organon; 2002
- Serzone [package insert]. Princeton, NJ: Bristol-Myers Squibb Company; 2002
- Krystal JH, D'Souza DC, Sanacora G, et al. Current perspectives on the pathophysiology of schizophrenia, depression, and anxiety disorders. Med Clin North Am 2001;85:559–577
- Richelson E. Synaptic effects of antidepressants. J Clin Psychopharmacol 1996;16(3 suppl 2):1S–9S
- Tatsumi M, Groshan K, Blakely RD, et al. Pharmacological profile of antidepressants and related compounds at human monoamine transporters. Eur J Pharmacol 1997;340:249–258
- Holden C, ed. Random samples: don't go off the Prozac. Science 2003; 301:760–761
- Santarelli L, Saxe M, Gross C, et al. Requirement of hippocampal neurogenesis for the behavioral effects of antidepressants. Science 2003;301:805–809
- Sheline YI, Gado MH, Kraemer HC. Untreated depression and hippocampal volume loss. Am J Psychiatry 2003;160:1516–1518
- Gelenberg AJ, ed. How do antidepressants work? Biological Therapies in Psychiatry 2003;26:44
- Ascher JA, Cole JO, Colin J-N, et al. Bupropion: a review of its mechanism of antidepressant activity. J Clin Psychiatry 1995;56: 395–401
- Nomikos GC, Damsma G, Wenkstern D, et al. Acute effects of bupropion on extracellular dopamine concentrations in rat striatum and nucleus accumbens studied by in vivo microdialysis. Neuropsychopharmacology 1989;2:273–279
- Nomikos GC, Damsma G, Wenkstern D, et al. Effects of chronic bupropion on interstitial concentrations of dopamine in rat nucleus accumbens and striatum. Neuropsychopharmacology 1992;7:7–14
- Li SX, Perry KW, Wong DT. Influence of fluoxetine on the ability of bupropion to modulate extracellular dopamine and norepinephrine concentrations in three mesocorticolimbic areas of the rat. Neuropharmacology 2002;42:181–190
- Cooper BR, Hester TJ, Maxwell RA. Behavioral and biochemical effects of the antidepressant bupropion (Wellbutrin): evidence for selective blockade of dopamine uptake in vivo. J Pharmacol Exp Ther 1980; 215:127–134
- Golden RN, Rudorfer MV, Sherer MA, et al. Bupropion in depression, 1: biochemical effects and clinical response. Arch Gen Psychiatry 1988;45: 139–143
- Learned-Coughlin SM, Bergström M, Savitcheva I, et al. In vivo activity of bupropion at the human dopamine transporter as measured by positron emission tomography. Biol Psychiatry 2003;54:800–805
- Szabó Z, Àrgyelán M, Kanyó B, et al. The effect of bupropion on the activity of dopamine transporter in depression: preliminary results [abstract]. Eur Neuropsychopharmacol 2003;13(suppl 4):S210
- Meyer JH, Goulding VS, Wilson AA, et al. Bupropion occupancy of the dopamine transporter is low during clinical treatment. Psychopharmacology (Berl) 2002;163:102–105
- Mulrow CD, Williams JW Jr, Madjukar T, et al. Treatment of depression: newer pharmacotherapies. Rockville, Md: Agency for Health Care Policy and Research, US Dept of Health and Human Services; 1999. AHCPR publication 99-E014
- American Psychiatric Association. Practice Guideline of Patients With Major Depressive Disorder [Revision]. Am J Psychiatry 2000;157 (suppl 4):1–45
- American Psychiatric Association. Major Depressive Disorder: A Patient and Family Guide, 2001. Available at: www.psych.org. Accessed June 7, 2001
- Geddes JR, Freemantle N, Mason J, et al. SSRIs versus other antidepressants for depressive disorder. Cochrane Database Syst Rev 2000(2):CD001851
- Steffens DC, Krishnan KR, Helms MJ. Are SSRIs better than TCAs? comparison of SSRIs and TCAs: a meta-analysis. Depress Anxiety 1997;6:10–18
- Montgomery SA, Kasper S. Comparison of compliance between serotonin reuptake inhibitors and tricycles antidepressants: a meta-

analysis. Int Clin Psychopharmacol 1995;9(suppl 4):33-40

- Thase ME, Haight BR, Richard NE, et al. Remission rates following therapy with bupropion or SSRIs. Presented at the 156th annual meeting of the American Psychiatric Association; May 17–22, 2003; San Francisco, Calif
- Rush AJ, Batey S, Donahue R, et al. Does pretreatment anxiety predict response to either bupropion SR or sertraline? J Affect Disord 2001;64:81–87
- Trivedi MH, Rush AJ, Carmody TJ, et al. Do bupropion SR and sertraline differ in their effects on anxiety in depressed patients? J Clin Psychiatry 2001;62:776–781
- Bodkin JA, Lasser RA, Wines JD, et al. Combining serotonin reuptake inhibitors and bupropion in partial responders to antidepressant immunotherapy. J Clin Psychiatry 1997;58: 137–145
- Boyer WF, Feighner JP. The combined use of fluoxetine and bupropion [poster]. Presented at the 146th annual meeting of the American Psychiatric Association; May 22–27, 1993; San Francisco, Calif
- DeBattista C, Solvason HB, Poirier J, et al. A prospective trial of bupropion SR augmentation of partial and non-responders to serotonergic antidepressants, J Clin Psychopharmacol 2003;23: 27–30
- Ramasubbu R. Treatment of resistant depression by adding noradrenergic agents to lithium augmentation of SSRIs. Ann Pharmacother 2002;36: 634–640
- Spier SA. Use of bupropion with SRIs and venlafaxine. Depress Anxiety 1998;7:73–75
- 49. Yeghiya M, Danielyan A, Khachatur G, et al. Augmentation of SSRIs with bupropion in treatment resistant depression in adolescents [abstract]. Presented at the 156th annual meeting of the American Psychiatric Association; May 17–22, 2003; San Francisco, Calif
- Ashton AK, Rosen RC. Bupropion as an antidote for serotonin reuptake inhibitor–induced sexual dysfunction. J Clin Psychiatry 1998;59: 112–115
- Clayton AH, Warnock J, Kornstein SG, et al, A placebo-controlled trial of bupropion SR as an antidote for selective serotonin reuptake inhibitor-induced sexual dysfunction. J Clin Psychiatry 2004;65:62–67
- 52. DeBattista C, Solvason HB, Fleming S, et al., A placebo-controlled, double-blind study of bupropion SR in the treatment of SSRI-induced sexual dysfunction [poster]. Presented at the 154th annual meeting of the American Psychiatric Association; May 5–10, 2001; New Orleans, La
- 53. Dording CM, Peterson TJ, Mischoulon D, et al. The management of SSRI-induced side effects: a survey of psychiatrists. In: New Research Abstracts of the 153rd Annual Meeting of the American Psychiatric Association; May 13–18, 2000; Chicago, Ill. Abstract NR42:67
- Gitlin MJ, Suri R, Alshuler L, et al. Bupropion sustained release as a treatment of SSRI-induced sexual side effects. J Sex Marital Ther 2002;28:131–138
- 55. Kennedy SH, McCann SM, Masellis M, et al. Combining bupropion SR with venlafaxine, paroxetine, and fluoxetine: a preliminary report on pharmacokinetic, therapeutic, and sexual dysfunction effects. J Clin Psychiatry 2002;63:181–186
- Labatte LA, Grimes JB, Hines A, et al. Bupropion treatment of serotonin reuptake antidepressant-associated sexual dysfunction. Ann Clin Psychiatry 1997;9:241–245
- Masand PS, Ashton A, Gupta S, et al. Sustained-release bupropion for SSRI-induced sexual dysfunction: a randomized double-blind placebocontrolled, parallel group study. Am J Psychiatry 2001;158:805–807
- Perlis RH, Fava M, Nierenberg AA, et al. Strategies for treatment of SSRI-associated sexual dysfunction: a survey of an academic psychopharmacology practice. Harv Rev Psychiatry 2002;10:109–114
- 59. Solvason HB, DeBattista C, Kendrick E, et al. Bupropion SR in the treatment of SSRI-induced sexual dysfunction [poster]. Presented at the 40th annual meeting of the New Clinical Drug Evaluation Unit Program (NCDEU); May 30–June 2, 2000; Boca Raton, Fla
- Johnston JA, Schmidt G, Ascher J, et al. Pharmacokinetic optimization of bupropion SR for smoking cessation. Drugs 2002;62(suppl 2):11–24
- Barrickman LL, Perry PJ, Allen AJ, et al. Bupropion versus methylphenidate in the treatment of attention-deficit hyperactivity disorder. J Am Acad Child Adolesc Psychiatry 1995;34:649–657
- 62. Hudziak JJ, Wilens TE, Rosenthal NE, et al. The efficacy of extendedrelease bupropion in adult ADHD [poster]. Presented at the 42nd annual

meeting of the American College of Neuropsychopharmacology; December 7–11, 2003; San Juan, Puerto Rico

- Conners CK, Casat CD, Gualtieri CT, et al. Bupropion hydrochloride in attention deficit disorder with hyperactivity. J Am Acad Child Adolesc Psychiatry 1996;34:1314–1321
- 64. Rosenthal NE, Modell JG, Harriett A, et al. Wellbutrin XL for the prevention of seasonal depressive episodes [poster]. Presented at the 42nd annual meeting of the American College of Neuropsychopharmacology; December 7–11, 2003; San Juan, Puerto Rico
- Depue RA, Arbisi P, Krauss S, et al. Seasonal independence of low prolactin concentrations and high spontaneous eye blink rates in unipolar and bipolar II seasonal affective disorder. Arch Gen Psychiatry 1990; 47:356–364
- Neumeister A, Turner EH, Matthews JR, et al. Effects of tryptophan depletion vs catecholamine depletion in patients with seasonal affective disorder in remission with light therapy. Arch Gen Psychiatry 1998; 55:524–530
- Partonen T. Dopamine and circadian rhythms in seasonal affective disorder. Med Hypotheses 1996;47:191–192
- Sachs GS, Lafer B, Stoll AL, et al. A double-blind trial of bupropion versus desipramine for bipolar depression. J Clin Psychiatry 1994;55: 391–393
- Sachs GS, Printz DJ, Kahn DA, et al. The Expert Consensus Guideline Series: Medication Treatment of Bipolar Disorder 2000. Postgrad Med 2000;Special Report:1–102
- Haykal RF, Akiskal HS. Bupropion as a promising approach to rapid cycling bipolar II patients. J Clin Psychiatry 1990;51:450–455
- Ferris RM, Cooper BR, Maxwell RA. Studies of bupropion's mechanism of antidepressant activity. J Clin Psychiatry 1983;44:74–78
- Wilens TE, Prince JB, Spencer T, et al. An open trial of bupropion for the treatment of adults with attention-deficit/hyperactivity disorder and bipolar disorder. Biol Psychiatry 2003;54:9–16
- Richelson E. Pharmacology of antidepressants: characteristics of the ideal drug. Mayo Clin Proc 1994;69:1069–1081
- Stahl SM. Selecting an antidepressant by using mechanism of action to enhance efficacy and avoid side effects. J Clin Psychiatry 1998;59 (suppl 18):23–29
- Horst WD, Preskorn SH. Mechanisms of action and clinical characteristics of three atypical antidepressants: venlafaxine, nefazodone, bupropion. J Affect Disord 1998;51:237–254
- Settle EC, Stahl SM, Batey SR, et al. Safety profile of sustained-release bupropion in depression: results of three clinical trials. Clin Ther 1999;3: 454–463
- Clayton AH, West SG. The effects of antidepressants on human sexuality. Primary Psychiatry 2003;10:62–70
- Rothschild AJ. Sexual side effects of antidepressants. J Clin Psychiatry 2000;61(suppl 11):28–36
- Clayton AH, Pradko JF, Croft HA, et al. Prevalence of sexual dysfunction among newer antidepressants. J Clin Psychiatry 2002;63:357–366
- Coleman CC, King BR, Bolden-Watson C, et al. A placebo-controlled comparison of the effects on sexual functioning of bupropion sustainedrelease and fluoxetine. Clin Ther 2001;23:1040–1058
- Segraves RT, Kavoussi R, Hughes AR, et al. Evaluation of sexual functioning in depressed outpatients: a double-blind comparison of sustained-release bupropion and sertraline treatment. J Clin Psychopharmacol 2000;20:122–128
- Modell JG, Katholi CR, Modell JD, et al. Comparative sexual side effects of bupropion, fluoxetine, paroxetine, and sertraline. Clin Pharmacol Ther 1997;61:476–487
- Clayton AH, McGarvey EL, Abouesh AI, et al. Substitution of an SSRI with bupropion sustained release following SSRI-induced sexual dysfunction. J Clin Psychiatry 2001;62:185–190

- Walker PW, Cole JO, Gardner EA. Improvement in fluoxetineassociated sexual dysfunction in patients switched to bupropion. J Clin Psychiatry 1993;54:459–463
- Ansseau M, van Frenckell R, Mertens C, et al. Controlled comparison of two doses of milnacipran and amitriptyline in major depressive inpatients. Psychopharmacology (Berl) 1989;98:163–168
- Berken GH, Weinstein DO, Stern WC. Weight gain: a side effect of tricyclic antidepressants. J Affect Disord 1984;7:133–138
- Fernstrom MH, Krowinski RL, Kupfer DJ. Chronic imipramine treatment and weight gain. Psychiatry Res 1986;17:269–273
- Fernstrom MH, Kupfer DJ. Antidepressant-induced weight gain: a comparison study of four medications. Psychiatry Res 1988;26: 265–271
- Garland EJ, Remick RA, Zis AP. Weight gain with antidepressants and lithium. J Clin Psychopharmacol 1988;8:323–330
- Stocchi F, Nordera G, Jokinen RH, et al, for the Paroxetine Generalized Anxiety Disorder Study Team. Efficacy and tolerability of paroxetine for the long-term treatment of generalized anxiety disorder. J Clin Psychiatry 2003;64:250–258
- Michelson D, Amsterdam JD, Quitkin FM, et al. Changes in weight during a 1-year trial of fluoxetine. Am J Psychiatry 1999;156: 1170–1176
- Croft H, Houser TL, Jamerson BD, et al. Effect on body weight of bupropion sustained-release in patients with major depression treated for 52 weeks. Clin Ther 2002;24:662–672
- Harto-Truax N, Stern WC, Miller LL, et al. Effects of bupropion on body weight. J Clin Psychiatry 1983;44:183–186
- Westlund R, Haight BR, Harriett A, et al. Effect on body weight of bupropion in patients with major depression [poster]. Presented at the 16th Annual US Psychiatric & Mental Health Congress; November 6–9, 2003; Orlando, Fla
- Anderson JW, Greenway FL, Fojioka K, et al. Bupropion SR enhances weight loss: a 48-week double-blind, placebo-controlled trial. Obes Res 2002;10:633–641
- Jain AK, Kaplan RA, Gadde KM, et al. Bupropion SR for weight loss in obese patients with depressive symptoms: results of a double-blind, placebo-controlled study. Obes Res 2002;10:1049–1056
- Wellman PJ, Davies BR, Morien A, et al. Modulation of feeding by hypothalamic paraventricular nucleus alpha 1- and alpha 2-adrenergic receptor. Life Sci 1993;53:669–679
- Terry P, Gilbert DB, Cooper SJ. Dopamine receptor subtype agonists and feeding behavior. Obes Res 1995;3(suppl 4):515S–523S
- 99. Celexa [package insert]. St Louis, Mo: Forest Laboratories; 2002
- Prozac [package insert]. Indianapolis, Ind: Eli Lilly and Company; 2002
- Paxil [package insert]. Research Triangle Park, NC: GlaxoSmithKline; 2002
- 102. Zoloft [package insert]. New York, NY: Pfizer Inc.; 2002
- 103. Effexor [package insert]. Philadelphia, Pa: Wyeth; 2002
- Jick H, Dinan B, Hunter JR, et al. Tricyclic antidepressants and convulsions. J Clin Psychopharmacol 1983;3:182–185
- Lowry MR, Dunner FJ. Seizures during tricyclic therapy. Am J Psychiatry 1980;137:1461–1462
- Rosenstein DL, Nelson JC, Jacobs SC. Seizures associated with antidepressants: a review. J Clin Psychiatry 1993;54:289–299
- Pisani F, Oteri G, Costa C, et al. Effects of psychotropic drugs on seizure threshold. Drug Saf 2002;25:91–110
- Pisani F, Spina E, Oteri G. Antidepressant drugs and seizure susceptibility: from in vitro data to clinical practice. Epilepsia 1999; 40(suppl 10):S48–S56
- 109. Wellbutrin [package insert]. Research Triangle Park, NC: GlaxoSmithKline; 2002