Open-Label Treatment With Citalopram in Patients With Irritable Bowel Syndrome: A Pilot Study

Prakash S. Masand, M.D.; Sanjay Gupta, M.D.; Thomas L. Schwartz, M.D.; Subhdeep Virk, M.D.; Ahmad Hameed, M.D.; and David S. Kaplan, M.D.

Background: This open-label pilot study investigated whether the selective serotonin reuptake inhibitor (SSRI) citalopram improves symptoms of irritable bowel syndrome (IBS), a functional gastrointestinal disorder with frequent psychiatric comorbidity.

Method: Fifteen patients meeting Rome I criteria for IBS were administered open-label citalopram (20–40 mg/day) for 12 weeks. The study was conducted from October 2000 to August 2001

Results: Twelve (80%) of the 15 subjects reported a ≥ 50% decrease in the presence of abdominal pain, 10 (67%) reported a ≥ 50% reduction in the severity of the symptom, and 12 (80%) reported a ≥ 50% reduction in the frequency of the symptom. Approximately one half of the patients met criteria for remission (≥ 70% improvement) of abdominal pain.

Conclusion: Results of this pilot study suggest that large controlled trials are needed to further evaluate the efficacy of SSRIs such as citalopram for the treatment of IBS.

(Prim Care Companion J Clin Psychiatry 2005;7:162–166)

Received Nov. 29, 2004; accepted April 20, 2005. From the Department of Psychiatry, Duke University Medical Center, Durham, N.C. (Dr. Masand); the Department of Psychiatry, Olean General Hospital, Olean, N.Y. (Dr. Gupta); the Department of Psychiatry, State University of New York Upstate Medical University, Syracuse (Drs. Gupta, Schwartz, Virk, and Hameed); and Syracuse Gastroenterological Associates, Syracuse, N.Y. (Dr. Kaplan).

This study was supported in part by Forest Pharmaceuticals, St. Louis, Mo.

Dr. Masand has served as a consultant for Bristol-Myers Squibb, Forest, GlaxoSmithKline, Health Care Technology, Janssen, Jazz Pharmaceuticals, Organon, Pfizer, and Wyeth; has received grant/ research support from AstraZeneca, Bristol-Myers Squibb, Forest, GlaxoSmithKline, Ortho-McNeil, Janssen, and Wyeth; has served on the speakers boards of AstraZeneca, Bristol-Myers Squibb, Forest, GlaxoSmithKline, Janssen, Pfizer, and Wyeth; and is a stockholder of psychCME Inc. Dr. Gupta has served as a consultant for Eli Lilly and Shire Richwood; has received grant/research support from Eli Lilly, Forest, Sanofi-Synthelabo, Johnson & Johnson, and Neurochem; has received honoraria from GlaxoSmithKline; and has served on the speakers or advisory boards of Forest, Eli Lilly, GlaxoSmithKline, and Shire Richwood. Drs. Schwartz, Virk, Hameed, and Kaplan report no other affiliation or financial relationship relevant to this article.

Corresponding author and reprints: Prakash S. Masand, M.D., psychCME, 110 Swift Ave., Suite 1, Durham, NC 27705 (e-mail: pmasand@psychcme.net).

rritable bowel syndrome (IBS), a gastrointestinal (GI) disorder occurring in 10% to 24% of the general population, 1,2 accounts for 12% of all visits to primary care physicians and 28% of all visits to gastroenterologists. 3,4 The disorder is characterized by chronic abdominal discomfort with altered bowel habits that cannot be explained by structural or biochemical abnormalities. 5 IBS can result in significant morbidity, with patients reporting 3 times as many absences from school and work compared to those without the disorder. 6

Psychiatric comorbidity is common in patients with IBS; approximately 70% to 90% of individuals who seek treatment for IBS also show symptoms of a psychiatric disorder, ⁷ including panic disorder, generalized anxiety disorder, social phobia, posttraumatic stress disorder, and major depressive disorder. Conversely, individuals with IBS symptoms who do not seek treatment, an estimated 50% to 86% of the afflicted population, ¹ tend not to exhibit psychiatric symptomatology. ⁷

While the etiology of IBS remains unclear, there is considerable evidence of a pathophysiologic linkage between the brain and the enteric nervous system.8 Stress is known to exacerbate bowel symptoms in patients with IBS and healthy subjects, 9-11 and GI symptoms, such as nausea, abdominal distress, and weight gain/loss, frequently are observed in patients with mood and anxiety disorders, suggesting a common etiologic pathway between psychiatric and at least some GI disorders. 12 In particular, symptoms of IBS are reported to occur frequently in psychiatric patients. Masand et al. 13-15 observed IBS in 27% of individuals with major depression, ¹³ 59% of those with dysthymia, 14 and 58% of patients with double depression (defined as major depression plus dysthymia).¹⁵ Similarly, Tollefson et al. 16 reported that 37% of patients with generalized anxiety disorder met criteria for IBS, and several studies¹⁷⁻¹⁹ have reported a correlation between IBS and panic disorder. Additionally, Gupta et al.²⁰ observed IBS in 19% of patients with schizophrenia, and Masand and colleagues²¹ have reported that IBS occurs frequently among patients seeking treatment for alcohol abuse or dependence.

The frequent comorbidity of psychiatric illness and the absence of an identifiable organic cause of IBS raise the possibility that underlying mood or anxiety disorders may

Table 1. Rome 1 Diagnostic Criteria for Irritable Bowel Syndrome^a

At least 3 months of continuous or recurrent symptoms of:
Abdominal pain or discomfort that is
Relieved by defecation and/or
Associated with a change in frequency of stool and/or
Associated with a change in consistency of stool
Two or more of the following on at least 25% of occasions or days:
Altered stool frequency (> 3 bowel movements each day
or < 3 bowel movements each week)
Altered stool form (lumpy/hard or loose/watery stool)
Altered stool passage (straining, urgency, or feeling of
incomplete evacuation)
Passage of mucus
Bloating or feeling of abdominal distension

^aBased on Thompson et al.²⁵

be causally related to IBS and that antidepressant and antianxiety treatment thus may alleviate such symptoms. Moreover, there is some evidence that serotonin (5-HT) receptors, particularly 5-HT₃ and 5-HT₄, may mediate sensory and reflex responses to GI stimuli and play a role in emesis, diarrhea, eating behavior, abdominal pain, and GI sensorimotor reflexes.²² It has been suggested that the selective serotonin reuptake inhibitors (SSRIs), some of which may have some activity at the 5-HT₃ receptor,²³ may improve symptoms of IBS and depression in comorbid patients.²⁴ Hence, this pilot study was performed to evaluate whether treatment with the SSRI antidepressant citalopram improves IBS symptoms.

METHOD

Individuals aged 18 to 65 years experiencing GI symptoms for ≥ 2 days a week for > 6 months and with a diagnosis of IBS according to the Rome I criteria²⁵ (Table 1) were eligible for entry into the study. GI symptoms in study participants could not be attributable to lactose intolerance, nor could participants have a history or current diagnosis of heart disease, cardiac arrhythmias, glaucoma, urinary retention, pregnancy, alcoholism, or previous surgery that would interfere with the interpretation of symptoms (e.g., active thyroid disease, scleroderma, vasculitis, inflammatory bowel disease, ischemic bowel, GI bypass or resection, or malabsorption syndromes). Furthermore, female study participants were required to use a medically acceptable method of birth control throughout the study, and all participants were required to have access to a touch-tone telephone. Additional exclusion criteria included use of a monoamine oxidase inhibitor within the prior 2 weeks, active history of alcohol or substance abuse in the preceding 6 months, history of bipolar disorder or schizophrenia, and active suicidal or homicidal ideation or intent. The study was conducted from October 2000 to August 2001.

The institutional review board at each participating institution (outpatient psychiatric offices) approved the

study. All patients provided written informed consent and underwent a physical examination and laboratory evaluations that included complete blood count, blood chemistry analysis, fecal occult blood examination, and flexible sigmoidoscopy to support the diagnosis of IBS. At baseline, all patients were administered a Structured Clinical Interview for DSM-IV⁴¹ to determine whether comorbid psychiatric illness was present. Patient impressions of improvement were evaluated using the Clinical Global Impressions-Improvement (CGI-I)²⁶ scale during weekly visits. The CGI-I is rated from 1 (very much improved) to 7 (very much worse).

All IBS patients enrolled in the 12-week open-label study were treated initially with 20 mg/day of citalopram. After 4 weeks, the dose of citalopram could be increased to 40 mg/day in patients with a partial response to the initial dose.

Patients self-rated their symptom improvement using a telephone-based interactive voice response system. ^{27–29} All subjects were required to complete daily diary entries of their GI symptoms for a baseline week and for 12 weeks during treatment with study medications. Patients were instructed to call daily before bedtime, using a toll-free number. They entered a password and identification number and then recorded their diary entries in response to previously recorded questions (e.g., "Did you experience abdominal pain or discomfort today? If yes, press 1; if no, press 2.").

Relative changes from baseline in the severity of abdominal pain/discomfort and other IBS symptoms (constipation, diarrhea, incomplete emptying, and bloating/abdominal distension) were monitored clinically, using an ordinal scale rated from 1 to 9, with 1 being mild pain/discomfort and 9 being very severe pain/discomfort. Frequency of abdominal pain was evaluated on a 4-point ordinal scale (1 = pain or discomfort present only occasionally, 2 = pain or discomfort present less than half the time, 3 = pain or discomfort present more than half the day, and 4 = pain or discomfort almost all day).

Clinical response for dichotomous variables (i.e., symptoms of abdominal pain, constipation, diarrhea, incomplete emptying, and bloating) was defined prospectively as a $\geq 50\%$ decrease from baseline to last study week in the total or mean number of days in which the symptom was experienced as obtained from daily interactive voice response data. Clinical response for continuous variables (i.e., the severity and/or frequency of the symptoms and the general level of stress they caused) was defined as a \geq 50% reduction from baseline week to the last study week in the total or mean symptom severity or frequency scores. Remission of IBS symptoms was defined as a $\geq 70\%$ improvement from baseline to the end of the study period. The proportion of patients who experienced treatment response or remission of symptoms was assessed using the t test.

Table 2. Baseline Demographic and Clinical Characteristics of the Study Population (N = 15)

Characteristic	Value
Age, y	
Mean	41.13
Range	27-58
Gender (N)	
Male	4
Female	11
Duration of IBS, y	
Mean	8.32
Range	1.25-30.00
Lifetime history of psychiatric illness (N)	
Major depressive disorder	4
Panic disorder with agoraphobia	1
Social phobia	2
Posttraumatic stress disorder	1
Abbreviation: IBS = irritable bowel syndrome.	

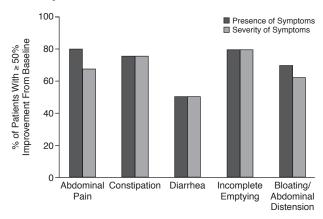
RESULTS

Fifteen patients (4 men and 11 women, mean age of 41.1 years) with IBS were enrolled in the study. Eight patients had a lifetime history of psychiatric disorders, including major depressive disorder (N = 4), panic disorder with agoraphobia (N = 1), social phobia (N = 2), and posttraumatic stress disorder (N = 1). Mean duration of IBS was 8.3 years, ranging from 15 months to 30 years (Table 2). Over the 12-week study, the mean dose of citalopram was 33.3 mg/day.

By study end, 12 (80%) of 15 subjects responded to treatment (defined as a $\geq 50\%$ decrease from baseline to last study week in the total or mean number of days in which the symptom was experienced) for the symptom of abdominal pain. In addition, 10 (67%) and 12 (80%) patients experienced a $\geq 50\%$ reduction in the severity and the frequency of abdominal pain, respectively. For constipation, 9 (75%) of 12 subjects reported a \geq 50% decrease in the presence of the symptom, and an equal number experienced a $\geq 50\%$ reduction in the severity of constipation. Of 6 subjects reporting diarrhea, 3 (50%) responded to treatment, and 3 experienced a $\geq 50\%$ reduction in the severity of diarrhea. Furthermore, 11 (79%) of 14 subjects reported a $\geq 50\%$ decrease in the presence of incomplete emptying, and an equal number experienced a $\geq 50\%$ reduction in the severity of that symptom. Nine (69%) of 13 subjects reported a $\geq 50\%$ decrease in the presence of bloating/abdominal distension, while 8 (62%) subjects experienced a $\geq 50\%$ reduction in the severity of that symptom (Figure 1).

Using the stringent criteria for remission ($\geq 70\%$ improvement from baseline), 8 (53%) of 15 subjects experienced remission of abdominal pain. The symptom of constipation was remitted in 8 (67%) of 12 subjects, diarrhea was remitted in 2 (33%) of 6 subjects, incomplete emptying was remitted in 9 (64%) of 14 subjects, and bloating/abdominal distention was remitted in 8 (62%) of

Figure 1. Response ($\geq 50\%$ improvement) of IBS Symptoms to Citalogram Treatment



Abbreviation: IBS = irritable bowel syndrome.

13 subjects (Figure 2). Response and remission scores for all symptoms are shown in Table 3.

After 12 weeks of citalopram treatment, symptoms were at least minimally improved relative to baseline for \geq 4 days during the last study week in 14 (93%) patients, as measured by CGI-I scores. Symptoms were very much or much improved for 12 (80%) of the subjects (6 [40%] and 6 [40%] patients, respectively) (Figure 3). Eight (53%) of the subjects had a dosage increase of the citalopram to 40 mg daily while the others remained on a dosage of 20 mg daily.

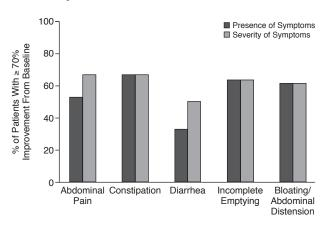
Citalopram was generally well tolerated by patients in the study. The most frequently reported side effects were asthenia, sedation, increased dream activity, reduced salivation, and constipation. No patient discontinued treatment because of adverse events.

DISCUSSION

Although the presence of psychiatric illness seems to influence how IBS is experienced and acted upon by the patient, the etiology and treatment of IBS remain controversial. Comorbidity of IBS with psychiatric disorders and other functional gastrointestinal disease is high, giving rise to multiple theories, including that IBS may result from a combination of psychological and physiologic factors. On the presence of psychological and physiologic factors.

Treatment of IBS with antidepressants seems to effect global improvements, although the evidence comes from a small number of trials and merits further inquiry. Among the few double-blind trials, Myren and colleagues^{31,32} more than 20 years ago reported that the tricyclic antidepressant trimipramine alleviated IBS-associated abdominal pain, nausea, sleeplessness, and depression. Clouse et al.³³ performed a retrospective review of 5 years of antidepressant therapy in 138 IBS patients and found that

Figure 2. Remission (≥ 70% improvement) of IBS Symptoms With Citalopram Treatment



Abbreviation: IBS = irritable bowel syndrome.

Table 3. Improvement in IBS Symptoms After 12 Weeks of Citalogram Treatment

	Baseline,	Response ^a		Remission ^c	
Symptom	N	N (%)	95% CI ^b	N (%)	95% CI ^b
Abdominal pain	15	12 (80)	52 to 96	8 (53)	27 to 79
Severity ^d		10 (67)	38 to 88	10 (67)	38 to 88
Frequency ^d		12 (80)	52 to 96	11 (73)	45 to 92
Constipation	12	9 (75)	43 to 95	8 (67)	35 to 90
Severity ^d		9 (75)	43 to 95	8 (67)	35 to 90
Diarrhea	6	3 (50)	12 to 88	2 (33)	4 to 78
Severity ^d		3 (50)	12 to 88	3 (50)	12 to 88
Incomplete emptying	14	11 (79)	49 to 95	9 (64)	35 to 87
Severity ^d		11 (79)	49 to 95	9 (64)	35 to 87
Bloating/abdominal	13	9 (69)	39 to 91	8 (62)	32 to 86
distension					
Severity ^d (stress)		8 (62)	32 to 86	6 (46)	32 to 86

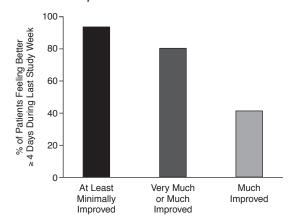
^aResponse was defined as ≥ 50% relative change from baseline to last study week in the total or mean number of days in which the symptom was experienced.

Abbreviation: IBS = irritable bowel syndrome.

improvement and complete remission in bowel symptoms occurred in 89% and 61% of patients, respectively, during therapy with tricyclic antidepressants and other antidepressants (e.g., trazodone, amoxapine). In this series of patients, the median antidepressant dose was lower than typically required to achieve antidepressant effects, and the presence or absence of psychiatric symptoms was not correlated with treatment response. More recently, the potential effectiveness of the SSRI paroxetine in the management of IBS symptoms has been evaluated in a pilot open-label study,³⁴ and anecdotal reports have suggested benefits with paroxetine,³⁵ fluvoxamine,³⁶ and mirtazapine.³⁷

In the present open-label study, we used Rome I criteria to diagnose IBS, plus a detailed medical workup that

Figure 3. Patients' Impressions of Improvement After 12 Weeks of Citalopram Treatment^a



^aImpressions of improvement were measured using the Clinical Global Impressions-Improvement scale.

included flexible sigmoidoscopy to exclude the presence of significant GI illness as the source of distress. Psychiatric diagnoses were made using a structured psychiatric interview, and depressive symptoms were monitored using the CGI-I scale to control for psychiatric illness as a confounding variable. A daily automated telephone interactive voice response system to collect patients' assessments of symptoms was used to minimize the recall biases associated with retrospective reports. In this setting, citalopram was found to be effective and well tolerated in easing abdominal pain, as well as constipation, diarrhea, the sensation of incomplete emptying, and bloating/abdominal distension, compared with baseline measures for these cardinal symptoms of IBS.

It remains unclear whether the mechanism by which citalopram led to improvements in IBS symptoms is separate from its antidepressant properties. In the study, 80% of subjects responded to treatment for abdominal pain, yet only 53% of patients in the study had a lifetime history of mood or anxiety disorders. Remission from abdominal pain was achieved by 53% of subjects, but not necessarily all those who attained remission had comorbid psychiatric illness. As the sample size was small in this pilot study, more information was not available. Thus, elucidation of the mechanism of action of citalopram in IBS will require further exploration.

Findings from this pilot study suggest that citalopram may be an effective treatment for abdominal pain and other symptoms associated with IBS.

This pilot study has several limitations, which include a small sample size (N = 15) and lack of a placebocontrolled design. Cautious interpretation is required given the inclusion in this study of patients both with and without psychiatric comorbidity. This study also did not collect data on other mood-altering drugs the patients

^bCI was calculated by using the exact binomial procedure.

^cRemission was defined as $\geq 70\%$ relative change from baseline.

^dRelative change in total score.

were taking or past treatment with an SSRI. This study by virtue of its small sample size is unable to provide information regarding a dose-related response of the IBS symptoms to a higher (40 mg/day) citalopram dosage. Additionally, 2 controlled trials, 1 using fluoxetine (N = 40) and the other using paroxetine (N = 38 paroxetine group; N = 43 placebo group), did not reveal the SSRIs to be remarkably effective in alleviating the symptoms of IBS. ^{38,39} At the time we designed and conducted this pilot study, fluoxetine and paroxetine studies in IBS were not published. As these preliminary results appear promising, larger placebo-controlled trials with adequate power are warranted to evaluate further the potential efficacy of SSRIs such as citalopram, or its active enantiomer, escitalopram, ⁴⁰ for the treatment of IBS.

Drug names: citalopram (Celexa and others), escitalopram (Lexapro), fluoxetine (Prozac, Symbyax, and others), mirtazapine (Remeron and others), paroxetine (Paxil, Pexeva, and others), trazodone (Desyrel and others), trimipramine (Surmontil).

REFERENCES

- Lynn RB, Friedman LS. Irritable bowel syndrome. N Engl J Med 1993;329:1940–1945
- Talley NJ, Zinsmeister AR, Van Dyke C, et al. Epidemiology of colonic symptoms and the irritable bowel syndrome. Gastroenterology 1991; 101:927–934
- Mitchell CM, Drossman DA. Survey of the AGA membership relating to patients with functional gastrointestinal disorders. Gastroenterology 1987;92:1282–1284
- 4. Norton N. Functional bowel disorders survey. Participate 1997;6:1-3
- Read NW, ed. The neurotic bowel: a paradigm for the irritable bowel syndrome. In: Read NW, ed. Irritable Bowel Syndrome, New Insights Into Pathophysiology. Oxford, UK: Blackwell Scientific Publications; 1991:3–4
- Drossman DA, Li Z, Andruzzi E, et al. US householder survey of functional gastrointestinal disorders: prevalence, sociodemography, and health impact. Dig Dis Sci 1993;38:1569–1580
- Drossman DA, McKee DC, Sandler RS, et al. Psychosocial factors in the irritable bowel syndrome: a multivariate study of patients and nonpatients with irritable bowel syndrome. Gastroenterology 1988;95:701–708
- Mayer EA. Emerging disease model for functional gastrointestinal disorders. Am J Med 1999;107:12S–19S
- Drossman DA, Sandler RS, McKee DC, et al. Bowel patterns among subjects not seeking health care: use of a questionnaire to identify a population with bowel dysfunction. Gastroenterology 1982;83:529–534
- Lydiard RB. Anxiety and the irritable bowel syndrome. Psychiatr Ann 1992;22:612–618
- Whitehead WE, Crowell MD, Robinson JC, et al. Effects of stressful life events on bowel symptoms: subjects with irritable bowel syndrome compared with subjects without bowel dysfunction. Gut 1992;33:825– 830
- Lydiard RB, Falsetti SA. Experience with anxiety and depression treatment studies: implications for designing irritable bowel syndrome clinical trials. Am J Med 1999;107:65S–73S
- Masand PS, Kaplan DS, Gupta S, et al. Major depression and irritable bowel syndrome: is there a relationship? J Clin Psychiatry 1995;56: 363–367
- Masand PS, Kaplan DS, Gupta S, et al. Irritable bowel syndrome and dysthymia: is there a relationship? Psychosomatics 1997;38:63–69
- Masand PS, Kaplan DS, Gupta S, et al. Relationship between irritable bowel syndrome (IBS) and double depression (dysthymia plus major depression). Depression 1995/1996;3:303–308

- Tollefson GD, Tollefson SL, Pederson M, et al. Comorbid irritable bowel syndrome in patients with generalized anxiety and major depression. Ann Clin Psychiatry 1991;3:215–222
- Lydiard RB, Laraia MT, Howell EF, et al. Can panic disorder present as irritable bowel syndrome? J Clin Psychiatry 1986;47:470–473
- Noyes R Jr, Cook B, Garvey M, et al. Reduction of gastrointestinal symptoms following treatment for panic disorder. Psychosomatics 1990;31:75–79
- Kaplan DS, Masand PS, Gupta S. The relationship of irritable bowel syndrome (IBS) and panic disorder. Ann Clin Psychiatry 1996;8:81–88
- Gupta S, Masand PS, Kaplan D, et al. The relationship between schizophrenia and irritable bowel syndrome (IBS). Schizophr Res 1997;23: 265–268
- Masand PS, Sousou AJ, Gupta S, et al. Irritable bowel syndrome (IBS) and alcohol abuse or dependence. Am J Drug Alcohol Abuse 1998;24: 513–521
- Read NW, Gwee KA. The importance of 5-hydroxytryptamine receptors in the gut. Pharmacol Ther 1994;62:159–173
- Lucchelli A, Santagostino-Barbone MG, Barbieri A, et al. The interaction of antidepressant drugs with central and peripheral (enteric) 5-HT3 and 5-HT4 receptors. Br J Pharmacol 1995;114:1017–1025
- Clouse RE. Antidepressants for functional gastrointestinal syndromes. Dig Dis Sci 1994;39:2352–2363
- Thompson WG, Creed F, Drossman DA, et al. Functional bowel disease and functional abdominal pain. Gastroenterol Int 1992;5:75–91
- Guy W. ECDEU Assessment Manual for Psychopharmacology. US Dept Health, Education, and Welfare publication (ADM) 76-338. Rockville, Md: National Institute of Mental Health; 1976:218–222
- Kobak KA, Greist JH, Jefferson JW, et al. Computerized assessment of depression and anxiety over the telephone using interactive voice response. MD Comput 1999;16:64–68
- Kobak KA, Taylor LH, Dottl SL, et al. A computer-administered telephone interview to identify mental disorders. JAMA 1997;278:905–910
- Mundt JC, Kobak KA, Taylor LV, et al. Administration of the Hamilton Depression Rating Scale using interactive voice response technology. MD Comput 1998;15:31–39
- Whitehead WE, Palsson O, Jones KR. Systematic review of the comorbidity of irritable bowel syndrome with other disorders: what are the causes and implications? Gastroenterology 2002;122:1140–1156
- Myren J, Groth H, Larssen SE, et al. The effect of trimipramine in patients with the irritable bowel syndrome: a double-blind study. Scand J Gastroenterol 1982;17:871–875
- Myren J, Lovland B, Larssen SE, et al. A double-blind study of the effect of trimipramine in patients with the irritable bowel syndrome. Scand J Gastroenterol 1984;19:835–843
- Clouse RE, Lustman PJ, Geisman RA, et al. Antidepressant therapy in 138 patients with irritable bowel syndrome: a five-year clinical experience. Aliment Pharmacol Ther 1994;8:409–416
- Masand PS, Gupta S, Schwartz TL, et al. Does a preexisting anxiety disorder predict response to paroxetine in irritable bowel syndrome? Psychosomatics 2002;43:451–455
- 35. Kirsch MA, Louie AK. Paroxetine and irritable bowel syndrome [case report]. Am J Psychiatry 2000;157:1523–1524
- Emmanuel NP, Lydiard RB, Crawford M. Treatment of irritable bowel syndrome with fluvoxamine [letter]. Am J Psychiatry 1997;154:711–712
- Thomas SG. Irritable bowel syndrome and mirtazapine [letter]. Am J Psychiatry 2000;157:1341–1342
- Kuiken SD, Tytgat GN, Boeckxstaens GE. The selective serotonin inhibitor fluoxetine does not change rectal sensitivity and symptoms in patients with irritable bowel syndrome: a double blind, randomized, placebocontrolled study. Clin Gastroenterol Hepatol 2003;1:219–228
- Tabas G, Beaves M, Wang J, et al. Paroxetine to treat irritable bowel syndrome not responding to high fiber diet: a double-blind, placebocontrolled trial. Am J Gastroenterol 2004;99:914–920
- Hyttel J, Bogeso KP, Perregaard J, et al. The pharmacologic effect of citalopram resides in the (S)-(+)-enantiomer. J Neural Transm Gen Sect 1992;88:157–160
- First MB, Spitzer RL, Gibbon M, et al. Structured Clinical Interview for DSM-IV Axis I Disorders, Clinician Version (SCID-CV). Washington, DC: American Psychiatric Press; 1996