The Effects of Clozapine on Cognitive Functioning in Schizophrenia

Susan R. McGurk, Ph.D.

Cognitive function may be markedly impaired in patients with schizophrenia; however, it has only recently been recognized as an important factor in determining patient outcome. Research has shown that improvements in cognitive functioning occur independently of improvements in positive or negative clinical symptoms, and whereas typical antipsychotics may improve clinical symptoms, they have little or no efficacy in improving cognitive dysfunction. However, there is evidence that the atypical antipsychotic clozapine may improve this core deficit of schizophrenia. This review summarizes 12 published studies that assessed the effect of clozapine on cognitive functioning. As a group, these studies suggest that psychomotor speed, verbal fluency, and verbal learning and memory may be improved by treatment with clozapine. Such cognitive improvements with clozapine treatment may offer an advantage to patients with schizophrenia by enhancing the possibility of better vocational functioning and quality of life. (J Clin Psychiatry 1999;60[suppl 12]:24–29)

ognitive functioning is impaired in most patients with schizophrenia, with many patients exhibiting marked deficits. The level of impairment seen in schizophrenia is more profound than in other psychiatric disorders that may also have associated psychotic symptoms, including bipolar disorder and depression. Patients with schizophrenia demonstrate significant dysfunction in a variety of cognitive processes including attention, executive functioning, verbal fluency, working memory, secondary verbal and spatial memory, and motor functioning. Although aspects of cognitive dysfunction can be detected in groups of children who later develop schizophrenia,² they are not usually evident in individual patients until the first episode of illness. However, at first episode, cognitive dysfunction is largely fully developed and remains stable in most patients,³ with modest to severe deterioration observed in some patients with severe chronic schizophrenia.^{4,5}

Evidence that impaired cognition may be of equal or greater importance than positive or negative symptoms in predicting poor functional outcome, such as chronic unemployment and impaired adaptive life skills, has led to increasing awareness of its importance.⁶ Nevertheless, there is no conclusive evidence of efficacy for typical anti-psychotics in improving cognitive function.⁷ This review explores the extent of cognitive dysfunction in schizophre-

nia and the implications for outcome in work status, and provides a critique of the clinical trials that have assessed the effect of the atypical antipsychotic clozapine on cognitive functioning in patients with schizophrenia.

THE EXTENT OF COGNITIVE IMPAIRMENT IN SCHIZOPHRENIA

Saykin et al. demonstrated the extent of cognitive dysfunction in schizophrenia by comparing patients with firstepisode schizophrenia (N = 37), chronic previously treated schizophrenia patients (N = 65), and healthy controls (N = 131) (Figure 1). The most significant cognitive deficits of schizophrenia were in attention, particularly focused sustained attention, and verbal and visuospatial memory. Verbal learning and memory accounted for most of the variance between patients and controls and was significantly impaired relative to the control group after controlling for all other functional measures. The magnitude of these deficits is not likely to be explained by a global worsening in cognitive capacity, because cross-sectional studies have demonstrated that in patients with schizophrenia, IQ is often only about 1 standard deviation below average.^{3,8} Additionally, Goldberg et al. demonstrated that 70% of schizophrenia patients in their sample obtained a relatively lower score on the Wechsler Memory Scale-Revised than on the Wechsler Adult Intelligence Scale-Revised (WAIS-R), suggesting a differential memory impairment in the majority of patients.9

Cognitive Dysfunction and Unemployment

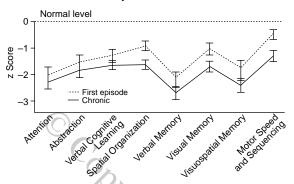
In addition to cognitive deficits, schizophrenic patients display long-term disability in a variety of outcomes, such as the ability to live independently in the community. The

From the Department of Psychiatry, Mount Sinai School of Medicine, New York, N.Y.

Presented at the meeting "Treatment-Resistant Schizophrenia and Beyond: Current Concepts and Future Prospects," July 8–9, 1998, London, U.K. This meeting was supported by an educational grant from Novartis Pharma AG.

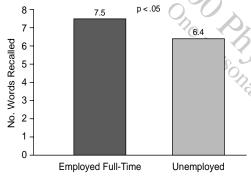
Reprint requests to: Susan R. McGurk, Ph.D., Department of Psychiatry, Mount Sinai School of Medicine, 1425 Madison Ave., Box 1230, New York, NY 10029.

Figure 1. Level of Cognitive Functioning of Normal Controls, First-Episode Schizophrenic Patients, and Those With Chronic Pretreated Schizophrenia^a



^aData from reference 1. Raw test scores were transformed to standard equivalents (z scores) using the means and standard deviations of the normal control subjects.

Figure 2. Verbal Learning and Memory Test Scores of Patients With Schizophrenia Employed Full-Time or Unemployed^a

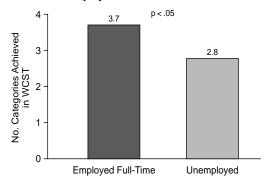


^aAdapted from reference 12, with permission.

most prominent disability is in vocational functioning. Up to 85% of schizophrenic patients are not engaged in competitive gainful employment. Even among patients who are considered to be "employed," many are working only part-time or in sheltered environments. In the United States, public assistance to unemployed (or "underemployed") patients accounts for a large part of the indirect costs associated with this disorder. Therefore, in addition to the human burden in quality of life, improvement of vocational functioning is a worthy goal for economic reasons.

Studies that have evaluated the relationship of cognitive dysfunction and unemployment in schizophrenic patients strongly suggest a link between specific areas of cognitive dysfunction and unemployment. ^{12–15} For example, 39 patients who had been employed full-time for at least 1 year performed significantly better on a range of cognitive tasks compared with 243 unemployed patients. ¹² There were no significant differences between the groups for age, age at illness onset, and illness chronicity. However, the unemployed group had significantly more positive symptoms as

Figure 3. Number of Categories Achieved in the Wisconsin Card Sorting Test of Patients With Schizophrenia Employed Full-Time or Unemployed^a



^aAdapted from reference 12, with permission.

measured by the Brief Psychiatric Rating Scale. Performance on verbal learning and memory (Figure 2) and the Wisconsin Card Sorting Test (WCST), a measure of executive functioning (Figure 3), effectively discriminated work status in these patients.

THE EFFECTS OF CLOZAPINE ON COGNITIVE FUNCTION

Several studies have demonstrated the lack of efficacy of typical antipsychotics for the cognitive impairments inherent in schizophrenia. However, atypical antipsychotics such as clozapine may improve this aspect of schizophrenia. To date, 12 published studies^{16–27} have addressed the effects of clozapine on cognitive functioning (Table 1). These studies differ widely in their methodology, such as the baseline medication, number of patients, treatmentresistant status of the patients, concomitant medication, and dose of clozapine. Baseline assessments occurred while patients were treated with a typical antipsychotic (9 studies) or while unmedicated during a washout period (2 studies). 17,19 The remaining study was of a crossover design with patients receiving either clozapine or risperidone at baseline.²¹ All of these studies were small, including between 13 and 36 patients, and 11 of the studies were of an open-label design; the study by Buchanan et al. was blinded with an open-label extension.¹⁸ Six of the studies included a comparison group of patients who received typical antipsychotics, risperidone, zotepine, or normal controls. The study patients were generally treatmentresistant (10 studies) and were administered an average dose of 350 mg/day of clozapine, although a wide range of doses were used (range, 150-600 mg/day). The average duration of the trials was 10 weeks, although some studies continued for several years (range, 6 weeks-3 years). The domains of cognitive function assessed in these studies included verbal fluency, attention/psychomotor speed, verbal learning and memory, executive functioning, verbal

Study Design,						
Study	Patient Population (no. patients entered)	Length, and Treatment	Cognitive Function Test	Significant Improvement?		
•		Open; 15 mo	Verbal fluency: category test	No		
Goldberg et al, 1993 ¹⁶	13 patients with schizophrenia, 1 patient with	(average); clozapine	Attention: WAIS-R digit symbol substitution test Verbal learning and memory: WMS-R paired associates	No No		
	schizoaffective	•	Executive function: WCST			
	disorder, 1 patient		categories	No		
	with psychosis		% perseveration	No		
			Category test Visual learning and memory: WMS-R	No Worsening		
		0 (,	· ·		
Hagger et al, \(\sime\) 1993 ¹⁷	36 treatment-resistant schizophrenic	Open; 6 mo; clozapine	Verbal fluency: controlled word association test Attention: WAIS-R digit symbol substitution test	Yes at 6 wk or 6 mo Yes		
1993	patients	Ciozapine	Verbal learning and memory: list learning, IR	Yes		
			list learning, DR	Yes		
	Dyrio,		Executive function: WCST			
			categories	Not at 6 wk or 6 mc		
			% perseveration	Not at 6 wk or 6 mc		
	70.7		Verbal working memory: auditory consonant trigrams	No		
Buchanan et al, 1994 ¹⁸	41 outpatients with partially responsive	Randomized, double-blind;	Verbal fluency: category fluency Executive function: WCST	Yes		
	schizophrenia	10 wk; clozapine	categories	Not at 10 wk		
		or haloperidol and	% perseveration	Not at 10 wk		
		following open,	Stroop color-word interference trial	Worsening at 12 mg		
		1 y with clozapine	Trails B Visual learning and memory: Mooney faces	Yes ^b Yes at 12 mo		
		20 10				
Lee et al,	47 patients with	Open, randomized;	Verbal fluency: controlled word association test	Yes at 6 wk and 6 m		
1994 ¹⁹	non-treatment-	1 y; clozapine	Attention: WAIS digit symbol substitution test	Yes		
	resistant schizophrenia	or typical neuroleptic	Verbal learning and memory: list learning, IR list learning, DR	Yes Yes		
	semzopinema	neuroteptie	Executive function: WISC-R mazes	Yes at 6 mo		
		4/	WCST			
			categories	No		
			% perseveration	Yes		
			Verbal working memory: auditory consonant trigrams	No		
Zahn et al,	25 chronic	Open; at least	Attention: reaction time	Yes		
1994 ²⁰	schizophrenic	6 wk; clozapine	1 0'x			
	patients	plus fluphenazine or placebo				
Daniel et al,	20 outpatients with	Randomized,	Attention: continuous performance test	No		
1996 ²¹	schizophrenia or schizoaffective	crossover; 12 wk; clozapine	Verbal learning and memory: WMS-R logical memory Executive function: WCST	No		
	disorder, stable on	or risperidone	categories	No		
	clozapine at the		WAIS-R similarities	Yes		
	time of screening		Visual learning and memory: Rey complex figure	No		
Grace et al,	31 patients with	Open; 3 y;	Verbal fluency: controlled word association test	Yes		
1996 ²²	treatment-resistant	clozapine and	Attention: WAIS-R digit symbol substitution test	Yes		
	schizophrenia	psychosocial	WAIS-R digit span	Yes		
		treatment	Verbal learning and memory: 5-word list, IR	No		
		program	5-word list, DR Executive function: Trails B	Yes Yes		
			Verbal working memory: WAIS-R digit span backwards	Yes		
			Visual learning and memory: complex figure test	Yes		
Hoff et al,	30 chronic, treatment-	Open; 12 wk;	Verbal fluency: controlled word association test	Yes		
1996 ²³	resistant inpatients	clozapine	Attention: digit symbol modalities	Yes		
	with schizophrenia	*	Verbal learning and memory: associative learning	No		
			California verbal learning	**		
			and memory test Executive function: WCST	Yes		
			categories	Worsening		
			perseverative errors	No		
			total errors	No		
			Visual learning and memory: Benton visual retention WMS-R visual	Worsening		

Study	Patient Population (no. patients entered)	Study Design, Length, and Treatment	Cognitive Function Test	Significant Improvement?
Fujii et al, 1997 ²⁴	22 treatment-resistant patients with schizophrenia	Open; 1 y; clozapine	Attention: WAIS-R digit symbol substitution test Executive function: Trails B WAIS-R similarities WCST categories perseverative errors WAIS-R picture arrangement	Yes No Yes Yes ^b Yes ^b No
Galletly et al, 1997 ²⁵	19 schizophrenic outpatients	Open; 6.5 mo (mean); clozapine	Verbal fluency: controlled word association test Attention: WAIS-R digit symbol substitution test Verbal learning and memory: list learning Verbal working memory: auditory consonant trigrams	Yes Yes Yes Yes
Meyer- Lindenberg et al, 1997 ²⁶	50 patients with treatment-resistant schizophrenia	Randomized, double- blind; 6 wk; clozapine or zotepine	Executive function: computer mazes	Yes
Lindenmayer et al, 1998 ²⁷	21 treatment-resistant patients	Open trial; 12 wk; clozapine or risperidone	Attention: WAIS-R digit symbol substitution test Verbal learning and memory: paragraph memory test Executive function: Trails B Stroop color-word Visual learning and memory: pattern memory test	No No Yes ^b No No

^aAbbreviations: DR = delayed recall; IR = immediate recall; Trails B = Trail-Making Test, part B; WAIS-R = Wechsler Adult Intelligence Scale-Revised; WCST = Wisconsin Card Sorting Test; WISC-R = Wechsler Intelligence Scale for Children-Revised; WMS-R = Wechsler Memory Scale-Revised.

^bTrend (p < .10).

working memory, and visual learning and memory. These intertrial differences need to be considered when comparing the results.

An additional complication in the evaluation of the effects of primary treatment on cognitive functioning is the use of concomitant medications. For example, anticholinergic drugs used in the treatment of parkinsonian side effects may affect cognitive functioning.²⁸ Overall, use of concomitant medication was minimal in these studies, except for one in which medications used in addition to clozapine included lithium, valproate, fluoxetine, clonazepam, lorazepam, and primidone.¹⁶

Verbal Fluency

Verbal fluency is the ability to generate words on command, for example, "Tell me all the words you can think of that begin with the letter g or all the animals you can name." Of $7^{16-19,22,23,25}$ studies evaluating this domain, $6^{17-19,22,23,25}$ found a significant improvement in verbal fluency with clozapine treatment. In some of the studies, verbal fluency improved substantially to within 1 standard deviation of baseline for the control group, such that the patients' performance was statistically indistinguishable from that of the controls.

Attention/Psychomotor Speed

Attention/psychomotor speed was also improved by clozapine treatment. Of 10^{16,17,19–25,27} evaluated studies, 7^{17,19,20,22–25} found a significant improvement following clozapine treatment. Eight^{16,17,19,22–25,27} of these studies used the digit symbol substitution test, a subset of the

WAIS-R. However, clozapine may have improved motor functioning, which is an important component of this test, rather than attentional ability itself. This would likely be a function of clozapine's low propensity to induce extrapyramidal symptoms. Further studies are required to resolve this issue. Again, in some of these studies, patient performance was normalized, becoming indistinguishable from control groups.

Verbal Learning and Memory

Verbal learning and memory is the ability to acquire and retain verbal information and, as has been described above, is important for success in the workplace. This cognitive domain was one of the areas of cognitive dysfunction that distinguished those patients who were employed full-time from those who were unemployed, as described earlier. Verbal learning and memory was assessed in $8^{16,17,19,21-23,25,27}$ of the studies, $5^{17,19,22,23,25}$ of which demonstrated improvements in immediate and/or delayed recall using list learning tests. However, the degree of improvement—approximately 0.5 standard deviation in some of the studies—was insufficient to normalize performance. Results of more complicated measures of verbal learning and memory, paragraph learning and paired associates, which were used in 216,27 studies, were not improved compared with performance at baseline.

Executive Functioning

Executive functioning was assessed in 7^{16–19,21,23,24} of the studies using the WCST. In the studies reviewed here, clozapine treatment showed little impact on the ability to

perform adequately on the WCST. Only 2^{21,24} of the 7 studies found significant improvements on the WCST following clozapine treatment. Clozapine had mixed results on other measures of executive functioning. Tests of executive functioning that showed an improvement following clozapine treatment tended to have a psychomotor component, such as the Trail-Making Test, part B and maze tests, that involves psychomotor speed. ^{18,19,22,26,27}

Verbal Working Memory

Verbal working memory, the ability to hold verbal information in the mind when it is no longer present in the environment, has only recently been assessed in schizophrenia. An example of verbal working memory is recall of a phone number over a short delay. Verbal working memory is thought to involve prefrontal cortical functioning, which has been shown to be impaired in many patients with schizophrenia. The effects of clozapine on this particular cognitive domain are equivocal. Of 417,19,22,25 studies that assessed verbal working memory, 222,25 found significant improvements following clozapine treatment. Both of these studies had a long treatment duration, 6 months to 3 years, suggesting that long-term treatment with clozapine is required to improve this domain. Hagger et al. also found a time-dependent effect of clozapine on this function with an impairment after 6 weeks' treatment, but a return to baseline levels after 6 months' treatment. 17 This illustrates an additional point to consider when analyzing these studies, that there may be time-dependent effects of clozapine treatment not only on clinical symptoms but also on cognitive functioning. Nevertheless, it remains unclear why there should be short-term impairment in a cognitive domain followed by a longer term return to baseline.

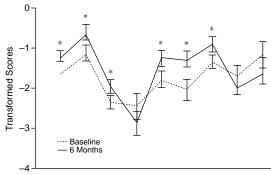
Visual Learning and Memory

Visual learning and memory is the ability to acquire and retain visually presented stimuli and is considered to be a form of nonverbal memory. Animal studies have demonstrated the importance of cholinergic transmission in this type of memory. Some studies have shown an impairment in visual learning and memory that has been attributed to the antimuscarinic activity of clozapine. Two 16,23 of the 6 16,18,21-23,27 studies reviewed here that assessed visual learning and memory found significant worsening, 2 18,22 found improvement, and the remaining 2 1,21 found no effect. This would suggest a lack of effect, either beneficial or deleterious, of clozapine on visual learning and memory.

Summary of Clozapine's Effects on Cognitive Functioning in Schizophrenia

The majority of studies that evaluated attention and verbal fluency found significant improvements with clozapine treatment, in some cases to the point that perfor-

Figure 4. The Effect of Clozapine on Cognitive Functioning of Patients With Treatment-Resistant Schizophrenia (N = 42)^a



Digs Word Catg Prim Vir Vdr Wisc Wcat Wcpp

^aData from reference 17. Abbreviations: Digs = digit symbol substitution, Word = phonological fluency, Catg = category fluency, Prim = verbal working memory, Vir = immediate recall, Vdr = delayed recall, Wisc = Wechsler Intelligence Scale for Children-Revised Maze test; Wcat = Wisconsin Card Sorting number of categories, Wcpp = Wisconsin Card Sorting percent perseverative errors. *p < .05.

mance was normalized. A limited beneficial effect was also demonstrated in verbal learning and memory and some measures of executive functioning. There was minimal or no effect of clozapine demonstrated in visual learning and memory and verbal working memory.

The study by Hagger et al. exemplifies the improvements demonstrated by these studies following clozapine treatment.¹⁷ After 6 months' treatment of refractory patients, improvements were observed in digit symbol substitution test, phonological and categorical measures of verbal fluency, immediate and delayed verbal memory, and the Wechsler Intelligence Scale for Children-Revised (WISC-R) Maze test (Figure 4). Primary memory or verbal working memory was significantly impaired after 6 weeks' treatment and impaired, but not significantly so, after 6 months' treatment. Clozapine had no effect on performance on the WCST.

Two of the 12 assessed studies failed to find a significant effect of clozapine on any cognitive test, ^{16,27} and a third study²¹ found a significant improvement in only 1 measure of executive functioning. Two of these studies included the frequent use of concomitant medication, suggesting that the interaction of these drugs with clozapine affected cognitive performance. ^{16,21} Furthermore, the study of Daniel et al. was a crossover design such that half of the patients had been treated with clozapine for an undetermined amount of time before they were again assessed on clozapine treatment. ²¹ However, if clozapine does improve cognitive functioning, improvement may have occurred before patients were assessed.

Although not discussed in detail above, improvements in cognitive performance in the studies reviewed were unrelated to improvements in either positive or negative clinical symptoms. The independent nature of improvements in cognitive functioning and clinical symptoms has been demonstrated for both novel and typical antipsychotics in patients with schizophrenia. For example, improvement in clinical symptoms may occur without improvement in cognitive symptoms and vice versa.

CONCLUSIONS

Although cognitive impairment may be the most rate-limiting factor for outcome in schizophrenia, 16 over 40 years of treatment with conventional antipsychotics have demonstrated little or no ability to improve this very important core aspect of schizophrenia. Clozapine was the first medication for schizophrenia with a demonstrated ability to improve cognitive functioning. Recent studies have demonstrated that clozapine may have efficacy, not only in improving clinical symptoms in treatment-resistant patients, but also in improving cognitive dysfunction in both treatment-resistant and treatment-responsive patients. Furthermore, clozapine improves cognitive functioning in those areas that are known to be important in determining the patient's ability to work. Indeed, some studies have suggested that clozapine may enhance a patient's ability to return to work.^{29,30} The improvement that clozapine treatment has on the quality of life of some patients with schizophrenia is well demonstrated, as is the accompanying reduction in hospitalization.31 However, the differential contributions to improved outcomes of enhancement in cognitive functioning, decreased psychopathology, and fewer extrapyramidal side effects produced by treatment with clozapine have yet to be determined. Nevertheless, the ability of clozapine to improve attention/psychomotor speed, verbal fluency, and verbal learning and memory may indicate a significant potential for improving vocational functioning, the ability to live independently, and benefits derived from psychiatric rehabilitation.

Drug names: clonazepam (Klonopin), clozapine (Clozaril, Leponex), haloperidol (Haldol and others), fluoxetine (Prozac), fluphenazine (Prolixin and others), lorazepam (Ativan and others), primidone (Mysoline), risperidone (Risperdal).

REFERENCES

- Saykin AJ, Shtasel DL, Gur RE, et al. Neuropsychological deficits in neuroleptic naive patients with first-episode schizophrenia. Arch Gen Psychiatry 1994;51:124–131
- Fish B. Neurobiologic antecedents of schizophrenia in children: evidence for an inherited, congenital neurointegrative defect. Arch Gen Psychiatry 1977;34:1297–1313
- Hoff AL, Riordan H, O'Donnell DW, et al. Neuropsychological functioning of first-episode schizophreniform patients. Am J Psychiatry 1992;149: 898–903
- Waddington JL, Youssef HA. Cognitive dysfunction in chronic schizophrenia followed prospectively over 10 years and its longitudinal relationship to the emergence of tardive dyskinesia. Psychol Med 1996;26:681–688
- Davidson M, Harvey P, Welsch KA, et al. Cognitive functioning in late-life schizophrenia: a comparison of elderly schizophrenic patients and patients

- with Alzheimer's disease. Am J Psychiatry 1996;153:1274-1279
- Green MF. What are the functional consequences of neurocognitive deficits in schizophrenia? Am J Psychiatry 1996;153:321–330
- Cassens G, Inglis AK, Appelbaum PS, et al. Neuroleptics: effects on neuropsychological function in chronic schizophrenic patients. Schizophr Bull 1990;16:477–499
- Gold JM, Harvey PD. Cognitive deficits in schizophrenia. Psychiatr Clin North Am 1993;16:295–312
- Goldberg TE, Torrey EF, Gold JM, et al. Learning and memory in monozygotic twins discordant for schizophrenia. Psychol Med 1993;23:71–85
- Mulkern VM, Manderscheid RW. Characteristics of community support program clients in 1980 and 1984. Hosp Community Psychiatry 1989;40: 165–172
- 11. Sevy S, Davidson M. The cost of cognitive impairment in schizophrenia. Schizophr Res 1995;17:1–3
- Meltzer HY, McGurk SR. The effect of clozapine, risperidone, and olanzapine on cognitive function in schizophrenia. Schizophr Bull. In press
- Goldman RS, Axelrod BN, Tandon R, et al. Neuropsychological prediction of treatment efficacy and one-year outcome in schizophrenia. Psychopathology 1993;26:122–126
- Lysaker P, Bell M, Beam-Goulet J. Wisconsin Card Sorting Test and work performance in schizophrenia. Psychiatry Res 1995;56:45–51
- Jaeger J, Douglas E. Neuropsychiatric rehabilitation for persistent mental illness. Psychiatr Q 1992;63:71–94
- Goldberg TE, Greenberg RD, Griffin SJ, et al. The effect of clozapine on cognition and psychiatric symptoms in patients with schizophrenia. Br J Psychiatry 1993;162:43–48
- Hagger C, Buckley P, Kenny JT, et al. Improvement in cognitive functions and psychiatric symptoms in treatment-refractory schizophrenic patients receiving clozapine. Biol Psychiatry 1993;34:702–712
- Buchanan RW, Holstein C, Breier A. The comparative efficacy and longterm effect of clozapine treatment on neuropsychological test performance. Biol Psychiatry 1994;36:717–725
- Lee MA, Thompson PA, Meltzer HY. Effects of clozapine on cognitive function in schizophrenia. J Clin Psychiatry 1994;55 (7, suppl B):82–87
- 20. Zahn TP, Pickar D, Haier RJ. Effects of clozapine, fluphenazine, and placebo on reaction time measures of attention and sensory dominance in schizophrenia. Schizophr Res 1994;13:133–144
- Daniel DG, Goldberg TE, Weinberger DR, et al. Different side effect profiles of risperidone and clozapine in 20 outpatients with schizophrenia or schizoaffective disorder: a pilot study. Am J Psychiatry 1996;153:417–419
- Grace J, Bellus SB, Raulin ML, et al. Long-term impact of clozapine and psychosocial treatment on psychiatric symptoms and cognitive functioning. Psychiatr Serv 1996;47:41–45
- Hoff AL, Faustman WO, Wieneke M, et al. The effects of clozapine on symptom reduction, neurocognitive function, and clinical management in treatment-refractory state hospital schizophrenic patients. Neuropsychopharmacology 1996;15:361–369
- Fujii DE, Ahmed I, Jokumsen M, et al. The effects of clozapine on cognitive functioning in treatment-resistant schizophrenic patients. J Neuropsychiatry Clin Neurosci 1997;9:240–245
- Galletly CA, Clark CR, McFarlane AC, et al. Relationships between changes in symptom ratings, neuropsychological test performance and quality of life in schizophrenic patients treated with clozapine. Psychiatry Res 1997;72:161–166
- Meyer-Lindenberg A, Gruppe H, Bauer U, et al. Improvement of cognitive functioning in schizophrenic patients receiving clozapine or zotepine: results from a double-blind study. Pharmacopsychiatry 1997;30:35–42
- Lindenmayer J-P, Iskander A, Park M, et al. Clinical and neurocognitive effects of clozapine and risperidone in treatment-refractory patients: a prospective study. J Clin Psychiatry 1998;59:521–527
- Spohn HE, Strauss ME. Relation of neuroleptic and anticholinergic medication to cognitive functions in schizophrenia. J Abnorm Psychol 1989;98: 367–380
- Lindström LH. Long-term clinical and social outcome studies in schizophrenia in relation to the cognitive and emotional side effects of antipsychotic drugs. Acta Psychiatr Scand 1994;89(suppl 380):74–76
- Meltzer HY. Cognitive and other nonconventional benefits of clozapine treatment. J Clin Psychiatry Monograph 1996;14(2):22–23
- Meltzer HY, Burnett S, Bastani B, et al. Effects of six months of clozapine treatment on the quality of life of chronic schizophrenic patients. Hosp Community Psychiatry 1990;41:892–897