# Evidence for S-Adenosyl-L-Methionine (SAM-e) for the Treatment of Major Depressive Disorder

George I. Papakostas, MD

Despite the increasingly large array of antidepressants available to treat major depressive disorder, patients continue to experience relatively modest response and remission rates. In addition, patients may experience adverse side effects from pharmacotherapy that not only hinder treatment compliance and adherence but, in some cases, may also contribute to increased disability, patient suffering, morbidity, and mortality. In order to enhance treatment efficacy and tolerability, patients and clinicians have become increasingly interested in nonpharmaceutical supplements for treating depression. One of the best-studied of these supplements is S-adenosyl-L-methionine (SAM-e), a naturally occurring molecule present in all living cells and a major methyl group donor in the human body. Controlled trials have found SAM-e to be more efficacious than placebo and equal in efficacy to the tricyclic antidepressants for treating major depressive disorder (MDD) when administered parenterally (either intravenously or intramuscularly). Less evidence supports the use of oral SAM-e, although some trials have demonstrated its efficacy as well. In addition, there is a paucity of evidence examining whether oral forms of SAM-e can be safe, well tolerated, and efficacious when used as adjunctive treatment for antidepressant nonresponders with MDD. Although preliminary data suggest SAM-e may be useful as an adjunctive therapy to antidepressants, controlled studies are needed to confirm or refute these preliminary findings.

(J Clin Psychiatry 2009;70[suppl 5]:18-22)

A ntidepressants have proven efficacy for treating patients with major depressive disorder (MDD). However, despite the growing armamentarium of antidepressants available, patients treated for MDD still experience relatively modest rates of remission, and, in some cases, a side effect burden that can contribute to poor treatment adherence, increased functional impairment (eg, sedation, cognitive side effects), and an increased sense of subjective suffering, as well as increased morbidity (eg, obesity) and mortality. In order to enhance the overall efficacy and tolerability of care,

Corresponding author: George I. Papakostas, MD, Massachusetts General Hospital, 15 Parkman St WACC #812, Boston, MA 01224 (gpapakostas@partners.org).

doi:10.4088/JCP.8157su1c.04

patients and clinicians have become increasingly interested in dietary supplements as either adjunctive or alternative treatments for MDD. One of the most-studied of these supplements is S-adenosyl-L-methionine (SAM-e), which was discovered in 1952. The role of SAM-e in human metabolism began to be studied in earnest in the 1970s, when more stable forms, including toluenesulfonate (tosylate), became available. SAM-e has been prescribed in Europe as an antidepressant since the late 1970s, and became available in the United States in 1999 as a dietary supplement with suggested, but not established, treatment applications for MDD, osteoarthritis, fibromyalgia, and liver disease.

SAM-e is a naturally occurring molecule present in all living human cells that plays an important role in cellular metabolism through the pathways of methylation, transulfuration, and aminopropylation.<sup>1</sup> SAM-e is derived in humans through a metabolic pathway called the one-carbon cycle after the intake of folic acid or folate through the diet (Figure 1).<sup>2,3</sup> Folate is metabolized by the enzyme methylenetetrahydrofolate reductase into 5-methyltetrahydrofolate (5-MTHF); 5-MTHF then joins with homocysteine under the action of the enzyme methionine synthase and forms methionine, which is then metabolized by methionine adenosyltransferase (Mat), along with vitamin B<sub>12</sub>, to form SAM-e.<sup>1</sup> Homocysteine is a byproduct of the one-carbon cycle; when homocysteine levels build up in human cells, this elevation serves to inhibit one-carbon cycle metabolism.

From the Department of Psychiatry, Harvard Medical School and Massachusetts General Hospital, Boston.

This article is derived from the planning teleconference series "The Use of Complementary and Alternative Medicines to Achieve Remission in Major Depressive Disorder," which was held in May 2009 and supported by an educational grant from Pamlab, LLC.

Lifetime financial disclosure as of July 14, 2009: Dr Papakostas has served as an advisor/consultant for AstraZeneca, Bristol-Myers Squibb, GlaxoSmithKline, Eli Lilly, Evotec, Inflabloc, Jazz, Shire, Titan, Otsuka, Pfizer, Pierre Fabre, Wyeth, and Pamlab; has received grant/research support from the National Institute of Mental Health, Pamlab, Pfizer, Forest, Precision Human Biolaboratories, and Bristol-Myers Squibb; and has received honoraria from AstraZeneca, Bristol-Myers Squibb, GlaxoSmithKline, Eli Lilly, Evotec, Inflabloc, Jazz, Shire, Otsuka, Pierre Fabre, Pfizer, Pamlab, Titan, Wyeth, and Lundbeck.

<sup>©</sup> Copyright 2009 Physicians Postgraduate Press, Inc.

#### FOR CLINICAL USE

- Clinical trials have shown S-adenosyl-L-methionine (SAM-e) to be superior to placebo and equivalent to tricyclic antidepressants in treating patients with major depressive disorder.
- SAM-e is generally well tolerated, with considerably fewer users reporting side effects than patients receiving tricyclic antidepressants.
- Preliminary data have shown SAM-e to be effective as an adjunct for treating antidepressant-resistant depression, but more controlled trials are needed, especially for oral administration.

# POTENTIAL ROLE OF SAM-e IN THE PATHOPHYSIOLOGY OF DEPRESSION

Studies have provided preliminary evidence for a potential role of SAM-e in the pathophysiology and treatment of depression. In 1988, Bottiglieri and colleagues<sup>4</sup> reported low serum SAM-e levels in patients with MDD, and, in a later study,<sup>5</sup> reported low SAM-e levels in the cerebrospinal fluid (CSF) of patients with MDD. Interestingly, the latter of these 2 studies also noted that CSF SAM-e levels increased in patients following administration of oral or intravenous SAM-e, suggesting that both oral and intravenous formulations are bioavailable.

Low serum folate concentrations have also been associated with an increased risk of depression in several studies,<sup>6-8</sup> lending indirect evidence in support of a potential role for low SAM-e levels in MDD, since folate is a natural precursor to SAM-e in human biosynthesis (see Figure 1). For instance, studies have found that folate deficiency in depressed patients correlates with low CSF metabolites of dopamine, norepinephrine, and serotonin.<sup>9</sup> In addition, elevated levels of homocysteine—indicating impaired methylation of homocysteine to methionine—have also been correlated with folic acid deficiencies.<sup>10</sup> In fact, several trials suggest that administration of elements of one-carbon cycle metabolism, including folic acid,<sup>11</sup> methylfolate,<sup>12</sup> and 5-MTHE,<sup>13</sup> may improve treatment outcomes for patients with MDD.

Several hypotheses have been proposed for the antidepressant mechanisms of SAM-e in the human body. SAM-e serves as the methyl group donor for a number of substrates, most notably for phospholipids, DNA, RNA, neurotransmitters, and proteins.<sup>1</sup> One hypothesis for the role of SAM-e in MDD is that, by methylating plasma phospholipids, SAM-e may alter the fluidity of the neuronal membrane, thereby affecting the function of proteins that transverse the membrane, including various monoamine receptors, monoamine transporters, and other elements of the second messenger system.<sup>2</sup> Alternatively, SAM-e may exert antidepressant effects via DNA methylation by influencing the transcription of DNA. An additional hypothesis focuses on methylation reactions dependent on SAM-e that are required in the synthesis of neurotransmitter monoamines, as shown in Figure 1.<sup>1</sup> An increase in SAM-e may result in increased synthesis of the neurotransmitters thought to be deficient in patients with MDD.

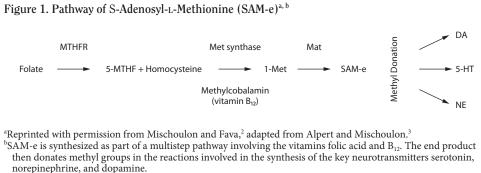
## EFFICACY AND TOLERABILITY OF SAM-e IN MDD

The antidepressant effects of SAM-e were first noted serendipitously in the early 1970s,<sup>14</sup> an observation that was soon followed by several open-label studies<sup>15</sup> of parenteral SAM-e for patients with MDD that showed promising, yet preliminary, results.<sup>16-21</sup> Multiple randomized, double-blind studies comparing the use of SAM-e versus placebo or tricyclic antidepressants in patients with MDD followed soon thereafter.

#### Controlled Studies of SAM-e as Monotherapy for MDD

**Parenteral SAM-e studies.** Five early studies<sup>22–26</sup> with 18 to 92 subjects compared the use of intravenous SAM-e, administered at doses ranging from 150 mg/d to 400 mg/d, to treatment with clomipramine, amitriptyline, or imipramine. These studies reported that SAM-e resulted in a reduction of depressive symptoms that was statistically and clinically comparable to that of the tricyclic antidepressants. More recently, Bell and colleagues<sup>27</sup> found that 400 mg/d of intravenous SAM-e resulted in clinical effects that were superior to those of imipramine following 2 weeks of treatment among 22 outpatients with MDD. Finally, in the largest study published to date (N = 295) comparing parenteral SAM-e with tricyclics, Delle Chiaie and colleagues<sup>28</sup> reported that 400 mg/d of intramuscular SAM-e was as effective as 150 mg/d of imipramine among outpatients with MDD.

Studies have also examined the use of parenteral SAM-e versus placebo in MDD. Five small studies<sup>19,26, 29–31</sup> (N  $\leq$  40) conducted between 1976 and 1988 reported intravenous (200–400 mg/d) or intramuscular (45–50 mg/d) SAM-e to be more effective than placebo in the treatment of MDD. In a separate study, although Carney and colleagues<sup>32</sup> reported 200 mg/d of intravenous SAM-e to be equivalent to placebo in antidepressant effect among patients with MDD overall, a significant treatment effect in favor of SAM-e versus placebo was reported among the subset of patients with endogenous depression ( $P \leq .05$ , N = 32). Finally, in the largest



Abbreviations: 5-HT = serotonin, 1-Met = methionine, DA = dopamine, Mat = methionine adenosyltransferase, Met synthase = methionine synthase, MTHF = methyltetrahydrofolate, MTHFR = methylenetetrahydrofolate reductase, NE = norepinephrine.

study published to date (N = 60) of parenteral SAM-e versus placebo, Caruso and Pietrogrande<sup>33</sup> demonstrated that 200 mg/d of intravenous SAM-e was superior to placebo as a treatment for outpatients with depression and comorbid rheumatoid arthritis.

**Oral SAM-e studies.** Taken together, the aforementioned studies suggest that SAM-e is more effective than placebo and equivalent in efficacy to the tricyclic antidepressants in the treatment of MDD, although the route of administration (ie, intravenous or intramuscular) considerably limits the clinical usefulness of these findings. The question then becomes, Is oral SAM-e an effective monotherapy for MDD?

Three randomized, double-blind trials have examined the use of oral SAM-e versus a tricyclic antidepressant for depression. Two small studies<sup>34,35</sup> (N  $\leq$  26) and a large study<sup>28</sup> (N = 281) all demonstrated that 1600 mg/d of oral SAM-e was equivalent to a tricyclic antidepressant in treating depression.

Three placebo-controlled studies have examined the use of oral SAM-e as monotherapy for depression. Two of these studies<sup>36,37</sup> demonstrated that the antidepressant effects of 1600 mg/d of oral SAM-e were superior to those of placebo among patients with MDD. However, the third study<sup>38</sup> showed the same dosage of SAM-e to be no more effective than placebo. This study noted that the particular oral preparation of SAM-e (1,4-butanedisulfonate) used was a relatively unstable formulation for clinical use (although probably suitable for laboratory use) and may have been responsible for the absence of a significant treatment effect in that study. In fact, shortly after the completion of that trial, the US Food and Drug Administration stopped clinical trials of 1,4-butanedisulfonate at US sites because of issues regarding the poor dissolution of the tablets.

*Meta-analysis.* A 2002 meta-analysis<sup>39</sup> was conducted of randomized, double-blind studies of intramuscular, intravenous, and oral SAM-e as monotherapy treatment for MDD. Comparing the pooled results of treatment with SAM-e to treatment with placebo for MDD, the meta-analysis found a statistically significant overall effect size of -0.65 (95%)

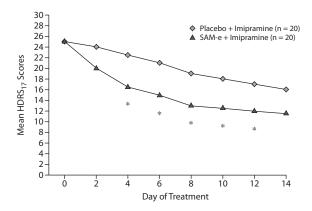
CI, -1.05 to -0.25) in favor of SAM-e over placebo, which translated to an improvement in Hamilton Depression Rating Scale<sup>40</sup> scores of almost 6 points. In comparing SAM-e to the tricyclic antidepressants, the meta-analysis found an effect size of 0.08 (95% CI, -0.17 to 0.32), indicating that treatment with SAM-e for MDD is approximately equivalent to treatment with tricyclic antidepressants.

# Controlled Studies on SAM-e as Adjunctive Therapy for MDD

The majority of studies focusing on the use of SAM-e examine whether or not it is an efficacious, safe, and welltolerated treatment when administered as monotherapy for MDD. However, given that the majority of clinicians prescribe antidepressants combined with some form of psychotherapy for MDD, of greater relevance to the field is whether SAM-e is an effective treatment when used adjunctively for patients with MDD. To date, only a single randomized, double-blind, placebo-controlled trial evaluating the use of SAM-e as an adjunctive therapy in MDD has been conducted. In this 2-week study, Berlanga and colleagues<sup>41</sup> assigned 40 antidepressant-naive patients to receive either a placebo injection or 200 mg/d of intramuscular SAM-e, while simultaneously receiving imipramine, which was titrated to 150 mg/d by the end of the first week. By day 4, patients receiving both SAM-e and imipramine had experienced a significant advantage in antidepressant effect versus the monotherapy group (P < .05); the advantage continued to be significant through day 12 of treatment, although not at day 14 (Figure 2). Thus, these preliminary results suggest that the use of SAM-e, when combined with antidepressants from the onset of therapy, may accelerate symptom improvement in MDD.

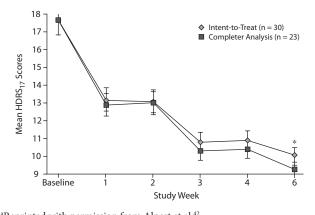
Alpert and colleagues<sup>42</sup> conducted an open-label trial to examine the efficacy of oral SAM-e as an adjunctive treatment for 30 outpatients with MDD who had not experienced significant symptom improvement following open-label treatment with either a selective serotonin reuptake inhibitor (SSRI) or venlafaxine. Patients received 400 mg bid of

Figure 2. Change in HDRS<sub>17</sub> Scores With Placebo or Parenteral SAM-e Augmentation of Imipramine for Patients With MDD<sup>a</sup>



<sup>a</sup>Reprinted with permission from Berlanga et al.<sup>41</sup> \*P<.05, SAM-e plus imipramine versus placebo plus imipramine. Abbreviations: HDRS<sub>17</sub>=17-item Hamilton Depression Rating Scale, MDD=major depressive disorder, SAM-e=S-adenosyl-L-methionine.

Figure 3. Change in Mean HDRS<sub>17</sub> Scores With Oral SAM-e Augmentation of an SSRI or Venlafaxine for Patients With Treatment-Resistant Depression<sup>a</sup>



<sup>a</sup>Reprinted with permission from Alpert et al.<sup>42</sup> \*P<.0001 vs baseline for both groups. Abbreviations: HDRS<sub>17</sub>=17-item Hamilton Depression Rating Scale,

SAM-e=S-adenosyl-L-methionine, SSRI = selective serotonin reuptake inhibitor.

the tosylate formulation of SAM-e for the first 2 weeks of the trial, followed by 800 mg bid for an additional 4 weeks. In the intent-to-treat analysis, 50% of the patients responded during the course of therapy, and 43% remitted, indicating that oral SAM-e as adjunctive therapy is a potentially useful clinical treatment strategy for antidepressant nonresponders with MDD. The decrease from baseline in depressive symptom severity reached significance by week 1 and remained significant through week 6 (P<.0001, Figure 3). Of note, patients experienced a significant decrease in homocysteine levels during the course of treatment, from 8.2 µmol/L to 7.8 µmol/L (P=.0029).

Table 1. Comparison of Adverse Events in 2 Studies of SAM-e	
Versus Imipramine for Major Depressive Disorder <sup>a</sup>	

	SAM-e, N (%)	Imipramine, N (%) (150 mg/d, oral)
Study 1 (1600 mg oral SAM-e)		
Total number of patients Patients with ≥ 1 adverse event Study drug-related adverse events	143 42 (29.4) 7 (4.9)	137 59 (43.1)* 28 (20.4)**
Study 2 (400 mg IM SAM-e)		
Total number of patients Patients with ≥ 1 adverse event Study drug-related adverse events	147 47 (32.0) 14 (9.5)	147 80 (54.4)** 49 (33.3)**
<sup>a</sup> Reprinted with permission from D *P=.017. **P=.001. Abbreviations: IM=intramuscular,		

#### Safety and Tolerability of SAM-e

Studies published to date suggest that SAM-e is generally well tolerated, with adverse effects such as gastrointestinal symptoms, dry mouth, headache, vertigo, insomnia, tachycardia, and restlessness.<sup>39</sup> In the largest trials of SAM-e monotherapy,<sup>28,43</sup> considerably fewer patients receiving either oral or intramuscular SAM-e reported side effects than patients receiving a tricyclic antidepressant (Table 1). However, psychiatric effects such as increased anxiety have been reported, as well as mania or hypomania in patients with bipolar depression.<sup>44</sup>

The most common side effects reported in the trial by Alpert and colleagues,<sup>42</sup> which examined SAM-e as an adjunctive treatment to an SSRI or venlafaxine, were gastrointestinal symptoms, including constipation, gastrointestinal upset, and diarrhea, and musculoskeletal side effects such as headaches, anxiety, irritability, fatigue, and sedation. No significant changes in weight or increases in the severity of sexual dysfunction occurred during the course of the trial.

### CONCLUSION

SAM-e, along with Hypericum perforatum (St John's wort) and omega-3 fatty acids, is one of the most-studied natural remedies for MDD. Ample evidence supports parenteral SAM-e as being superior to placebo and equivalent to the tricyclic antidepressants in efficacy as monotherapy for patients with depression. However, this finding is clinically limited by the route of administration, ie, intravenous or intramuscular. A smaller evidence base supports the use of oral SAM-e as monotherapy for MDD. The most widespread clinical use for SAM-e may be as an oral augmenting agent for treating antidepressant nonresponders with MDD. Unfortunately, only a single open-label study examining this usage has been published to date. Due to its relative safety, tolerability, and novel mechanism of action, SAM-e may have several advantages as a treatment for MDD, although additional controlled trials are needed to support its clinical relevance.

*Drug names:* clomipramine (Anafranil and others), imipramine (Tofranil and others), venlafaxine (Effexor and others).

*Disclosure of off-label usage:* The author has determined that, to the best of his knowledge, S-adenosyl-L-methionine is not approved by the US Food and Drug Administration for the treatment of major depressive disorder.

#### REFERENCES

- Bottiglieri T. S-Adenosyl-L-Methionine (SAMe): from the bench to the bedside—molecular basis of a pleiotrophic molecule. *Am J Clin Nutr.* 2002;76(5):1151S–1157S.
- Mischoulon D, Fava M. Role of S-adenosyl-L-methionine in the treatment of depression: a review of the evidence. Am J Clin Nutr. 2002;76(5):1158S-1161S.
- Alpert JE, Mischoulon D. One-carbon metabolism and the treatment of depression: roles of S-adenosyl methionine (SAMe) and folic acid. In: Mischoulon D, Rosenbaum J, eds. *Natural Medications for Psychiatric Disorders: Considering the Alternatives*. Philadelphia, PA: Lippincott Williams & Wilkins; 2002:43–67.
- 4. Bottiglieri T, Chary TK, Laundy M, et al. Transmethylation in depression. *Ala J Med Sci.* 1988;25(3):296–301.
- Bottiglieri T, Godfrey P, Flynn T, et al. Cerebrospinal fluid S-adenosylmethionine in depression and dementia: effects of treatment with parenteral and oral S-adenosylmethionine. J Neurol Neurosurg Psychiatry. 1990;53(12):1096–1098.
- Abou-Saleh MT, Coppen A. Serum and red blood cell folate in depression. Acta Psychiatr Scand. 1989;80(1):78–82.
- Carney MWP, Chary TKN, Laundy M, et al. Red cell folate concentrations in psychiatric patients. J Affect Disord. 1990;19(3):207–213.
- Ghadirian AM, Ananth J, Engelsmann F. Folic acid deficiency and depression. *Psychosomatics*. 1980;21(11):926–929.
- Bottiglieri T, Hyland K, Laundy M, et al. Folate deficiency, biopterin and monoamine metabolism in depression. *Psychol Med*.1992;22(4): 871–876.
- Bottiglieri T, Laundy M, Crellin R, et al. Homocysteine, folate, methylation, and monoamine metabolism in depression. *J Neurol Neurosurg Psychiatry*. 2000;69:228–232.
- Coppen A, Bailey J. Enhancement of the antidepressant action of fluoxetine by folic acid: a randomized, placebo controlled trial. *J Affect Disord*. 2000;60(2):121–130.
- Godfrey PSA, Toone BK, Carney MWP, et al. Enhancement of recovery from psychiatric illness by methylfolate. *Lancet.* 1990; 336(8712):392–395.
- Guaraldi GP, Fava M, Mazzi F, et al. An open trial of methyltetrahydrofolate in elderly depressed patients. *Ann Clin Psychiatry*. 1993;5(2):101–105.
- Pinzello A, Andreoli V. Le transmetilazioni SAM-dipendenti nelle sindromi depressive. Valutazione dell-effetto terapeutico della S-adenosilmetionina con la scala di Hamilton. *Quad Ter Sper* suppl Bioch Biol Sper. 1972; X/2:3–11.
- Fazio C, Andreoli V, Casacchia M, et al. Effetti terapeutici e meccanismo d'azione della S-adenosil-l-metionina (SAMe) nelle sindromi depressive. *Minerva Med.* 1973;64(29):1515–1529.
- Agnoli A, Fazio C, Andreoli V. Disturbi neuropsichiatrici e transmetilazioni. Effetti terapeutici della S adenosil-l-metionina. *Clin Ter.* 1975;75(6):567–579.
- Mantero M, Patorino P, Carolei A, et al. Controlled double-blind study (SAMe-imipramine) in depressive syndromes. *Minerva Med.* 1975;66(78):4098–4101.
- Andreoli V, Campedelli A, La Maffei F. s-Adenosil-l-metionina (SAMe) in geropsichiatria: uno studio clinico controllato "in aperto" nelle sindromi depressive. *Minerva Psichiatr.* 1978;25:172–180.
- Barberi A, Pusateri C. Sugli Effetti clinici della s-adenosil-l-metionina (SAMe) nelle sindromi depressive dell'eta' senile. *Minerva Psichiatr.* 1978;19:235–243.
- Salvadorini F, Galeone F, Saba P, et al. Evaluation of s-adenosylmethionine (SAMe) effectiveness on depression. *Curr Ther Res.* 1980;27:908–918.
- Carney MW, Martin R, Bottiglieri T, et al. Switch mechanism in affective illness and S-adenosylmethionine. *Lancet.* 1983;321(8328):820–821.

- Miccoli L, Porro V, Bertolino A. Comparison between the antidepressant activity of S-adenosylmethionine (SAMe) and that of some tricyclic drugs. *Acta Neurol (Napoli)*. 1978;33(3):243–255.
- Scarzella R, Appiotta A. Confronto clinico in doppio cieco della SAMe versus clorimipramina nelle sindromi depressive. *Rivista Sperimentale Di Feniatria*. 1978;102:359–365.
- Monaco P, Quattrocchi F. Study of the antidepressive effects of a biological transmethylating agent (S-adenosyl-methionine or SAM). *Riv Neurol.* 1979;49(6):417–439.
- Küfferle B, Grünberger J. Early clinical double-blind study with S-adenosyl-L-methionine: a new potential antidepressant. *Adv Biochem Psychopharmacol.* 1982;32:175–180.
- Janicak PG, Linpinski J, Davis JM, et al. S-adenosylmethionine in depression. A literature review and preliminary report. *Ala J Med Sci.* 1988;25(3):306–313.
- Bell KM, Pion L, Bunney WE Jr, et al. S-adenosylmethionine treatment of depression: a controlled clinical trial. *Am J Psychiatry*. 1988;145(9):1110–1114.
- Delle Chiaie R, Pancheri P, Scapicchio P. Efficacy and tolerability of oral and intramuscular S-adenosyl-L-methionine 1,4-butanedisulfonate (SAMe) in the treatment of major depression: comparison with imipramine in 2 multicenter studies. *Am J Clin Nutr.* 2002;76(5):1172S–1176S.
- Agnoli A, Andreoli V, Casacchi M. Effect of s-adenosyl-l-methionine (SAMe) upon depressive symptoms. J Psychiatr Res. 1976;13(1):43–54.
- Muscettola G, Galzenati M, Balbi A. SAMe versus placebo: a double blind comparison in major depressive disorders. *Adv Biochem Psychopharmacol.* 1982;32:151–156.
- De Leo D. S-adenosylmethionine as an antidepressant. Curr Ther Research. 1987;41(6):865–870.
- Carney MW, Edeh J, Bottiglieri T, et al. Affective illness and S-adenosyl methionine: a preliminary report. *Clin Neuropharmacol.* 1986;9(4):379–385.
- Caruso I, Pietrogrande V. Italian double-blind multicenter study comparing S-adenosylmethionine, naproxen, and placebo in the treatment of degenerative joint disease. *Am J Med.* 1987;83(5A):66–71.
- De Vanna M, Rigamonti R. Oral S-adenosyl-L-methionine in depression. Curr Ther Res. 1992;52(3):478–485.
- Bell KM, Potkin SG, Carreon D, et al. S-adenosylmethionine blood levels in major depression: changes with drug treatment. *Acta Neurol Scand*. 1994;89(S154):15–18.
- Salmaggi P, Bressa GM, Nicchia G, et al. Double-blind, placebocontrolled study of S-adenosyl-L-methionine in depressed postmenopausal women. *Psychother Psychosom.* 1993;59(1):34–40.
- Kagan BL, Sultzer DL, Rosenlicht N, et al. Oral S-adenosylmethionine in depression: a randomized, double-blind, placebo-controlled trial. *Am J Psychiatry*. 1990;147(5):591–595.
- Fava M, Rosenbaum JF, Birnbaum R, et al. The thyrotropin response to thyrotropin-releasing hormone as a predictor of response to treatment in depressed outpatients. *Acta Psychiatr Scand.* 1992;86(1):42–45.
- Hardy M, Coulter I, Morton SC, et al. S-adenosyl-L-methionine for treatment of depression, osteoarthritis, and liver disease. *Evidence Report/Technology Assessment Number 64. AHRQ Publication No. 02-E034.* Prepared by Southern California Evidence-based Practice Center under Contract No. 290-97-0001. Rockville, MD: Agency for Healthcare Research and Quality: 2002. http://www.ncbi.nlm.nih.gov/books/ bv.fcgi?rid=hstat1a.section.2161. Accessed July 22, 2009.
- Hamilton M. A rating scale for depression. J Neurol Neurosurg Psychiatry. 1960;23:56–62.
- Berlanga C, Ortega-Soto HA, Ontiveros M, et al. Efficacy of S-adenosyl-L-methionine in speeding the onset of action of imipramine. *Psychiatry Res.* 1992;44(3):257–262.
- 42. Alpert JE, Papakostas G, Mischoulon D, et al. S-adenosyl-L-methionine (SAMe) as an adjunct for resistant major depressive disorder: an open trial following partial or nonresponse to selective serotonin reuptake inhibitors or venlafaxine. J Clin Psychopharmacol. 2004;24(6):661–664.
- 43. Pancheri P, Scapicchio P, Chiaie RD. A double-blind, randomized parallel-group, efficacy and safety study of intramuscular S-adenosyl-L-methionine 1,4-butanedisulphonate (SAMe) versus imipramine in patients with major depressive disorder. *Int J Neuropsychopharmacol.* 2002;5(4):287–294.
- 44. Carney MW, Chary TK, Bottiglieri T, et al. The switch mechanism and the bipolar/unipolar dichotomy. *Br J Psychiatry*. 1989;154:48–51.