Irritable Bowel Syndrome, Anxiety, and Depression: What Are the Links?

R. Bruce Lydiard, M.D., Ph.D.

Irritable bowel syndrome (IBS) is a common and potentially disabling functional gastrointestinal disorder characterized by abdominal pain and altered bowel patterns. A significant amount of clinical and research data suggest the importance of the brain-gut interaction in IBS. This review examines the observed high prevalence of psychiatric disorders in patients with IBS. The published literature indicates that fewer than half of individuals with IBS seek treatment for it. Of those who do, 50% to 90% have psychiatric disorders, including panic disorder, generalized anxiety disorder, social phobia, posttraumatic stress disorder, and major depression, while those who do not seek treatment tend to be psychologically normal. Both physiologic and psychosocial variables appear to play important roles in the development and maintenance of IBS. Recent information suggests that the association of IBS and psychiatric disorders may be more fundamental than was previously believed. A brain-gut model for IBS is presented, and the role of traumatic stress and corticotropin-releasing factor as modulators of the brain-gut loop is discussed. Finally, the rationale for the use of psychotropic agents in the treatment of IBS with or without psychiatric symptoms is presented.

(J Clin Psychiatry 2001;62[suppl 8]:38-45)

rritable bowel syndrome (IBS) is a common, potentially disabling functional bowel disorder with an estimated prevalence of 8% to 17% in the general population.¹⁻⁴ The diagnostic criteria for IBS have recently been modified.^{5,6} The key features include continuous or recurrent abdominal pain or discomfort associated with a change of bowel frequency or consistency and usual relief with defecation in the absence of physical or laboratory abnormalities indicative of an organic etiology. Other symptoms are used as additional descriptors (Table 1).

In both clinical and population-based samples, women are twice as frequently affected as men.⁶⁻⁹ The onset of IBS is most often in the younger age group (15–34 years) but can occur earlier or in late life. ¹⁰ The course of the illness is typically chronic, with intermittent exacerbation by stress.⁷⁻⁹ Symptom severity of IBS varies within and between individuals, and can range from mild to incapacitating.^{2,10} The majority of individuals who seek treatment for their IBS symptoms exhibit significant IBS-related emotional distress and functional impairment.^{9,10} IBS has been

estimated to rank second only to the common cold as a cause for work absenteeism.¹¹ The economic burden of IBS in the United States is estimated at approximately \$8 billion per year.¹²

PSYCHIATRIC DISORDERS AND IBS

Clinical Samples

Fewer than half of individuals who meet diagnostic criteria for IBS seek treatment for it. 9,13-15 The bulk of the published literature indicates that individuals seeking treatment for IBS have high levels of neuroticism or other abnormal psychological traits, exhibit more illness behavior, use ineffective coping styles, consume more health services, and have an increased prevalence of psychiatric disorders and sexual and physical abuse than individuals with IBS symptoms who do not become patients. 9,13,16 Theoretical explanations for the high prevalence of psychiatric disorders in IBS patient samples and methods used for assessment of psychological/psychiatric abnormalities in IBS patients have varied widely. The most commonly observed psychiatric disorders found in IBS patients are major depression, panic disorder, social phobia, generalized anxiety disorder, posttraumatic stress disorder, and somatization disorder (Table 2).17-33 Some evidence suggests that anxiety may be more prominent early in the course of IBS, whereas depression is more common in patients suffering from chronic IBS symptoms.²¹ Conversely, psychiatric patients with anxiety and mood disorders have a significantly increased prevalence of IBS. 34-37 Panic disorder and IBS coexist frequently in both psychiatric and IBS patient

From the Mood and Anxiety Program, Medical University of South Carolina, Charleston.

The International Consensus Group on Depression and Anxiety held the meeting "Focus on Depression and Anxiety Disorders in General Medicine," October 7–8, 1999, in Funchal, Madeira. The Consensus Meeting was supported by an unrestricted educational grant from SmithKline Beecham Pharmaceuticals.

Reprint requests to: R. Bruce Lydiard, M.D., Ph.D., Mood and Anxiety Program, Medical University of South Carolina, 67 President St., P.O.B. 250861, Charleston, SC 29425.

Table 1. Diagnostic Criteria for Irritable Bowel Syndrome (IBS) ^a					
Rome I IBS Criteria ⁴	Rome II IBS Criteria ⁵				
Continuous or recurrent symptoms of abdominal pain	Twelve weeks or more in the past year of abdominal discomfort or				
that have one or more of the following features:	pain that has 2 of the following features:				
Relieved with defecation	Relieved with defecation				
Associated with a change in frequency of stool	Onset associated with a change in frequency of stool				
Associated with a change in consistency of stool	Onset associated with a change in consistency of stool				
Two or more of the following features present on	Supportive symptoms of IBS (not diagnostic criteria)				
at least 25% of occasions or days:	if present on at least 25% of occasions or days:				
Abnormal stool frequency	Abnormal stool frequency				
(> 3 bowel movements per day or < 3 per week)	(> 3 bowel movements per day or < 3 per week)				
Abnormal stool form (lumpy/hard or loose/watery stool)	Abnormal stool form (lumpy/hard or loose/watery stool)				
Abnormal stool passage (straining, urgency, or	Abnormal stool passage (straining, urgency, or				
feeling of incomplete evacuation)	feeling of incomplete evacuation)				

^aBased on Drossman et al.⁴ and Drossman.⁵

Bloating or feeling of abdominal distension

Passage of mucus

Table 2. Percentage of Treatment-Seeking Irritable Bowel Syndrome Patients With Current DSM-III-R or DSM-IV Psychiatric Disorders^a

	Psychiatric Disorder							
	Patients			Panic		Social	Somatization	
Study	(N)	MDE	Dysthymia	Disorder	GAD	Phobia	Disorder	
Blewett	63	17	5	16	5	N/A	N/A	
et af					1		97	
Irwin	50	18	N/A	18	4	10	N/A	
et al ²						Ch		
Walker	71	15	39	28	58	N/A	17 ^b	
et all							0.10	
Lydiard	36	23	9	26	26	26	(12)	
et af							· C	
Walker	19	21	N/A	7	11	11	32°	
et af							~	
Blanchard	1 44	6	4	0	88	7	1	
et alf								

^aAbbreviations: GAD = generalized anxiety disorder, MDE = major depressive episode, N/A = not available. Total percentage may exceed 100%, since some patients have > 1 disorder.

samples. ^{26,28,38,39} In individuals with both psychiatric disorders and IBS, psychiatric disorders are more likely to precede or begin at about the same time as IBS. ^{25,28}

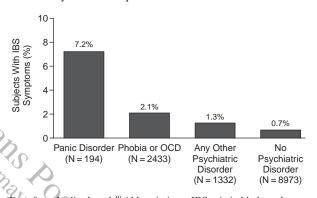
Nonclinical Samples

Assessment of the overlap of psychiatric disorders and IBS in a community-based, nonclinical sample avoids the potential bias of subjects' self-selection due to psychiatric disorders or neuroticism. My colleagues and I assessed the prevalence of medically unexplained gastrointestinal (GI) symptoms in a large epidemiologic sample (N = 13,537) of individuals surveyed as part of the National Institute of Mental Health Epidemiologic Catchment Area (ECA) study. The aim of this post hoc analysis was to examine the potential association of panic disorder with medically unexplained GI symptoms included in the somatization disorder diagnostic module of the structured psychiatric interview that was used in the ECA survey. An "IBS-like" cluster of GI symptoms (abdominal pain, diarrhea or con-

Figure 1. The Co-Occurrence of Psychiatric Disorders and Unexplained Gastrointestinal Symptoms in a Community-Based Sample^a

Bloating or feeling of abdominal distension

Passage of mucus



^aData from Lydiard et al. ⁴⁰ Abbreviations: IBS = irritable bowel syndrome, OCD = obsessive-compulsive disorder.

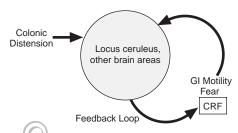
stipation, and abdominal bloating) was used as a basis for identifying individuals with GI symptoms that were most similar to IBS.

Respondents with panic disorder (N = 194) were significantly more likely to endorse the IBS-like cluster of GI symptoms than were the remainder of the sample (N = 13,163), followed by respondents with other anxiety disorders, but not panic disorder (N = 2433), and then by those with other psychiatric disorders, excluding anxiety (N = 1332). IBS-like symptoms were least common among those with no psychiatric disorder (N = 8973) (Figure 1). Walker et al.41 had previously reported very similar findings from an analysis of the same data set. The populationbased methods used and the size of our sample distinguish it from previously published studies9,13 of nonclinical samples. Our results support the hypothesis that the high coprevalence of psychiatric disorders and IBS may not necessarily represent self-selection due to psychiatric disorders. However, an important weakness of our study was that the GI symptoms were assessed in a structured psychiatric interview that was not designed to diagnose IBS.

^bExcludes gastrointestinal symptoms.

^cLifetime, not current.

Figure 2. Brain-Gut Loop Model for Irritable Bowel Syndrome $^{\rm a}$



^aAbbreviations: CRF = corticotropin-releasing factor, GI = gastrointestinal.

My colleagues and I subsequently conducted a prospective U.S. community survey sample (N = 3911) that included validated diagnostic tools for both functional GI and psychiatric disorders. Preliminary results indicate that lifetime psychiatric disorders are significantly more common in individuals meeting diagnostic criteria⁴ for IBS (63%) than in those without IBS (24.8%) (p < .00001); IBS sufferers were more likely to have more than 1 psychiatric diagnosis than those without IBS (p < .00001). The prevalence and types of psychiatric disorders detected were nearly identical in those respondents with IBS who had received treatment for IBS and those who had not, while both IBS groups were markedly different from those without IBS. 42 This community survey provides empirical support of the association of IBS and psychiatric disorder, which appears to be independent of treatment-seeking status.

SEXUAL AND PHYSICAL ABUSE AND IBS

Drossman and colleagues⁴³ studied the prevalence of sexual and physical abuse in 206 women attending a GI specialty clinic for GI complaints. They reported that women with functional GI disorders reported substantial previous physical and sexual abuse at a significantly higher rate than women with comparably severe GI illness of organic etiology. Walker and colleagues⁴⁴ reported a similarly high rate of sexual abuse in patients with IBS (55%) compared with those with inflammatory bowel disease of similar severity (5%). In that study, IBS patients also had more psychiatric disorders and unexplained physical symptoms (non-GI) than inflammatory bowel disease patients.

Several other groups have confirmed rates of sexual and physical abuse in IBS patient samples attending health maintenance organizations, family practice clinics, or other tertiary care facilities ranging from 40% to over 60%, 32,45-47 and a community sample of IBS sufferers yielded a rate of 22% of subjects with significant prior abuse. 48 In a review of the association of traumatic stress and IBS, Stam et al. 49 concluded that "trauma might play a role in the etiology or perception of IBS," and further

noted that functional GI disorders "are a common occurrence in patients with posttraumatic stress disorder." Previous sexual or physical abuse is associated with increased undiagnosed symptomatic pain complaints, health care utilization and cost, functional impairment, and poor treatment outcome. 43,50–57 It should be noted that not all investigators have concluded that abuse increases the likelihood of physician visits. Talley et al. 48 reported a 22% endorsement rate of prior physical and sexual abuse in an Australian community sample of IBS sufferers. However, increased health care utilization was not predicted by abuse but by the severity of abdominal pain, suggesting that the role of victimization requires further investigation in IBS.

"BIG BRAIN" AND "LITTLE BRAIN"

The enteric nervous system (ENS) has been called the "little brain," at least in part because central nervous system (CNS) and ENS neurons share a common embryonic neural crest origin.⁵⁸⁻⁶⁰ Like the CNS, the ENS contains many interneurons, a myenteric-blood barrier (analogous to the blood-brain barrier), and glia (vs. Schwann cells usually found on peripheral nerves); exhibits adaptive neuronal plasticity; and contains similar types of neuro-transmitters and neuropeptides.⁶⁰

Several brain nuclei that modulate normal GI function also coordinate emotional, physiologic, and fear-conditioning reactions to perceived danger as components of the innate "fear circuit." Dysregulation of homeostatic intermodulation of these limbic and paralimbic nuclei is believed to play a prominent role in the etiology of pathologic anxiety states such as panic disorder and posttraumatic stress disorder. Relevant brain structures include the locus ceruleus (LC), amygdala, parabrachial nucleus, nucleus tractus solitarius, periaqueductal gray paraventricular nucleus of the hypothalamus dorsal motor nucleus, and, possibly, Barrington's nucleus. Beveral of the nuclei in the fear-circuit pathway receive rich afferent input from the gut.

One of the best-characterized brain-gut pathways is a vagal afferent pathway from the distal colon to the nucleus LC.75,77 Experimentally induced colonic distension increases the firing rate of the LC, which, in turn, mediates increases in sympathetic outflow and CNS arousal.⁶² A cycle between the brain and the gut has been proposed as a model for IBS (Figure 2). In this model, individuals with increased CNS arousal could experience GI distress and increased GI motility via CNS-mediated sympathetic outflow. Afferent input via the ENS back to the LC might potentially create an uncontrolled positive-feedback cycle of GI distress and CNS arousal. The model is also consistent with the theory that GI symptoms (cramping, pain) cause CNS arousal via the afferent input to the LC (and probably other important brain areas). Thus, pathologic events in either the CNS, the ENS, or both could initiate the hypothesized uncontrolled positive-feedback cycle.

Normalization of hyperreactivity of the LC, amygdala, and other discrete brain areas to afferent input is one of the proposed mechanisms of action of anxiolytics and antidepressants in reducing arousal associated with anxiety and mood disorders. 34,35,78,79 The limited literature regarding the use of psychopharmacologic agents in IBS suggests that a substantial percentage of IBS patients, even those with no apparent psychiatric disorder, derive benefits from treatment. 42 Also consistent with this model is the emerging evidence that cognitive-behavioral therapy, which includes self-monitoring techniques aimed at reducing hyperreactivity to visceral and emotional stimuli, has beneficial effects as a treatment for IBS. 80,81

CORTICOTROPIN-RELEASING FACTOR: A NEUROBIOLOGICAL LINK?

Corticotropin-releasing factor (CRF), a neuropeptide with potent anxiogenic properties, serves a primary role in mediating arousal and in activating the hypothalamicpituitary-adrenal axis during stress. CRF appears to play an active role in the homeostatic interregulation of the fear circuit and in mediating brain-gut interactions. The amygdala is densely innervated by CRF neurons, which exert excitatory influences on various fear-circuit brain nuclei, including the LC,62,65 which is sensitive to experimental CRF administration.^{71,82} Stress-induced GI motility is mediated by both CNS and peripheral CRF effects. 72,83-85 For example, during a "fight-or-flight" response, the delay in gastric emptying and increased distal colonic motility is mediated via 2 distinct CRF-receptor subtypes.84 Individuals with anxiety disorders, depression, and stressrelated disorders may exhibit autonomic arousal, GI distress, or misinterpretation of visceral stimuli, 28,85-90 all of which are commonly observed in patients with IBS.42 Gender differences in the regulation of CRF theoretically could confer an increased risk for developing both psychiatric and functional GI disorders.⁹¹ For example, there is evidence that the reactivity of the hypothalamic-pituitaryadrenal axis to experimental stress is greater and lasts longer in women than in men; these observations may be related to the documented effects of estrogen on the CRF system.91

Finally, CRF may play a role in pain perception in IBS. The analgesic effect of CRF in acute inflammatory paradigms has been well described, and the available evidence suggests that CRF may also have a significant role in chronic pain syndromes associated with hypothalamic-pituitary-adrenal axis abnormalities. Like the CNS, ENS neurons can be permanently sensitized to various stimuli by either stress or noxious stimulation. For example, both animals and humans exhibit increasing sensitivity to repetitive, noxious, chemical, or mechanical stimuli to the gut. This increased sensitivity persists over time. Plays patients

have a lower threshold for abdominal discomfort or pain during experimental distension of the lower colon; the discomfort or pain becomes more exaggerated with repeated colonic distension. 95,97-101 Amplification of visceral sensations due to sensitization of gut nociceptors may explain some clinical observations in IBS. IBS patients who are victims of repeated traumatic stimulation associated with sexual abuse could experience amplification of visceral sensations via trauma-related sensitization of peripheral nociceptors. 94,98,100,101 Consistent with this hypothesis is the observation of unexplained pelvic complaints associated with IBS. Chronic pelvic pain and painful intercourse often co-occur with IBS. 55,102,103 Unexplained pelvic pain symptoms are more frequently reported by women with IBS who have histories of childhood sexual abuse than those without abuse histories. 102 While it is not yet entirely clear at this point, abuse-related alterations in peripheral and CNS pain perception might be a factor.

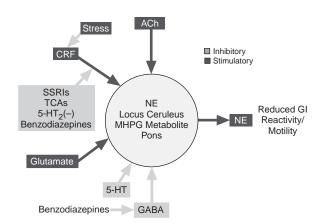
IMPLICATIONS FOR TREATMENT OF IBS WITH PSYCHOTROPIC MEDICATIONS

The literature regarding psychopharmacologic treatment of IBS is limited, and many methodological issues preclude direct comparison of the available studies. The majority of the published literature shows that treatment with psychotropic agents benefits IBS sufferers with or without psychiatric disorders (Table 3). 34,35,42,78,105-107 If present, concomitant psychiatric disorders do not adversely affect treatment outcome of IBS with psychotropics, and usually both IBS and psychiatric symptoms improve. 104

In our experience, both the older tricyclic antidepressants and the newer agents such as the selective serotonin reuptake inhibitors (SSRIs) appear to have therapeutic effects in IBS. 78,106 The accruing evidence suggests that important brain-gut interactions in IBS and perhaps other functional GI disorders may be mediated by chronic CRF overactivity. In the brain-gut model discussed earlier, there are several potential sites of action at which psychotropic agents might produce beneficial effects in patients with IBS (Figure 3). Antidepressants and benzodiazepines, which have been shown to relieve IBS symptoms, effectively antagonize CRF effects via different mechanisms. Newer therapeutic agents such as the CRF-receptor antagonists, which could directly antagonize CRF effects in the CNS and ENS, might theoretically prove to be useful in both psychiatric disorders and IBS. For the many individuals with both psychiatric disorders and IBS, the newer agents could prove to be an important therapeutic tool. The use of the antidepressants (SSRIs and others) has shown promise, but has not been adequately investigated. Although many clinicians treat IBS with psychotropic medications, and the brain-gut model presents a rationale for why they might be effective, treatment trials that in-

Study	Study Population	Patient Characteristics	Study Design	Drug	Results
Steinhart et al ¹⁰⁸	Psychiatric site (N = 14)	Spastic colon syndrome	Double-blind, crossover	Amitriptyline (50 mg/d) and placebo	Improvement in IBS symptoms at low doses
Greenbaum et al ¹⁰⁹	Gastroenterology site (N = 28)	Diarrhea predominant in 19 patients, constipation in 9 patients	Double-blind, crossover	Desipramine, atropine, and placebo	Desipramine improved pain, GI distress, and ADL in the diarrhea-predominant subgroup
Rajagopalan et al ¹¹⁰	Gastroenterology site (N = 40)	No comorbid medical or psychiatric condition	Double-blind, placebo- controlled	Amitriptyline (75 mg/d)	Significant global improvements in well-being and abdominal pain
Heefner et al	Medical site (N = 31)	21 patients with depression (Zung Self-Rating Depression Scale ratings)	Double-blind, placebo- controlled	Desipramine (150 mg/d)	Moderate improvements in pain, activities of daily living, and depression compared with placebo
Myren et al ¹¹²	Medical site (N = 428)	No details supplied	Double-blind, placebo- controlled	Trimipramine (30–50 mg/d)	50% symptom reduction compared with placebo
Lancaster- Smith et al ¹¹³	Medical site (N = 38)	GHQ indicated "probable psychiatric condition" in 22 patients	Double-blind, placebo- controlled	Fluphenazine (1.5 mg/d) and nortriptyline (30 mg/d)	Significant effects on diarrhea and abdominal pain, but "probable psychiatric conditions" adversely affected short-term outcome
Tanum and Malt ¹¹⁴	Psychiatric site (N = 47)	Functional GI disorders, 28 patients with IBS	Double-blind, placebo- controlled	Mianserin (120 mg/d)	Improvement in abdominal pain, GI symptoms, and functional disability
Noyes et al ³⁶	Psychiatric site (N = 30)	Panic disorder patients, 5 diagnosed with IBS	Double-blind, placebo- controlled	Diazepam (10–40 mg/d) or alprazolam (1–4 mg/d)	Improvement in IBS and anxiety symptoms in all patients
Tollefson et al ³⁵	Psychiatric site $(N = 32)$	Comorbid GAD	•Single-blind	Alprazolam (up to 4 mg/d)	Improvement in both GAD and IBS symptoms
Clouse et al ¹¹⁵	Gastroenterology site $(N = 138)$	No other GI problem diagnosed	Review of up to 5 sequential trials	Low-dose antidepressants, mostly tricyclic antidepressants	Bowel symptoms improvement in 89% of patients, and complete remission in 61% of patients
Lydiard et al ⁷⁸	Psychiatric site $(N = 5)$	Comorbid panic disorder	Case histories	Alprazolam or antidepressants	Simultaneous improvement in panic and GI symptoms

Figure 3. Potential Sites of Action for Psychotropic Agents in Irritable Bowel Syndrome Patients With or Without Psychiatric Disorders^a



^aAbbreviations: 5-HT = serotonin, ACh = acetylcholine, CRF = corticotropin-releasing factor, GABA = γ -aminobutyric acid, GI = gastrointestinal, MHPG = 3-methoxy-4-hydroxyphenylglycol, NE = norepinephrine, SSRI = selective serotonin reuptake inhibitor, TCA = tricyclic antidepressant.

clude IBS patients with and without psychiatric disorders are now indicated to test the hypotheses we presented here.

CONCLUSIONS

IBS is a common and potentially debilitating illness in which significant brain-gut interaction is evident. Both physiologic and psychosocial variables appear to play important roles in the development and maintenance of IBS. The association of anxiety, depression, and stress with IBS may be due to a combination of neurobiological factors, including abnormalities of CRF regulation, which may be inherited, induced, or both. The available data suggest that there are common neurobiological factors involving braingut interactions, anxiety, and depression.86 The model is consistent with the theory that aversive GI symptoms (cramping, pain, and others) can cause CNS arousal via vagal afferent feedback to the LC and other key nuclei in the CNS. Thus, pathologic levels of CNS arousal or aversive GI symptoms, or both, could activate the hypothesized positive-feedback cycle. The rationale for the use of psychopharmacologic medications as a treatment for IBS that may affect both ENS and CNS functioning is presented.

Drug names: alprazolam (Xanax and others), amitriptyline (Elavil and others), atropine (Donnatal and others), desipramine (Norpramin and others), diazepam (Valium and others), nortriptyline (Pamelor and others), trimipramine (Surmontil).

REFERENCES

- Connell AM, Hilton C, Irvine G, et al. Variation of bowel habit in two population samples. BMJ 1965;5470:1095–1099
- Drossman DA, Lowman BC. Irritable bowel syndrome: epidemiology, diagnosis and treatment. Clin Gastroenterol 1985;14:559–573
- Thompson WG, Heaton KW. Functional bowel disorders in apparently healthy people. Gastroenterology 1980;79:283–288
- Drossman DA, Thompson WG, Talley NJ, et al. Identification of subgroups of functional gastrointestinal disorders. Gastroenterol Int 1990;3:159–172
- Drossman DA. The functional gastrointestinal disorders and the Rome II process. Gut 1999;45(suppl 2):111-115
- Fielding JF. The irritable bowel syndrome, pt 1: clinical spectrum. Clin Gastroenterol 1977;6:607–622
- Hislop IG. Psychological significance of the irritable colon syndrome. Gut 1971:12:452–457
- Sandler RS, Drossman DA, Nathan HP, et al. Symptom complaints and health care seeking behavior in subjects with bowel dysfunction. Gastroenterology 1984;87:314

 –318
- Whitehead WE, Bosmajian L, Zonderman AB, et al. Symptoms of psychologic distress associated with irritable bowel syndrome: comparison of community and medical clinic samples. Gastroenterology 1988;95: 709-714
- Drossman DA, Li Z, Andruzzi E, et al. US householder survey of functional gastrointestinal disorders: prevalence, sociodemography, and health impact. Dig Dis Sci 1993;38:1569–1580
- Whitehead WE, Schuster MM, eds. Gastrointestinal Disorders: Behavioral and Physiological Basis for Treatment. New York, NY: Academic Press; 1985
- 12. Norton N. Functional Bowel Disorders Survey. Participate 1997;6:1-3
- Drossman DA, Sandler RS, McKee DC, et al. Bowel patterns among subjects not seeking health care: use of a questionnaire to identify a population with bowel dysfunction. Gastroenterology 1982;83:529–534
- Drossman DA. Irritable bowel syndrome: a multifunctional disorder. Hosp Pract (Off Ed) 1988;23:119-124,126,131-133
- Sandler RS, Drossman DA. Bowel habits in young adults not seeking health care. Dig Dis Sci 1987;32:841–845
- Drossman DA, McKee DC, Sandler RS, et al. Psychosocial factors in the irritable bowel syndrome: a multivariate study of patients and nonpatients with irritable bowel syndrome. Gastroenterology 1988;95:701–708
- Esler MD, Goulston KJ. Levels of anxiety in colonic disorders. N Engl J Med 1973;288:16–20
- Clouse RE, Alpers DH. The relationship of psychiatric disorder to gastrointestinal illness. Annu Rev Med 1986;37:283–295
- Blanchard EB, Scharff L, Schwarz SP, et al. The role of anxiety and depression in the irritable bowel syndrome. Behav Res Ther 1990;28:401–405
- Fava GA, Pavan L. Large bowel disorders, 2: psychopathology and alexithymia. Psychother Psychosom 1976;27:100–105
- Creed F. The relationship between psychosocial parameters and outcome in the irritable bowel syndrome. Am J Med 1999;107(suppl 5A):74–80
- Ford MJ, Miller PM, Eastwood J, et al. Life events, psychiatric illness and the irritable bowel syndrome. Gut 1987;28:160–165
- Latimer PR. Irritable bowel syndrome: a behavioral model. Behav Res Ther 1981;19:475–483
- Liss JL, Alpers D, Woodruff RJ. The irritable colon syndrome and psychiatric illness. Dis Nerv Syst 1973;34:151–157
- Lydiard RB, Fossey MD, Marsh W, et al. Prevalence of psychiatric disorders in patients with irritable bowel syndrome. Psychosomatics 1993;34: 229–234
- Walker EA, Roy-Byrne PP, Katon WJ, et al. Psychiatric illness and irritable bowel syndrome: a comparison with inflammatory bowel disease. Am J Psychiatry 1990;147:1656–1661
- 27. Wender PH, Kalm M. Prevalence of attention deficit disorder, residual

- type, and other psychiatric disorders in patients with irritable colon syndrome. Am J Psychiatry 1983;140:1570–1582
- Toner BB, Garfinkel PE, Jeejeebhoy KN. Psychological factors in irritable bowel syndrome. Can J Psychiatry 1990;35:158–161
- Young SJ, Alpers DH, Norland CC, et al. Psychiatric illness and the irritable bowel syndrome: practical implications for the primary physician. Gastroenterology 1976;70:162–166
- Whitehead WE. Psychosocial aspects of functional gastrointestinal disorders. Gastroenterol Clin North Am 1996;25:21–34
- Walker EA, Gelfand AN, Gelfand MD, et al. Psychiatric diagnoses, sexual and physical victimization, and disability in patients with irritable bowel syndrome or inflammatory bowel disease. Psychol Med 1995;25: 1259–1267
- Irwin C, Falsetti SA, Lydiard RB, et al. Comorbidity of posttraumatic stress disorder and irritable bowel syndrome. J Clin Psychiatry 1996;57:576–578
- 33. Blewett A, Allison M, Calcraft B, et al. Psychiatric disorder and outcome in irritable bowel syndrome. Psychosomatics 1996;37:155–160
- Lydiard RB. Anxiety and the irritable bowel syndrome: psychiatric, medical, or both? J Clin Psychiatry 1997;58(suppl 3):51–58; discussion 59–61
- Tollefson GD, Luxenberg M, Valentine R, et al. An open label trial of alprazolam in comorbid irritable bowel syndrome and generalized anxiety disorder. J Clin Psychiatry 1991;52:502–508
- Noyes RJ, Cook B, Garvey M, et al. Reduction of gastrointestinal symptoms following treatment for panic disorder. Psychosomatics 1990;31: 75–79
- Kaplan DS, Masand PS, Gupta S. The relationship of irritable bowel syndrome (IBS) and panic disorder. Ann Clin Psychiatry 1996;8:81–88
- Maunder RG. Panic disorder associated with gastrointestinal disease: review and hypotheses. J Psychosom Res 1998;44:91–105
- Lydiard RB, Fossey MD, Ballenger JC. Irritable bowel syndrome in patients with panic disorder [letter; comment]. Am J Psychiatry 1991;148: 1614
- Lydiard RB, Greenwald S, Weissman MM, et al. Panic disorder and gastrointestinal symptoms: findings from the NIMH Epidemiologic Catchment Area project. Am J Psychiatry 1994;151:64–70
- 41. Walker EA, Katon WJ, Jemelka RP, et al. Comorbidity of gastrointestinal complaints, depression, and anxiety in the Epidemiologic Catchment Area (ECA) study. Am J Med 1992;92:26S–30S
- 42. Lydiard RB, Falsetti SF. Experience with anxiety and depression treatment studies: implications for designing IBS clinical trials. Am J Med 1999; 107:65S+73S
- Drossman DA, Leserman J, Nachman G, et al. Sexual and physical abuse in women with functional or organic gastrointestinal disorders. Ann Intern Med 1990;113:828–833
- Walker EA, Katon WJ, Roy BP, et al. Histories of sexual victimization in patients with irritable bowel syndrome or inflammatory bowel disease. Am J Psychiatry 1993;150:1502–1506
- Felliti V. Long term medical consequences of incest, rape and molestation. South Med J 1991;84:328–331
- Talley NJ, Hegelson S, Zinsmeister AR. Are sexual and physical abuse linked to functional gastrointestinal disorders? Gastroenterology 1992;102: A523
- Lechner M, Vogel M, Garcia-Shelton L, et al. Self-reported medical problems of adult female survivors of childhood sexual abuse. J Fam Pract 1993;36:633–638
- Talley NJ, Boyce PM, Jones M. Is the association between irritable bowel syndrome and abuse explained by neuroticism? a population-based study. Gut 1998;42:47–53
- Stam R, Akkermans LMA, Wiegant VM. Trauma and the gut: interactions between stressful experience and intestinal function. Gut 1997;40:704

 –709
- Arnold R, Rogers D, Cook D. Medical problems of adults who were sexually abused as children. BMJ 1990;300:705–708
- Bachman G, Moeller T, Bennett J. Childhood sexual abuse and the consequence in adult women. Obstet Gynecol 1988;71:631–642
- Haber J, Roos C. Effects of chronic spouse abuse and/or sexual abuse in the development and maintenance of chronic pain in women. Adv Pain Res Ther 1985;9:889–895
- Rimza M, Berg R, Locke C. Sexual abuse: somatic and emotional reactions. Child Abuse Negl 1988;12:201–208
- Sedney M, Brooks B. Factors associated with a history of childhood sexual experience in a nonclinical female population. J Am Acad Child Adolesc Psychiatry 1984;9:889–895
- 55. Leserman J, Li Z, Drossman DA, et al. Selected symptoms associated with

- sexual and physical abuse history among female patients with gastrointestinal disorders: the impact on subsequent health care visits. Psychol Med 1998:28:417-425
- Drossman DA. Irritable bowel syndrome and sexual/physical abuse history [comment]. Eur J Gastroenterol Hepatol 1997;9:327–330
- Walker EA, Unutzer J, Rutter C, et al. Costs of health care use by women HMO members with a history of childhood abuse and neglect. Arch Gen Psychiatry 1999;56:609–613
- Gershon MD. The enteric nervous system. Annu Rev Neurosci 1981;4: 227–272
- Gershon MD. The enteric nervous system: a second brain. Hosp Pract (Off Ed) 1999;34:31–32, 35–38, 41–42
- Gershon MD. Genes and lineages in the formation of the enteric nervous system. Curr Opin Neurobiol 1997;7:101–109
- Grijalva CV, Novin D. The role of the hypothalamus and dorsal vagal complex in gastrointestinal function and pathophysiology. Ann N Y Acad Sci 1990;597:207–222
- Coplan J, Lydiard RB. Brain circuits in panic disorder. Biol Psychiatry 1998;44:1264–1276
- Lang PJ, Bradley MM, Cuthbert BN. Emotion, motivation, and anxiety: brain mechanisms and psychophysiology. Biol Psychiatry 1998;44: 1248–1263
- 64. LeDoux J. Fear and the brain: Where have we been, and where are we going? Biol Psychiatry 1998;44:1229–1238
- Davis M. Are different parts of the extended amygdala involved in fear versus anxiety? Biol Psychiatry 1998;44:1239–1247
- Valentino RJ, Foote SL, Page ME. The locus coeruleus as a site for integrating corticotropin-releasing factor and noradrenergic mediation of stress responses. Ann N Y Acad Sci 1993;697:173–188
- Van Bockstaele EJ, Aston-Jones G. Integration in the ventral medulla and co-ordination of sympathetic, pain and arousal functions. Clin Exp Hypertens 1995;17:153–165
- Bremner JD, Krystal JH, Southwick SM, et al. Functional neuroanatomical correlates of the effects of stress on memory. J Trauma Stress 1995;8: 527–553
- Charney DS, Heninger GR. Noradrenergic function and the mechanism of action of antianxiety treatment, 1: the effect of long-term alprazolam treatment. Arch Gen Psychiatry 1985;42:458–467
- Jia HG, Rao ZR, Shi JW. An indirect projection from the nucleus of the solitary tract to the central nucleus of the amygdala via the parabrachial nucleus in the rat: a light and electron microscopic study. Brain Res 1994;663:181–190
- Monnikes H, Schmidt BG, Raybould HE, et al. CRF in the paraventricular nucleus mediates gastric and colonic motor response to restraint stress. Am J Physiol 1992;262:G137–G143
- Monnikes H, Schmidt BG, Tebbe J, et al. Microinfusion of corticotropin releasing factor into the locus coeruleus/subcoeruleus nuclei stimulates colonic motor function in rats. Brain Res 1994;664:101–108
- Pavcovich LA, Yang M, Miselis RR, et al. Novel role for the pontine micturition center, Barrington's nucleus: evidence for co-ordination of colonic and forebrain activity. Brain Res 1998;784:355–361
- Valentino RJ, Curtis AL, Page ME, et al. Activation of the locus ceruleus brain noradrenergic system during stress: circuitry, consequences, and regulation. Adv Pharmacol 1998;42:781–784
- Elam M, Swensson T, Thoren P. Locus ceruleus in sympathetic nerves: activation by visceral afferents. Brain Res 1986;375:117–125
- Valentino R. Altered brainstem-forebrain activation. In: Mayer EA, ed. Evolving Pathophysiological Models of Functional GI Disorders: Implications for New Drug Development. New York, NY: Health Education Alliance; 2000:63–66
- Lechner SM, Curtis AL, Brons R, et al. Locus coeruleus activation by colon distention: role of corticotropin-releasing factor and excitatory amino acids. Brain Res 1997;756:114–124
- Lydiard RB, Laraia MT, Howell EF, et al. Can panic disorder present as irritable bowel syndrome? J Clin Psychiatry 1986:47:470–473
- Uhde TW, Boulenger JP, Post RM, et al. Fear and anxiety: relationship to noradrenergic function. Psychopathology 1984;3:8–23
- Toner BB, Segal ZV, Emmott S, et al. Cognitive-behavioral group therapy for patients with irritable bowel syndrome. Int J Psychother 1998;48:215–243
- Barlow DH. Anxiety and its disorders: the nature and treatment of anxiety and panic. New York, NY: Guilford Press; 1985
- 82. Monnikes H, Schmidt BG, Tache Y. Psychological stress-induced

- accelerated colonic transit in rats involves hypothalamic corticotropinreleasing factor. Gastroenterology 1993;104:716–723
- Bueno L, Gue M, Delrio C. CNS vasopressin mediates emotional stress and CRH-induced colonic motor alterations in rats. Am J Physiol 1992; 262:G427–G431
- Tache Y, Martinez V, Million M, et al. Corticotropin-releasing factor and the brain-gut motor response to stress. Can J Gastroenterol 1999; 13(suppl A):18–25
- Owens MJ, Vargas MA, Nemeroff CB. The effects of alprazolam on corticotropin-releasing factor neurons in the rat brain: implications for a role for CRF in the pathogenesis of anxiety disorders. J Psychiatr Res 1993; 27:209–220
- 86. Nemeroff CB. The neurobiology of depression. Sci Am 1998;278:42–49
- Southwick SM, Bremner D, Krystal JH, et al. Psychobiologic research in post-traumatic stress disorder. Psychiatr Clin North Am 1994;17: 251–264
- King TS, Hunter JO. Anxiety and irritable bowel syndrome [letter; comment]. Lancet 1996;347:617
- Brown TA, Chorpita BF, Barlow DH. Structural relationships among dimensions of the DSM-IV anxiety and mood disorders and dimensions of negative affect, positive affect, and autonomic arousal. J Abnorm Psychol 1998:107:179–192
- Drossman DA. Presidential address: gastrointestinal illness and the biopsychosocial model. Psychosom Med 1998;69:258–267
- Weiss EL, Longhurst JG, Mazure CM. Childhood sexual abuse as a risk factor for depression in women: psychosocial and neurobiological correlates. Am J Psychiatry 1999;156:816–828
- Lariviere WR, Melzack R. The role of corticotropin-releasing factor in pain and analgesia. Pain 2000;84:1–12
- Curtis AL, Pavcovich LA, Grigoriadis DE, et al. Previous stress alters corticotropin-releasing factor neurotransmission in the locus coeruleus. Neuroscience 1995;65:541–550
- Cervero FWJ. Visceral nociceptors: a new world order? Trends Neurosci 1992;15:374–378
- Munakata J, Naliboff B, Harraf F, et al. Repetitive sigmoid stimulation induces rectal hyperalgesia in patients with irritable bowel syndrome. Gastroenterology 1997;112:55–63. Correction 1997;113:1054
- Gwee KA, Graham JC, McKendrick MW, et al. Psychometric scores and persistence of irritable bowel after infectious diarrhoea [see comments]. Lancet 1996;347:150–153
- Bradley LA, Richter JE, Scarinci IC, et al. Psychosocial and psychophysical assessments of patients with unexplained chest pain. Am J Med 4992;92(suppl 5A):65–73
- Mayer EA, Fass R, Fullerton S. Intestinal and extraintestinal symptoms in functional gastrointestinal disorders. Eur J Surg Suppl 1998;583:29–31
- Mayer EA, Basic and clinical aspects of visceral hyperalgesia. Gastroenterology 1994;107:271–293
- Whitehead WE, Palsson OS. Is rectal pain sensitivity a biological marker for irritable bowel syndrome; psychological influences on pain perception. Gastroenterology 1998;115:1263–1271
- 101. Whitehead WE, Crowell MD, Davidoff AL, et al. Pain from rectal distension in women with irritable bowel syndrome: relationship to sexual abuse. Dig Dis Sci 1997;42:796–804
- Walker EA, Gelfand AN, Gelfand MD, et al. Chronic pelvic pain and gynaecological symptoms in women with irritable bowel syndrome. J Psychosom Obstet Gynaecol 1996;17:39

 –46
- Prior A, Whorwell PJ. Gynaecological consultation in patients with the irritable bowel syndrome. Gut 1989;30:996–998
- Lydiard RB. Psychopharmacological interventions for functional gastrointestinal disorders. In: Olden K, ed. Handbook of Functional Gastrointestinal Disorders. New York, NY: Marcel Dekker; 1996;337–360
- Camilleri M. Review article: clinical evidence to support current therapies of irritable bowel syndrome. Aliment Pharmacol Ther 1999; 13(suppl 2):48–53
- Emmanuel NP, Lydiard RB, Crawford M. Treatment of irritable bowel syndrome with fluvoxamine. Am J Psychiatry 1997;154:711–712
- Efremova I, Asnis G. Antidepressants in depressed patients with irritable bowel syndrome. Am J Psychiatry 1998;155:1627–1628
- Steinhart MJ, Wong PY, Zarr ML. Therapeutic usefulness of amitriptyline in spastic colon syndrome. Int J Psychiatry 1981;11:45–57
- Greenbaum DS, Mayle JE, Vanegeren LE, et al. Effects of desipramine in irritable bowel syndrome compared with atropine and placebo. Dig Dis Sci 1987;32:257–266

- Rajagopalan M, Kurian G, John J. Symptom relief with amitriptyline in irritable bowel syndrome. Gastroenterol Hepatol 1998;13:738–741
- Heefner JD, Wilder RM, Wilson ID. Irritable colon and depression. Psychosomatics 1978;19:540–547
- Myren J, Lovland B, Larssen SE, et al. A double-blind study of the effect of trimipramine in patients with the irritable bowel syndrome. Scand J Gastroenterol 1984;19:835–843
- 113. Lancaster-Smith MJ, Prout BJ, Pinto T, et al. Influence of drug treatment
- on the irritable bowel syndrome and its interaction with psychoneurotic morbidity. Acta Psychiatr Scand 1982;86:33-41
- Tanum L, Malt UF. A new pharmacologic treatment of functional gastrointestinal disorder: a double-blind placebo-controlled study with mianserin. Scand J Gastroenterol 1996;31:318–325
- Clouse RE, Lustman PJ, Geisman RA, et al. Antidepressant therapy in 138 patients with irritable bowel syndrome: a five-year clinical experience. Aliment Pharmacol Ther 1994;8:409–416

Copyright 3001 Physicians Postoraduate Press, Inc.